

WESTERN	at Northern Illinois	at Army		at Michigan State	BOWLING	CENTRAL	at Miami	BALL	TOLEDO	at Ohio	at Kent State	EASTERN
TOLEDO	at Arizona		at Wichita State	BALL STATE	at Eastern Michigan	MIAMI	at Northern Illinois	ОНЮ	at Western Michigan	CENTRAL	at Bowling Green	KENT
ОНЮ	3 - L	at Marshall	at Duke	CENTRAL	at Miami	BALL STATE	EASTERN	at Toledo	at Kent State	WESTERN	at Northern Illinois	BOWLING
NORTHERN	WESTERN	at Wisconsin	at Iowa	at North- western	at Ball State		TOLEDO	at Miami	BOWLING	at Eastern Michigan	OHIO	at Central Michigan
MIAMI	- A D	at Ball State	at Bowling Green	at Oklahoma State	ОНЮ	at Toledo	WESTERN	NORTHERN ILLINOIS	at Central Michigan	KENT	at Eastern Michigan	CINCINNATI
KENT		at Akron	at Syracuse	EASTERN MICHIGAN	at Central Michigan	TEXAS. EL PASO	BALL	at Bowling Green	ОНЮ	at Miami	WESTERN	at Toledo
EASTERN	YOUNGS. TOWN STATE	a a	at Akron	at Kent State	TOLEDO	BOWLING	at Ohio	at Central Michigan	at Ball State	NORTHERN ILLINOIS	MIAMI	at Western Michigan
CENTRAL		PACIFIC	CENTRAL FLORIDA	at Ohio	KENT STATE	at Western Michigan	at Bowling Green	EASTERN MICHIGAN	MIAMI	at Toledo	at Ball State	NORTHERN
BOWLING	at Ball State	at Kentucky	MIAMI	AKRON	at Western Michigan	at Eastern Michigan	CENTRAL	KENT	at Northern Illinois		TOLEDO	at Ohio
BALL	BOWLING	MIAMI	at Purdue	at Toledo	NORTHERN ILLINOIS	at Ohio	at Kent State	at Western Michigan	EASTERN	Indiana* State	CENTRAL	
	Sept. 7	Sept. 14	Sept. 21	Sept. 28	Oct. 5	Oct. 12	Oct. 19	Oct. 26	Nov. 2	Nov. 9	Nov. 16	Nov. 23

Mid-American Conference Football



Brian McClure
3-Time All-MAC Quarterback



John Offerdahl All-America Linebacker



A Cal Bowl Buddy and Friends



Hoosier Dome, Indianapolis, Indiana





the spirit to excel

with quality products and services

Best in the Long Run



1985 Mid-American Conference Football Directory

MID-AMERICAN CONFERENCE—Four SeaGate, Suite 501,	Area Code	Office Phone	Home Phone
Toledo, OH 43604			
Jim Lessig, Commissioner	419	249-7177	352-2306
Allan Chamberlin, Information Director	419	249-7177	352-3446
BALL STATE UNIVERSITY—Muncie, IN 47306			
Don Purvis, Athletic Director	317	285-8225	288-6787
Paul Schudel, Football Coach	317	285-8251	200 1070
Earl Yestingsmeier, Sports Information Director	317	285-8242	282-4678
BOWLING GREEN STATE UNIVERSITY—Bowling Green, OH 43403			
Jack Gregory, Athletic Director	419	372-2401	352-8537
Denny Stolz, Football Coach	419	372-2401	352-5776
Steve Shutt, Sports Information Director	419	372-2401	352-9380
CENTRAL MICHIGAN UNIVERSITY—Mt. Pleasant, MI 48859			
Dave Keilitz, Athletic Director	517	774-3047	772-1139
Herb Deromedi, Football Coach	517	774-3041	773-5110
Fred Stabley, Sports Information Director	517	774-3277	773-2591
EASTERN MICHIGAN UNIVERSITY—Ypsilanti, MI 48197			
Paul Shoults, Athletic Director	313	487-1050	485-1135
Jim Harkema, Football Coach	313	487-2160	449-2127
Jim Streeter, Sports Information Director	313	487-4400	485-3221
KENT STATE UNIVERSITY—Kent, OH 44242			
Paul Amodio, Athletic Director	216	672-3120	678-2675
Dick Scesniak, Football Coach	216	672-3350	688-0541
Terry Barnard, Sports Information Director	216	672-2110	626-2268
MIAMI UNIVERSITY—Oxford, OH 45056			
Dick Shrider, Athletic Director	513	529-3510	523-6666
Tim Rose, Football Coach	513	529-3319	523-1303
Dave Young, Sports Information Director	513	529-4327	523-8709
NORTHERN ILLINOIS UNIVERSITY—DeKalb, IL 60115			
Bob Brigham, Spec. Asst. to Pres./Athletics	815	753-1295	756-6954
Jerry Pettibone, Football Coach	815	753-1825	895-6161
Mike Korcek, Sports Information	815	753-1706	758-1238
OHIO UNIVERSITY—Athens, OH 45701			
Harold McElhaney, Athletic Director	614	594-5031	594-2678
Cleve Bryant, Football Coach	614	594-5031	00,20,0
Glenn Coble, Sports Media Director	614	594-5031	592-1476
UNIVERSITY OF TOLEDO—Toledo, OH 43606			
Vern Smith, Athletic Director	419	537-4184	531-3118
Dan Simrell, Football Coach	419	537-4186	475-5879
Max Gerber, Sports Information Director	419	537-2082	885-4043
WESTERN MICHICAN UNIVERSITY Kalamaraa MI 40000			
WESTERN MICHIGAN UNIVERSITY—Kalamazoo, MI 49008 Leland Byrd, Athletic Director	616	383-1930	323-8533
Leiand Byld, Attriette Director			
Jack Harbaugh, Football Coach	616	383-1930	381-1531

ABOUT THE COVER: Bowling Green quarterback Brian McClure is nearly 500 yards ahead of Doug Flutie's NCAA career passing record pace...Western Michigan's John Offerdahl was a third team All-America selection last year, and is on target to break the MAC career tackle record...One of the highlights of the California Bowl is the pairing of seniors from the competing teams with "buddies" from the Valley Children's Hospital in Fresno. Toledo's Joe Cron (67) and Brian Vehar (76) are pictured here with one of their buddies from California Bowl IV last December.

1

The Mid-American Conference

FOUR SEAGATE, SUITE 501 TOLEDO, OHIO 43604

(419) 249-7177

Commissioner: Jim Lessig Information Director: Allan Chamberlin Secretaries: Sharon Toth and Beth Henry

The Mid-American Athletic Conference dates back to 1946 when Dr. Earl Shoup, chairman of the athletic board at Western Reserve University, and Charles Mileham, director of athletics at the University of Cincinnati, started organizational procedures for the formation of an athletic conference. On February 24, 1946, the first organizational meeting was held in Columbus, Ohio, and five institutions became the charter members of the Mid-American Conference: Butler University, the University of Cincinnati, Ohio University, Wayne State University and Western Reserve University.

Of the charter members, only Ohio remains. In the 38-year history of the MAC, changes have led to the emergence of the MAC as one of the major athletic conferences in the country. The MAC currently consists of 10 state-supported universities in Ohio, Michigan, Illinois and Indiana. They are Ball State University, Bowling Green State University, Central Michigan University, Eastern Michigan University, Kent State University, Miami University, Northern Illinois University, Ohio University, the University of Toledo and Western Michigan University.

Cincinnati won the first MAC football championship in 1947. Miami won the first of its 12 titles the next season. With 10 outright titles and two shared championships, Miami has won more MAC titles than anyone else. Bowling Green is next with seven, followed by Toledo with six, Ohio with five, Cincinnati with four, Ball State and Central Michigan with two each, and Kent State, Northern Illinois and Western Michigan with one each.

Six different teams have won the MAC Championships in the last eight seasons. The only team to win back-to-back MAC titles since Miami in 1974-75 is Central Michigan in 1979 and 1980. Miami won the MAC title in 1977, Ball State in 1978, Toledo in 1981 and 1984, Bowling Green in 1982 and Northern Illinois in 1983.

The MAC is entering the fifth year of an agreement that annually sends its champion to the California Bowl in Fresno, California. The original five-year agreement was recently extended for two years, and negotiations are underway to lengthen the pact which matches the MAC Champion against the Pacific Coast Athletic Association (PCAA) Champion.

The MAC won two of the first three California Bowls, the one loss coming by a point on a touchdown with 11 seconds left. PCAA Champion Nevada-Las Vegas beat MAC Champion Toledo in California Bowl IV last December, but UNLV later forfeited the game due to the use of ineligible players. California Bowl V is scheduled for December 14, 1985.

Football is one of the 18 sports for which the MAC sponsors championships. The others are men's and women's cross country, women's volleyball, field hockey, men's and women's basketball, men's and women's swimming, wrestling, women's gymnastics, baseball, softball, men's and women's track, men's and women's tennis, and men's golf.

In 1984, the MAC headquarters moved from Columbus, Ohio, where they had been located for 20 years, to Toledo, the geographic center of the conference. The headquarters are located in the SeaGate area of revitalized downtown Toledo.

Commissioner Jim Lessig

Jim Lessig begins his fourth year as the league's chief executive officer. He was named commissioner in October, 1982, after serving as athletic director at the University of Kansas for a year and as athletic director at Bowling Green for four years.

Lessig, 50, is a native of Canton, Ohio, and a 1953 graduate of Canton Lincoln High School. He received his bachelor's degree in English with a minor in physical education from Bowling Green in 1957. He earned his master's degree in school administration and speech in 1967 at Bowling Green.

Lessig served his alma mater in several capacities in the '60s and '70s including assistant basketball coach, assistant athletic director, director of alumni affairs and executive director of alumni and development before being named athletic director in 1978. In 1969, he left Bowling Green to become assistant basketball coach to Bill Fitch at the University of Minnesota.

One year later, he was in on the ground floor of the NBA expansion franchise Cleveland Cavaliers as assistant coach, head scout and director of special promotions. He also served as analyst for Cavalier basketball games and Cleveland Indians baseball games.

He rejoined the Bowling Green staff in 1971 and continued his successful career at the university until he was named at Kansas in May of 1982. But with little chance to unpack, Lessig received the ultimate compliment as he was summoned back to lead the conference that he had been a part of for so many years.

Under Lessig's guidance, the conference has instituted promotional programs to increase the visibility and recognition of the MAC players and teams, and extended the contract of the California Bowl which matches the champions of the MAC and the Pacific Coast Athletic Association (PCAA) for two more years through 1987.

Lessig and his wife, Margarita, have two children, Tom, 26, and Andrea, 23.

Information Director Allan Chamberlin

Allan Chamberlin took over the duties as information director for the Mid-American Conference in September, 1983. His duties include media relations, compilation of statistics and records, feature stories, editing the MAC publications and other administrative duties.

Chamberlin, 34, is a native of Durham, New Hampshire, and is a 1973 graduate of the University of New Hampshire with a degree in non-fiction writing. As an undergraduate, Chamberlin served as a student assistant in the UNH sports information office for four years. After graduation he was hired as a full-time assistant in the SID office, a position he held for five years.

In 1979, Chamberlin was hired as the sports information director at Bowling Green State University. He remained there until taking over as the MAC Information Director. During his four years at Bowling Green, Chamberlin received several national citations for his publications including a "Best in the Nation" for his ice hockey brochure and a "Fourth in the Nation" for his California Bowl post-season football brochure.



Chamberlin is a member of the College Sports Information Directors of America, the United States Basketball Writers Association, and the Football Writers Association of America.

Chamberlin and his wife, Debbie, are the parents of three sons, Chris, 12, Jeff, 9, and Mark, 2.

Supervisor of Officials Jack McLain

Jack McLain is in his 10th year as the Mid-American Conference Supervisor of Football Officials. A graduate of Columbus South High School, McLain was a three-year letterman in baseball and basketball at Ohio State University. After graduating from OSU in 1942, McLain was an outfielder in the St. Louis Cardinals farm system for seven years.

McLain officiated college football for 35 years, 29 of them in the MAC, before retiring from active officiating in 1975. During his years as a MAC football official, he worked the Tangerine Bowl, the Sun Bowl, the Grantland Rice Bowl and the Amos Alonzo Stagg Bowl games. In addition, he was a MAC basketball official for 10 years.

He was also the supervisor of officials in the United Football League in 1961 and a head linesman in the National Football League in 1962 and 1963.

Since retiring from the Columbus Coated Fabrics Company in 1982 where he worked for 29 years, McLain has taken on the additional duties of supervisor of football and basketball officials for the Division III Ohio Athletic Conference.

Jack and his wife, Thelma, have two daughters and nine grandchildren.



Miscellaneous MAC Nuggets

MAC Teams To Play Seven Bowl Teams In 1985

Seven of the 22 teams that MAC schools will face in the non-conference portion of their 1985 schedules played in bowl games last season.

Western Michigan's two non-conference games are against the teams that played in the inaugural Cherry Bowl, Army and Michigan State. Northern Illinois will also face two bowl teams, Iowa (Freedom Bowl), and Wisconsin (Hall of Fame Bowl). Other 1984 bowl teams on MAC schedules are Oklahoma State (Gator Bowl) against Miami, Kentucky (Hall of Fame Bowl) against Bowling Green, and Purdue (Peach Bowl) against Ball State.

MAC Teams Face All But One Division I-A Conference

MAC teams will face non-conference opponents from seven of the eight other Division I-A conferences. The only conference that a MAC team will not face in 1985 is the Southwest Conference.

MAC teams play five different Big 10 teams (Iowa, Michigan State, Northwestern, Purdue and Wisconsin) this year, and one each from the PAC-10 (Arizona), SEC (Kentucky), ACC (Duke), WAC (Texas-El Paso), Big 8 (Oklahoma State) and PCAA (Pacific), plus four games against Division I-A independents (Army, Cincinnati, Syracuse and Wichita State). Twelve of these 15 games against Division I-A opponents are away. The three MAC home games are Pacific at Central Michigan, Cincinnati at Miami, and Texas-El Paso at Kent State.

A Breeding Ground For Coaches

Miami University is nationally-recognized as the Cradle of Coaches because of the number of outstanding coaches who played and/or coached at Miami. However, the Mid-American Conference as a whole has proven to be a fertile breeding ground for highly-successful coaches.

Six of the nation's 25 winningest active Division I-A head coaches have MAC roots. Bo Schembechler ranks fourth behind Oklahoma's Barry Switzer, Nebraska's Tom Osborne and Penn State's Joe Paterno with a winning percentage of .768 in his 22 years at Miami and Michigan. Herb Deromedi ranks seventh with his .760 winning percentage in seven years at Central Michigan. Dick Crum has a .713 winning percentage in 11 years at Miami and North Carolina to rank ninth. Don James ranks 16th with a winning percentage of .674 in 14 years at Kent State and Washington. Jim Young, a Bowling Green graduate, has a .640 winning percentage in 11 years at Purdue and Army to rank 20th. Don Nehlen ranks 22nd with a winning percentage of .629 at Bowling Green and West Virginia.

Seven of the 36 teams that played in the 1984 bowl games were coached by former Mid-American Conference players and/or head coaches. They are former Kent State Coach Don James of Washington (Orange Bowl), former Miami player and coach Bo Schembechler of Michigan

(Holiday Bowl), former Bowling Green player and coach Don Nehlen of West Virginia (Bluebonnet Bowl), Miami graduate Bill Arnsparger of LSU (Sugar Bowl), former Bowling Green player and coach Dave McClain of Wisconsin (Hall of Fame Bowl), Bowling Green graduate Jim Young of Army (Cherry Bowl) and Toledo Coach Dan Simrell (California Bowl).

MAC Has Three of Nation's Best Records In 1984

Twenty-one of the 105 Division I-A teams in the country had regular season records of 8-3 or better in 1984, and three of them were from the MAC: Toledo (8-2-1), Central Michigan (8-2-1) and Bowling Green (8-3-0).

The others were Brigham Young (12-0), Cal State-Fullerton (11-1), Washington (10-1), South Carolina (10-1), Florida State (9-1-1), Oklahoma (9-1-1), Nebraska (9-2), Oklahoma State (9-2), SMU (9-2), Ohio State (9-2), Boston College (9-2), LSU (8-2-1), Kentucky (8-3), USC (8-3), UCLA (8-3), Virginia Tech (8-3), Maryland (8-3) and TCU (8-3).

Winning With Defense

An outstanding defense carried the University of Toledo to its second MAC Championship in four years last fall. The Rockets held their nine MAC opponents to an average of just 9.1 points per game.

Over the last four seasons, Toledo has shutout MAC opponents five times and on 15 other occasions, held them to less than 10 points.

CMU Leads MAC At Halfway Mark Of The '80's

At the halfway mark of the decade of the 1980's, Central Michigan has the best record in the MAC. Coach Herb Deromedi's Chippewas have an aggregate record of 32-11-2 against MAC opponents for a winning percentage of .733 for the first five years of the decade. Bowling Green is second with a 30-13-1 record for a .693 winning percentage, closely followed by Toledo with a 30-14-1 mark for a .678 percentage. Miami (21-17-1), Western Michigan (23-20-2) and Northern Illinois (22-20-1) also have winning records against MAC opponents in this decade, while Ohio (22-22-1) is at the .500 mark.

Miami Joins 500 Victory Club

Miami University joined the exclusive 500-victory club last season. The Redskins are one of just 18 NCAA Division I-A schools with 500 football victories. Miami's .653 winning percentage ranks twelfth in the nation. In 96 years of football competition, the Redskins have a record of 502-258-36. Central Michigan ranks just ahead of Miami in winning percentage with an 84-year record of 426-217-29 record for a winning percentage of .655.

Prindle Sets Two NCAA Records

Western Michigan placekicker Mike Prindle set two NCAA Division I-A all-time records last year. Against Marshall on September 29, Prindle kicked seven field goals and scored a total of 24 kicking points, breaking the previous national records of six field goals and 23 points.

Adams Joins Exclusive 4,000 Yard Club

Though he fell just 28 yards short of breaking the MAC career rushing record of Western Michigan's Jerome Persell, Central Michigan running back Curtis Adams joined the exclusive 4,000 yard rushing club last season. Adams wound up with 4,162 rushing yards for his career. He ranks 16th on the NCAA career list and is one of just 19 players in Division I-A history to total more than 4,000 rushing yards.

White Gets 1,000-50 Double

Last fall, Bowling Green's Bernard White became the third player in NCAA Division I-A history to rush for 1,000 yards and catch 50 passes in the same season. White rushed for 1,036 yards and caught 56 passes for another 400 yards in 1984. The only other players to achieve the 1,000-50 double are Stanford's Darrin Nelson and San Jose State's Gerald Willhite.





Adams



14/1

Returning MAC Players Rank Nationally

Four MAC players rank among the national statistical leaders among players returning this season.

Miami's George Swarn is the number one ranked junior (and fourth overall) among rushers, having averaged 116.5 yards per game last season. He is also ranked fifth in all-purpose yards, having averaged 146.9 yards in rushing, receiving and returning kicks.

Three Bowling Green players are among the returning statistical leaders. Brian McClure is fifth in total offense at 259.3 yards per game, Bernard White is 14th in rushing (94.2 YPG), 10th in scoring (8.2 PPG), seventh in receiving (5.1 RPG), and eighth in all-purpose yards (130.5 YPG). Stan Hunter is ninth in receiving with 4.7 catches/game.

McClure Threatening Four NCAA Career Records

Bowling Green senior quarterback Brian McClure is threatening four NCAA Division I-A career passing records. He enters the season with 7,606 career passing yards, putting him nearly 500 yards ahead of the record pace established by Doug Flutie of Boston College. McClure has an excellent shot at surpassing the mark of 10,579 established by Flutie.

McClure also has the chance to break the NCAA career records for pass completions, passing percentage and 200-yard passing games. With 674 completions in his first three years, he is a sure-bet—barring injury—to break the record of 820 held by Ben Bennett of Duke. With a career percentage of 63.8, he is within striking distance of the career mark of 65.2 held by Brigham Young's Steve Young. And, again barring injury, he seems certain to break the 200 yard game record of 29 held by Stanford's John Elway. McClure has passed for more than 200 yards in 22 games, including 20 of his last 22.

Another Strong Attendance Year

The total estimated paid attendance for 53 home dates for the MAC teams in 1984 was 900,985—the second highest in league history. The three greatest years in the MAC in attendance have been the last three: 932,741 in 1982, 900,985 last year and 854,280 in 1983.

Central Michigan set a MAC home attendance record in 1984 with a total of 145,277. Toledo (21,368), Central Michigan (20,754) and Miami (20,725) all averaged better than 20,000 for their home games.

Toledo Leads Nation, Again, In Attendance

For the third season in a row, Toledo led the nation in percentage of capacity attendance. UT's average of 21,368 for its five home games in the 18,500 seat Glass Bowl marked the sixth consecutive year that UT has averaged better than 100 percent capacity.

After ranking fifth, sixth and third nationally in percentage of capacity from 1979-81, Toledo has led the nation in 1982 (135.1%), 1983 (119.9%) and 1984 (117.3%).

Drafting MAC Players

Three Mid-American Conference football players were drafted by National Football League teams last spring. The New England Patriots selected Central Michigan safety Jim Bowman on the second round and Western Michigan offensive lineman Tom Toth on the fourth round. They were the 52nd and 102nd players chosen in the draft. The San Diego Chargers chose Central Michigan running back Curtis Adams on the eighth round.

Variety Of Offerings On 1985 MAC Football Menu

The 1985 Mid-American Conference football menu has a wide variety of items that should please the palate of any college football connoisseur.

Among the items offered this fall for the MAC football fan are several explosive offensive players, tenacious defenders, and long-range kickers. The league also offers three new coaches, an assortment of offensive schemes, improvement from the second division teams, non-conference schedules that feature seven of the other eight Division I-A conferences, and—as always—balance.

Offense: Nine of the 10 MAC teams have a veteran quarterback returning, headed by Bowling Green's Brian McClure. The MAC Offensive Player of the Year as both a sophomore and junior, McClure has completed 64 percent of his passes for 7,606 yards, putting him almost 500 yards ahead of Doug Flutie's NCAA career record pace. Central Michigan's Ron Fillmore is another outstanding quarterback. A gifted passer and runner, he is trying to come back from major knee surgery.

Among the returning running backs are Miami's **George Swarn** who ranked sixth in the nation with 1,282 yards rushing last year; Northern Illinois' **Darryl Richardson** who ranked 11th in the nation in rushing in 1983 with 1,204 yards; Bowling Green's **Bernard White** who last fall became just the third player in the NCAA division I-A history to rush for more than 1,000 yards and catch more than 50 passes in one season; and Kent State's **Derrick Nix** who totaled 1,279 all-purpose yards in 1984.

First team All-MAC wide receivers John DeBoer of Central Michigan and Stan Hunter of Bowling Green also return. DeBoer earned third team All-America and first team Academic All-America honors in 1984 when he caught 49 passes for 831 yards and nine touchdowns. Hunter should shatter the MAC career receiving records this fall after totaling 115 receptions for 1,851 yards and 14 touchdowns the last two seasons.

Defense: Defending Champion Toledo returns eight starters from its defensive unit that ranked fourth nationally in scoring defense, fifth in total defense and ninth in rushing defense. The Rockets' defensive leaders are active linebacker Tim Inglis and first team All-MAC tackle Brent Williams.

Western Michigan senior linebacker **John Offerdahl** will break the MAC career tackle record early this fall. A third team All-America (AP) selection last year, Offerdahl has led the MAC in tackles each of the past two seasons and has career totals of 525 tackles, five interceptions, 18 deflections and 13 forced fumbles.

Northern Illinois' slip from the 1983 MAC title to also-ran status last year does not reflect the caliber of play from the Huskies' defense. In particular, tackle **Scott Kellar** and nose tackle **Doug Bartlett** are two of the best defensive linemen in the midwest.

Among the other top defenders in the MAC this year are Central Michigan's outside linebacking duo of Kevin Egnatuk and Steve Sklenar, free safeties Steve Fitzhugh of Miami and Tony Fields of Eastern Michigan, linebackers Troy Dawson of Bowling Green, Brad Saar of Ball State and Brian Mays of Ohio, and Kent State tackle Lee Bullington.

Kickers: Two of the MAC's top three placekickers from last season return this year. Eastern Michigan's Mario Ferretti made 11 of 15 field goal attempts in 1984 to earn second team All-MAC honors, and Gary Gussman kicked a Miami record 15 field goals as a freshman last fall.

New Coaches: With the addition of three new head coaches this fall, only two MAC coaches (Bowling Green's Denny Stolz and Central Michigan's Herb Deromedi) have more than three years tenure in their current jobs.

The three new head coaches are Ball State's Paul Schudel, an assistant to Bo Schembechler at Michigan for the last 10 years; Northern Illinois' Jerry Pettibone, a member of Jackie Sherrill's staff at Texas A&M; and former all-MAC quarterback Cleve Bryant, who returns to his alma mater. Ohio University.

I, Veer, Option, One-Back: Though the majority of the MAC teams run out of the I-formation, there is quite a bit of variation. Central Michigan uses more pure option than any other MAC team, Toledo favors the inside power game, Bowling Green and Western Michigan have shown one-back offenses in the past, and Northern Illinois has installed the veer this year.

Scheduling: As one of the nine Division I-A conferences in the country, the members of the MAC have made a commitment to scheduling quality non-conference opponents. MAC teams will face seven of the other eight—all except the Southwest—I-A conferences in 1985. Northern Illinois faces three Big 10 teams—Wisconsin, Iowa and Northwestern—on consecutive Saturdays in November. Other "name" teams on MAC schedules this year are Arizona (vs. Toledo), Michigan State and Army (vs. Western Michigan), Oklahoma State (vs. Miami), Kentucky (vs. Bowling Green), Purdue (vs. Ball State), Syracuse (vs. Kent State), and Duke (vs. Ohio).

California Bowl V: The Fifth Annual California Bowl will be played on December 14, 1985, in Fresno, California. The MAC Champion faces the winner of the Pacific Coast Athletic Association (PCAA) in the California Bowl. There will be one MAC-PCAA regular season match-up when Central Michigan hosts the University of Pacific on September 14.

Calling The MAC Race: Predicting the outcome of the MAC football race is never easy—the MAC News Media Association has an active string of 10 consecutive misses—and 1985 doesn't appear to be any easier. Making the task even more difficult than normal is the fact that the five teams that finished in the second division last year, Miami, Ball State, Eastern Michigan, Western Michigan and Kent State, all figure to be considerably improved this fall.

Balance: What it all points to is balance, a word that is prominent in the MAC dictionary. Six different teams have won the MAC Championship in the last eight years, and eight of the 10 teams have finished in the first division at least once in the last three seasons.

All factors point to another closely contested race for the MAC title with upsets every Saturday, and the champion-ship not determined until mid-November.

MAC Hopes To Continue California Bowl Pattern

If past history repeats, the Mid-American Conference Champion will defeat the champion of the Pacific Coast Athletic Association (PCAA) in California Bowl V on December 14, 1985. In odd-numbered years, the MAC Champion is the "visiting" team and in even-numbered years, the PCAA Champion is the "visiting" team. The visitors have won each of the first four California Bowls.

Dramatic finishes are the trademark of the California Bowl. The first three California Bowls were all decided in the final 40 seconds, Cal Bowl I on a field goal with 15 seconds left, Cal Bowl II on a touchdown pass with 11 seconds left and Cal Bowl III on a defensive stand in the final minute of play.

The finish to California Bowl IV last year was different. PCAA Champion Nevada-Las Vegas left Bulldog Stadium with a 30-13 win over MAC Champion Toledo, but UNLV was later required to forfeit the victory due to the use of several ineligible players who had a major role in the Rebels' on-the-field success. Due to the forfeit, the California Bowl scoreboard reads 2-to-1 in favor of the MAC entering California Bowl V.

The concept of the California Bowl was born in the mid-1970's and became a reality in 1981 with the completion of Fresno State's 30,000 seat Bulldog Stadium. Sponsored by the Greater San Joaquin Valley Sports Association, the California Bowl is one of two closed-end bowl agreements matching the champions of two conferences. The other is the Rose Bowl.

The game itself is a culmination of bowl week activities. One of the other highlights is the visit to Valley Children's Hospital by senior members of the two competing teams. The hospital is the designated charity of the California Bowl.

With a theme of the "Battle of Champions—Fight For Life," the California Bowl has produced more than \$60,000 for the Valley Children's Hospital. Last May, the California Bowl presented a check for \$22,000 to the hospital from the receipts of California Bowl IV. Perhaps, more importantly than the funds raised for the hospital is the love and fellowship that develops between the football players and the hospitalized youngsters as a result of the "Buddy Booster" program that matches up the athletes and the children.

Fresno is located in the center of California and has a population of more than 300,000. The location plays a part in many of the activities leading up to the bowl game. For



Tony Lee's 41-yard field goal with 15 seconds left won Cal Bowl I for Toledo.

visitors from the midwest, Fresno is within 100 miles of three national parks—Yosemite, Kings Canyon and Sequoia. Not much further away are the exciting city of San Francisco and the spectacular Pacific vistas at Big Sur, Carmel and the Monterrey Peninsula.

Each of the first three California Bowls has been decided in the game's final 60 seconds with the MAC Champion emerging as the winner in Cal Bowls I and III.

Heavily-favored PCAA Champion San Jose rallied to move ahead of MAC Champion Toledo, 25-24, with less than a minute remaining in California Bowl I, but the Rockets came right back and won the game, 27-25, on Tony Lee's 41-yard field goal with 15 seconds left.

California Bowl II went even further as Fresno State overcame a 28-7 deficit to score 22 fourth quarter points and rally for a 29-28 victory over Bowling Green. The winning touchdown came with 11 seconds left.

California Bowl III was not quite as dramatic as its predecessors, but it took a Northern Illinois defensive stand in the game's final minute to preserve the Huskies' 20-13 triumph over PCAA Champion Cal State-Fullerton.

Though the victory had to be forfeited, Nevada-Las Vegas was impressive in its California Bowl IV victory over Toledo. The Rebels piled up more than 400 yards in total offense against UT's outstanding defense as All-America quarterback Randall Cunningham passed for two touchdowns and ran for a third in UNLV's 30-13 "win."

Dramatic finishes are not the only excitement produced in the California Bowl. The passing artistry of San Jose's Steve Clarkson, Bowling Green's Brian McClure, Fresno's Jeff Tedford and UNLV's Cunningham has resulted in high-scoring games; MAC running backs Arnold Smiley of Toledo, Chip Otten of Bowling Green, Lou Wicks of Northern Illinois and Steve Morgan of Toledo have all rushed for better than 100 yards. Clutch kicking performances by Toledo's Lee, Fresno's Scott Darrow and Northern Illinois' Vince Scott provided the winning points in the first three California Bowls.

Who will appear in California Bowl V on December 14 is anybody's guess. Seven different teams have made appearances so far with only Toledo making a return trip. Six different MAC teams have won the league title in the last eight years, and five different teams have won the PCAA title in the 1980's.

Can Toledo make its third trip to the bowl? Will either Bowling Green or Northern Illinois earn the right to make a second appearance? Or will one of the seven other MAC teams experience the thrill of the MAC title and trip to California. Out west in the PCAA, San Jose, Fresno, Fullerton and UNLV will be seeking return trips to the California Bowl, while Pacific, Long Beach, New Mexico State and Utah State will be bidding for their first visits to the bowl.

Winning the MAC Championship is the number one goal of every team in the league, and the trip to the California Bowl that goes with it adds to the honor.

Who the MAC's representative will be remains to be seen, but recent history indicates that whoever goes to Fresno will represent the league well. Since 1969, MAC teams have won 10 of their 12 bowl appearances. Toledo won three straight Tangerine Bowls from 1969-71, Miami beat Florida, Georgia and South Carolina in consecutive Tangerine Bowls in the mid-70's, and the MAC holds a 2-1 edge over the PCAA in the California Bowl.

California Bowl I

December 19, 1981

Score by Quarters	1	2	3	4	Final
Toledo	7	7	7	6	27
San Jose State	0	3	8	14	25

UT-Rod Achter 45 Run (Tony Lee Kick), 1:39

SJS-Mike Berg 25 Field Goal, 13:03

UT—Arnold Smiley 7 Run (Lee Kick), 10:43

UT—Steve Schafer 12 Pass From Maurice Hall (Lee Kick), 11:40 SJS—Mervyn Fernandez 12 Pass From Steve Clarkson (Fernandez PAT Pass From Clarkson), 5:20

UT-Lee 27 Field Goal

SJS—Fernandez 22 Pass From Clarkson (Kick Blocked), 12:27 SJS—Fernandez 35 Pass From Clarkson (Ken Taylor PAT Pass From Gerald Willhite), 0:52

UT-Lee 41 Field Goal, 0:15

Attendance: 15,565

Team Statistics

	Toledo	San Jose
First Downs	21	29
Rushes/Yards Rushing	52-221	21-54
Pass Att-Comp-Int	22-11-1	63-43-5
Passing Yards	265	467
Total Net Yards	486	521
Punts-Average	3-39.3	2-47.0
Fumbles/Fumbles Lost	7/2	4/1
Penalties/Yards Penalized	3/25	10/85

Individual Leaders

Rushing: Smiley (UT) 29-144-1, Achter (UT) 2-47-1, Willhite (SJS) 12-41-0, Tucker (UT) 6-23-0, Kearse (SJS) 3-18-0

Passing: Clarkson (SJS) 62-43-5-467-3, Hall (UT) 21-11-1-265-1

Receiving: Willhite (SJS) 18-124-0, Kearse (SJS) 10-104-0, Fernandez. (SJS) 9-152-3, Achter (UT) 4-102-0, Schafer (UT) 3-59-1

California Bowl II

December 18, 1982

Score by Quarters	1	2	3	4	Final
Fresno State	0	0	7	22	29
Bowling Green	0	14	14	0	28

BG-Chip Otten 4 Run (Gehad Youssef Kick), 11:17

BG—John Meek 1 Pass From Brian McClure (Youssef Kick), 2:47 BG—Shawn Potts 5 Pass From McClure (Youssef Kick), 8:47 FSU—Stephone Paige 11 Pass From Jeff Tedford (Scott Darrow

Kick), 7:25
BG—Potts 6 Run With Recovered Fumble (Youssef Kick), 0:42

FSU—Paige 4 Run (Darrow Kick), 12:11
FSU—Paige 27 Pass From Tedford (Terry Carter PAT Pass From Tedford), 3:16

FSU-Vince Wesson 2 Pass From Tedford (Darrow Kick), 0:11

Attendance: 30,000

Team Statistics

First Downs	Bowling Green	Fresno State
Rushes/Yards Rushing	44-126	24-80
Pass Att-Comp-Int	32-22-1	50-31-4
Passing Yards	246	373
Total Net Yards	372	453
Punts-Average	7-39.9	2-39.5
Fumbles/Fumbles Lost	2/0	4/3
Penalties/Yards Penalized	8/68	4/35

Individual Leaders

Rushing: Otten (BG) 31-136-1, Thomas (FSU) 5-48-0, Carter (FSU) 6-41-0, Wagner (BG) 5-18-0

Passing: Tedford (FSU) 50-31-4-373-3, McClure (BG) 32-22-1-246-3

Receiving: Paige (FSU) 15-246-2, Otten (BG) 11-76-0, Meek (BG) 4-55-1, Griever (FSU) 4-43-0, Taylor (BG) 3-74-0

California Bowl III

December 17, 1983

Score by Quarters	1	2	3	4	Final
Northern Illinois	3	7	7	3	20
Cal State-Fullerton	3	7	0	3	13

NIU—Vince Scott 23 Field Goal, 9:18 CSF—Greg Steinke 26 Field Goal, 5:57

NIU-Darryl Richardson 3 Run (Scott Kick), 8:53

CSF-Corn Redick 25 Pass From Damon Allen (Steinke Kick), 6:11

NIU-Richardson 4 Run (Scott Kick), 3:13

NIU—Scott 42 Field Goal, 12:09 CSF—Steinke 40 Field Goal, 7:30

Attendance: 20,464

Team Statistics

Northern Illinois	CS-Fullerton
15	15
53-253	30-146
18-10-0	32-18-0
119	233
372	379
3-42.0	3-36.3
1/0	2/0
9/75	9/85
	15 53-253 18-10-0 119 372 3-42.0 1/0

Individual Leaders

Rushing: Wicks (NIU) 14-119-0, Richardson (NIU) 21-67-2, Calhoun (CSF) 5-55-0, Redick (CSF) 1-43-0, Tyrrell (NIU) 14-37-0

Passing: Allen (CSF) 32-18-0-233-1, Tyrrell (NIU) 18-10-0-119-0

Receiving: Pruitt (CSF) 6-133-0, Pitts (CSF) 6-60-0, Sims (NIU)

California Bowl IV

December 15, 1984

Score by Quarters	1	2	3	4	Final
Nevada-Las Vegas	7	6	17	0	30
Toledo	3	3	7	0	13

UNLV—Tony Gladney 19 Pass From Randall Cunningham (Joey DiGiovanna Kick), 3:31

UT-David Walker 22 Field Goal, 10:40

UNLV—Kirk Jones 7 Pass From Cunningham (Kick Failed), 5:20 UT—Walker 36 Field Goal, 14:57

UNLV-DiGiovanna 44 Field Goal, 6:05

UT—Billy Poure 38 Pass From A. J. Sager (Walker Kick), 9:31 UNLV—Ickey Woods 16 Run (DiGiovanna Kick), 10:46

UNLV—Ickey Woods 16 Run (DiGiovanna Kick), 10:46 UNLV—Cunningham 10 Run (DiGiovanna Kick), 13:50

Attendance: 21,741

Team Statistics

	Toledo	Nevada-Las Vegas
First Downs	20	18
Rushes/Yards Rushing	53-231	28-139
Pass Att-Comp-Int	31-12-0	28-18-1
Passing Yards	137	270
Total Net Yards	368	409
Punts-Average	5-34.6	3-27.7
Fumbles/Fumbles Lost	3/1	2/2
Penalties/Yards Penalized	6/40	8/77

Individual Leaders

Rushing: Morgan (UT) 31-154-0, Woods (UNLV) 9-53-1, Stephens (UT) 6-25-0, Jones (UNLV) 9-25-0

Passing: Cunningham (UNLV) 28-18-1-270-2, Sager (UT), 31-12-0-137-1

Receiving: Poure (UT) 5-78-1, Jones (UNLV) 4-33-1, McDade (UNLV) 3-77-0, Gladney (UNLV) 3-51-1, Morgan (UT) 3-13-0

NOTE: Nevada-Las Vegas forfeited its victory in California Bowl IV due to the use of ineligible players.

Driscoll Named To Cal Bowl Post



Dr. Glen Driscoll, the president of the University of Toledo from 1972 until retiring this past June, has taken over as the new Executive Director of the California Bowl. He replaces Russ Sloan who resigned from the Cal Bowl position to become head of the Fresno Area Chamber of Commerce last spring.

Dr. Driscoll's appointment at the California Bowl was effective August 1.

As President of Toledo, Dr. Driscoll served for four years as the Chairman of the MAC Council of Presidents and was one of the strongest supporters of the MAC's involvement in the California Bowl. He was also at the head of the struggle to retain Division I-A status for the MAC.

A native of Sligo, Ohio, Dr. Driscoll earned his bachelor of arts degree in history from the University of Louisville and a master of arts degree in history and a doctor of philosophy degree from the University of Minnesota. Prior to coming to Toledo, he served as a professor of history and later Chancellor at the University of Missouri-St. Louis.

About the PCAA

Founded in 1969, the Pacific Coast Athletic Association (PCAA) is currently comprised of 10 schools in California, Nevada, Utah and New Mexico. The eight football-playing members of the PCAA are Cal State-Fullerton, Cal State-Long Beach, Fresno State, New Mexico State, San Jose State, Nevada-Las Vegas, University of Pacific and Utah State. The University of California-Irvine and University of California-Santa Barbara are also members of the PCAA, but do not sponsor football teams.

Enrollments at the PCAA members range from less than 5,000 at Pacific to more than 30,000 at Long Beach.

California Bowl I was a game of contrasts with the passing attack of PCAA Champion San Jose and the running game of MAC Champion Toledo. The diversity has not been as great in the last two years, but still the closeness of all three California Bowls indicates how evenly balanced the two leagues are. The MAC-PCAA marriage has produced one of the most exciting bowl games.



1984 PCAA Standings

Team (Overall Record)	Won	Lost	Pct.
*Nevada-Las Vegas (11-2)	7	0	1.000
Cal State-Fullerton (11-1)	6	1	.857
San Jose State (6-5)	5	2	.714
Fresno State (6-6)	3	4	.429
Cal State-Long Beach (4-7)	3	4	.429
Pacific (4-7)	2	5	.286
New Mexico State (2-9)	1	6	.143
Utah State (1-10)	1	6	.143
* Non-de Lee Veres forfaited all	ito namas	dua	to the

*Nevada-Las Vegas forfeited all its games due to the use of ineligible players, therefore its record becomes 0-12 overall and 0-7 in the PCAA.



The MAC In Recent Bowl Competition

1984 California Bowl' Nevada-Las Vegas 30, TOLEDO 13 NORTHERN ILLINOIS 20, 1983 California Bowl Cal State Fullerton 13 Fresno State 29. 1982 California Bowl **BOWLING GREEN 28** 1981 California Bowl TOLEDO 27. San Jose State 25 1975 Tangerine Bowl MIAMI 20. South Carolina 7 MIAMI 21. 1974 Tangerine Bowl Georgia 10 CENTRAL MICHIGAN 54, 1974 Camelia Bowl Delaware 14 CENTRAL MICHIGAN 35. 1974 Pioneer Bowl Louisiana Tech 14 MIAMI 16. 1973 Tangerine Bowl Florida 7 1972 Tangerine Bowl Tampa 21, **KENT STATE 18** TOLEDO 28, 1971 Tangerine Bowl Richmond 3 1970 Tangerine Bowl TOLEDO 40.

*UNLV forfeited game due to use of ineligible players.

1969 Tangerine Bowl

William & Mary 12

TOLEDO 56.

Davidson 33

6

Players of the Game

California Bowl I

Offense: Arnold Smiley (Toledo), Tailback Defense: Marlin Russell (Toledo), Linebacker

California Bowl II

Offense: Chip Otten (Bowling Green), Tailback Defense: Jac Tomasello (Bowling Green), Safety

California Bowl III

Northern Illinois: Lou Wicks, Fullback Cal State-Fullerton: James Pruitt, Wide Receiver

California Bowl IV

Nevada-Las Vegas: Randall Cunningham, Quarterback Toledo: Steve Morgan, Tailback



No Man Stands As Tall As When He Kneels To Help A Child

California Bowl Records

Individual Records

Most Rushing Attempts	31	Chip Otten (Bowling Green) vs. Fresno, 1982; Steve Morgan (Toledo) vs. Nevada-Las Vegas, 1984
Most Net Rushing Yards	154	Steve Morgan (Toledo) vs. Nevada-Las Vegas, 1984
Most Pass Attempts	63	
Most Pass Completions	43	Steve Clarkson (San Jose) vs. Toledo, 1981
Most Passing Yards	467	
Most Passes Had Int.	5	Steve Clarkson (San Jose) vs. Toledo, 1981
Most Touchdown Passes	3	Steve Clarkson (San Jose) vs. Toledo, 1981
	3	Brian McClure (Bowling Green) vs. Fresno, 1982
	3	Jeff Tedford (Fresno) vs. Bowling Green, 1982
Most Passes Caught	18	
Most Yards Receiving	246	
Most TD Passes Caught	3	Mervyn Fernandez (San Jose) vs. Toledo, 1981

iccords		
Most Total Plays	68	Steve Clarkson (San Jose) vs. Toledo, 1981
Most Total Offense	464	Steve Clarkson (San Jose) vs. Toledo, 1981
Most Points Scored	18	
	18	Stephone Paige (Fresno) vs. Bowling Green, 1982
Most Kicking Points	9	Tony Lee (Toledo) vs. San Jose, 1981
Most Field Goals	2	Tony Lee (Toledo) vs. San Jose, 1981
	2	Vince Scott (No. Illinois) vs. Fullerton, 1983
	2	Greg Steinke (Fullerton) vs. No. Illinois, 1983
	2	David Walker (Toledo) vs. UNLV, 1984
Most Extra Points	4	Gehad Youssef (Bowling Green) vs. Fresno, 1982
Most Punts	7	Jim Phelps (Bowling Green) vs. Fresno, 1982
Most Punting Yardage	279	Jim Phelps (Bowling Green) vs. Fresno, 1982
Most Interceptions	2	Martin Bayless (Bowling Green) vs. Fresno, 1982

		Team R	ecords		
Most Net Rushing Yards	253	Northern Illinois vs. Fullerton, 1983	Most TD Passes		San Jose vs. Toledo, 1981 Bowling Green vs. Fresno, 1982
Most TD's Rushing	2	Toledo vs. San Jose, 1981 Northern Illinois vs. Fullerton, 1983 Nevada-Las Vegas vs. Toledo, 1984	Most Total Plays	84	Fresno vs. Bowling Green, 1982 San Jose vs. Toledo, 1981 Toledo vs. UNLV, 1984
Fewest Rushing Yds.			Most Total Offense	521	San Jose vs. Toledo, 1981
Allowed	54	Toledo vs. San Jose, 1981	Most Points Scored		Nevada-Las Vegas vs. Toledo, 198
Most Pass Attempts		San Jose vs. Toledo, 1981	Most TD's Scored		
Most Pass Completions	43	San Jose vs. Toledo, 1981			
Most Passing Yardage	467	San Jose vs. Toledo, 1981	Most Pass Interceptions		Toledo vs. San Jose, 1981
Most Pass Completions	63 43	San Jose vs. Toledo, 1981 San Jose vs. Toledo, 1981	Most TD's Scored Most Pass Interceptions	4 4	Fresno vs. Bowling Green, 19 Bowling Green vs. Fresno, 19 Nevada-Las Vegas vs. Toledo, Toledo vs. San Jose, 1981

Ball State

Location: Muncie, Indiana 47306 Enrollment: 16.500

Nickname: Cardinals Colors: Cardinal and White Stadium: Ball State Stadium Head Football Coach: Paul Schudel Office Phone: (317) 285-8251 Basic Offensive Formation: I Basic Defensive Formation: 52 Sports Info. Director: Earl Yestingsmeier

Office Phone: (317) 285-8242 Home Phone: (317) 282-4678 Associate SID: John Ginter Home Phone: (317) 282-3417



President John Worthen



Representative George Swafford



Director **Don Purvis**

1985 Ball State Schedule

Date	Opponent	Time	1984 Score	Series Record
September 7	BOWLING GREEN*	2:30 EST	38-13 BG	8-3-0 BG
September 14	MIAMI*	1:30 EST	DNP	4-2-1 MU
September 21	at Purdue	1:30 EST	DNP	First Meeting
September 28	at Toledo*	7:30 EDT	20-2 UT	5-5-0
October 5	NORTHERN ILLINOIS*	2:00 EST	15-14 BSU	11-7-2 BSU
October 12	at Ohio*	1:30 EDT	31-17 OU	4-2-0 OU
October 19	at Kent State*	1:00 EDT	15-10 KSU	5-3-0 BSU
October 26	at Western Michigan*	1:00 EDT	23-20 BSU	7-5-0 WMU
November 2	EASTERN MICHIGAN*	1:30 EST	17-10 BSU	15-9-2 BSU
November 9	Indiana State +	2:00 EST	34-6 ISU	30-22-1 BSU
November 16	CENTRAL MICHIGAN*	1:30 EST	51-7 CMU	12-5-0 CMU
*MAC Games	+ Hoosier Dome, Indianapolis	s. IN		

National Champion Leads BSU Defense

Ball State University's Brad Saar is probably the first Mid-American Conference football player to have lettered on a major college national championship football team.

Saar earned a monogram at Penn State as a sophomore linebacker in 1982 when the Nittany Lions finished the season ranked first in the country. The product of Deerfield, Ill., and 1981 graduate of Stevenson High School played in all 12 Penn State games that season, primarily on special teams, as the Nittany Lions posted an 11-1 record and



beat Georgia in the Sugar Bowl to earn the national title.

"When I returned for my third season, I talked with the linebackers coach and Coach (Joe) Paterno, and I just felt I had a better opportunity to play someplace else," Saar reveals.

After spending one year at the College of Lake County in Grayslake, Ill., Saar was recruited to Ball State and quickly became the leader of the BSU defense last fall. He topped the Cardinals and ranked ninth in the MAC in tackles with 135, earning all-league honorable mention.

Head Coach Paul Schudel

(Miami '66) 1st Year at Ball State



Paul Schudel

Assistant Coaches: Rick Minter (Defensive Coordinator), Joe Polizzi (Defensive Line), L.C. Cole (Defensive Ends), Dennis Hunt (Secondary), Dave Magazu (Offensive Line), Dave Land (Offensive Backfield), Mark Mauer (Quarterbacks and Receivers), Jerald Ingram (Tight Ends).

Quoting Coach Schudel: "I feel our defense will probably be our strong point this fall. We have many players returning there, and some changes we have made make us better. Our offense has many question marks with our line and quarterback situations still uncertain. This will be firmed up come fall camp."

1985 Ball State Pre-Season Depth Chart

32 Lettermen Returning, 20 Lettermen Lost 8 Starters Returning on Offense, 8 Starters Returning on Defense Returning Starters in ALL CAPS

12

Offense

Pos.	First Team, Second Team (Starter Lost)
SE	RICKY GEORGE, Maury Thomas
QT	Vinny Constable, Jeff Job (Mark Boggs)
QG	STEVE DENNIS, Brian Outlaw
C	*CRAIG KANTER, JIM MINICK
TG	John Cunningham, Tom Cutlip
TT	ED KONOPASEK, Eric Johnson
TE	Ron Duncan, Matt McWhorter (Mike Leuck)
QB	Neil Britt or Wade Kosakowski
TB	BURT AUSTIN or Carlton Campbell
FB	JAY NEAL, Gary Frisby
FL	Deon Chester, Scott Keifer (Terrell Smith)
PK	JOHN DIETTRICH
*Sta	arted at OG in 1984

Defense

Pos.	First Team, Second Team (Starter Lost)
LE	STU SKIBINSKI, Avis Hines
LT	MIKE WILLIS, Bill Rinehart
NG .	JEROME DAVIS, Marenis Kansfield
	(Mike Davis)
RT	Troy Schultz, John Wacker
RE	Dominique Galloway, Dale Reid
	(Dale Mercer)
SLB	BRAD SAAR, Ed Bombrys
WLB	Pat Cooper, Tim Walton (Mike Brown)
LCB	DARREN MARTIN, Patrick Heard
RCB	JEFF WARNER, STANFORD YOUNG
SS	KEVIN YOUNG, Jeff Burns
FS	Todd Clark, Richard Delks
P	John Diettrich (Jim Krupa)
†Star	ted at DT in 1984

1984 Cardinal Results

	3-8 Overall, 3-5 MAC (T-5th)	
10	at Massachusetts	26	8,946
2	TOLEDO	20	14,106
17	OHIO	31	5,215
14	at Washington State	16	16,000
15	at Northern Illinois	14	26,445
6	Indiana State	34	20,242
10	KENT STATE	15	9,404
23	WESTERN MICHIGAN	20	5,125
17	at Eastern Michigan	10	20,027
13	BOWLING GREEN	38	8,275
7	at Central Michigan	51	16,712

1984 BSU Individual Leaders

and the same of	1		0.4	20
Returners	In	ALL	CA	25

Rushing			Att.	Yds.	YPP	TD	
BURT AUSTIN			144	551	3.8	0	
JAY NEAL			122	362	3.0	6	
Tony Bonanno			25	71	2.8	0	
Passing	Att.	Comp.	Int.	Yds.	Pct.	TD	
NEIL BRITT	189	107	13	1205	.566	2	
ROBERT ADAMS	175	101	8	996	.577	6	
Receiving	Cato	ches	Yds.	YP	C	TD	
Mike Leuck	48		410	8.5		0	
Terrell Smith	3	1	366	11	.8	3	
BURT AUSTIN	31		257	8.2		1	
RICKY GEORGE	2	7	503	18	.6	3	

Ball State Stadium

Capacity: 16,319 Opened: 1967 Surface: Grass

Single Game Attendance:

19,320 vs. Indiana State, 10/7/78 Season Attendance: 85,160 in 1978



Evansville, IN (Harrison)

1985 Ball State Football Roster

Name	Po.	Ht.	Wt.	CI.	Hometown (H.S.)
80 Kriss Abney	DT	6-3	220	Jr.	Kokomo, IN
11 Robert Adams*	QB	6-3	192	Sr.	Oak Lawn, IL (Richards)
59 Ted Ashburn	C	6-2	235	Fr.	Kokomo, IN (Western)
58 Jamie Ashton	NG	6-0	218	So.	Fort Wayne, IN (Northrop)
21 Burt Austin*	ТВ	5-5	164	Jr.	Indianapolis, IN (Franklin Central)
35 Brennen Baker	LB	6-1	195	So.	Muncie, IN (Northside)
62 Ed Bombrys*	LB	6-0	219	Jr.	Toledo, OH (St. John's)
16 Kenney Bradford	S	6-2	175	Fr.	East Chicago Hts., IL (Bloom Trail)
79 Dewane Brawner	ОТ	6-6	270	Fr.	Indianapolis, IN (Decatur Central)
7 Neil Britt**	QB	6-1	185	Sr.	Cary, IL (Cary-Grove)
31 Kyle Brodie	S	5-10	187	So.	Peru, IN
17 Jeff Burns**	S	5-11	183	Sr.	Middletown, OH
	ТВ	5-8	185	Jr.	West Hollywood, FL (Hallandale)
90 Mose Carter	LB	6-2	225	Fr.	Gary, IN (Lew Wallace)
39 Paul Carter	FB	5-9	190	Fr.	Indianapolis, IN (Northwest)
88 Deon Chester*	FL	6-0	188	So.	Newburgh, IN (Castle)
20 Dirk Clark	TB	5-10	170	Fr.	Indianapolis, IN (Manual)
6 Todd Clark*	S	6-0	195	Jr.	New Haven, IN
63 Vinny Constable	ОТ	6-4	242	So.	Cincinnati, OH (Deer Park)
60 Pat Cooper*	LB	6-0	211	Jr.	Plain City, OH (Alder)
52 John Cunningham	OG	6-2	230	Jr.	Elkhart, IN (Central)
65 Tom Cutlip	OG	6-1	253	So.	Arlington Hts., IL (Arlington)
96 Jerome Davis*	NG	6-1	265	Sr.	Cincinnati, OH (Hughes)
23 Rod Davis	QB	5-11	190	Sr.	Muncie, IN (Delta)
99 Casswell Dawson	LB	6-1	190	Fr.	East Chicago Hts., IL
		0715			(Bloom Trail)
5 Richard Delks	S	6-0	183	Jr.	Elkhart, IN (Central)
64 Steve Dennis**	OG	6-4	245	Sr.	Franklin, IN (Whiteland)
43 Scott DeShone	S	6-0	195	Fr.	Elkhart, IN (Concord)
2 John Diettrich**	K/P	6-1	188	Sr.	Fort Wayne, IN (Homestead)
87 Ron Duncan	TE	6-4	228	So.	South Vienna, OH (Northeastern)
1 Todd Finnell	SE	5-9	165	Fr.	Indianapolis, IN (Chatard)
29 Gary Frisby	FB	5-10	197	So.	Dayton, OH (Meadowdale)
38 Dominique		-		4	
Galloway*	DE	5-10	187	Sr.	Columbus, OH (Eastmoor)
54 Greg Garnica	LB	6-0	205	Fr.	Kettering, OH (Fairmont)
86 Ricky George **	SE	6-0	176	Jr.	Lima, OH
69 Eric Gilbert	OG	6-2	210	So.	Wabash, IN (Southwood)
41 Ted Glover	DE	6-2	200	Fr.	Austin, TX (L.B.J.)
4 Patrick Heard*	CB	5-8	163	Jr.	Miami, FL (Killian)
14 Avis Hines*	DE	5-11	181	Jr.	Louisville, KY (Male)
77 Jeff Job	OT	6-2	247	So.	Greencastle, IN
	S	5-11	171	Sr.	Chicago, IL (Hyde Park)
37 Bertrand Johnson		A Comment		0-	Millethann Harban II
37 Bertrand Johnson 73 Eric Johnson*	ОТ	6-3	265	Sr.	Winthrop Harbor, IL (Zion-Benton)

70 Marenis Kansfield NG 6-1 277 Sr. Hammond IN (Morton) 55 Craig Kantner* C 6-3 239 Jr. Mentone, IN (Tippecanoe Kettering, OH (Fairmont East) 42 Scott Keifer 71 Ed Konopasek** OT 6-5 260 Sr. Griffith, IN 12 Wade Kosakowski QB 6-2 206 So. Calumet City, IL (St. Francis de Sales) 66 Andy Lambert DT 6-4 230 Munster, IN TB 6-1 203 Jr. Miami, FL (Carol City) 36 Edwin Lester 85 Dave Malinski TE 217 So. Munster, IN Munster, IN 81 Perry Manous 5-9 170 47 Darren Martin** CB 5-8 183 Sr. Chicago, IL (Mt. Carmel) Sylvania OH (Southview) OG 6-0 235 61 Marc Martin 89 Matt McWhorter* TE 6-2 216 Elkhart, IN (Central) 180 Indianapolis, IN (Ben Davis) 91 James Merrill 50 Jim Minick** 6-3 235 Ann Arbor, MI (Pioneer) 177 Downers Grove, IL (North) QB 6-2 19 Jimmy Murray 46 Matt Naspinski TB 6-2 210 Fr. Merrillville, IN 40 Jay Neal** FB 6-0 214 Yorktown, IN 67 Brian Outlaw OG 6-0 267 Evansville, IN (Bosse) DT 6-5 234 Fr Munster, IN 75 Steve Paris Munster, IN (Thornton 84 Scot Pierce 6-3 188 Fractional South) 45 Mike Ratcliff CB 5-6 160 Richmond, IN Fort Wayne, IN (Bishop SE/P 6-1 190 So. 15 Brian Ray Dwenger) 44 Dale Reid DE 6-0 186 So. Dayton, OH (Meadowdale) Dayton, OH (Chaminade 27 Gene Richards TB 5-8 170 Fr. Julienne) 95 Bill Rinehart* Wheaton, IL (Central) 94 Brad Saar* LB 223 Deerfield, IL (Stevenson) 97 Troy Schultz* DT 250 So. Star City, IN (Winamac) Lincoln, NE 22 Cordell Simms TB 195 Lafayette, IN (Jefferson) 82 Stu Skibinski* DE 6-1 202 25 David Smith QB 6-2 182 Kokomo, IN Allen Park, MI (Cabrini) 9 Mark Stroia 3 Maury Thomas SE 6-0 176 Jr. Indianapolis, IN (Pike) Indianapolis, IN (Ben Davis) 48 Craig Voight 6-1 180 DT 83 John Wacker* 6-3 219 Ann Arbor, MI (Pioneer) 57 Tim Walton LB 5-11 204 Detroit, MI (Bishop Borgess) 30 Jeff Warner** CB 5-11 187 Muncie, IN (Northside) 6-1 190 Austin, TX (L.B.J.) 18 Darryl Wesley S Fr OT 76 Mark Wesson 6-4 260 Fr. Kokomo, IN (Western) Indianapolis, IN (Warren 68 Jason Whitlock Central) 98 Mike Willis*** Griffith, IN 6-0 225 Fr. Sistersville, WV 32 Joel Wilson FB S 5-11 196 Sr. Cincinnati, OH (Aiken) St. Louis, MO (Riverview 13 Stanford Young* CB 5-11 166 So. Gardens)

26 Travis Johnson CB 5-7 160 Fr.

*Denotes varsity letters won

Bowling Green



Location: Bowling Green, Ohio 43403

Enrollment: 16,800 Nickname: Falcons Colors: Brown and Orange Stadium: Perry Field

Head Football Coach: Denny Stolz Office Phone: (419) 372-2401 Basic Offensive Formation: I-Pro Basic Defensive Formation: 50-Shade Sports Info. Director: Steve Shutt Office Phone: (419) 372-2401

Home Phone: (419) 352-9380 Assistant SID: Chris Sherk Home Phone: (419) 352-4472



President Paul Olscamp



Faculty Representative Mary Kumler



Athletic Director Jack Gregory

1985 Bowling Green Schedule

Date	Opponent	Time	1984 Score	Series Recor
September 7	at Ball State*	2:30 EST	38-13 BG	8-3-0 BG
September 14	at Kentucky	1:30 EDT	DNP	2-0-0 UK
September 21	MIAMI*	1:30 EDT	41-10 BG	28-11-3 MU
September 28	AKRON	1:30 EDT	DNP	1-0-0 UA
October 5	at Western Michigan*	1:00 EDT	34-7 BG	23-6-2 BG
October 12	at Eastern Michigan*	7:30 EDT	35-27 BG	12-7-1 BG
October 19	CENTRAL MICHIGAN*	1:30 EDT	42-21 CMU	11-10-0 BG
October 26	KENT STATE*	1:30 EDT	27-10 BG	35-12-6 BG
November 2	at Northern Illinois*	1:00 CST	28-6 BG	6-2-0 BG
November 16	TOLEDO*	1:30 EST	17-6 UT	26-19-4 BG
November 23	at Ohio*	1:30 EST	28-7 BG	19-17-1 BG
*MAC Game				

Record-breaking McClure Chases Flutie

There is little doubt that Brian Mc-Clure, Bowling Green's 6'6" senior quarterback, is one of the best players in the history of the Mid-American Conference. Before Mc-Clure graduates, he will hold every school and conference record for passing offense, and he will also have added his name to several NCAA records.

The winner of the 1984 Jefferson Trophy as the Most Valuable Player in the MAC, McClure hopes to repeat that role again in 1985. He has been named the league's Offensive Player of the Year each of the last two seasons, and can become the first MAC player to ever earn first team all-conference honors for all four years.

Heading into his senior season, Brian has thrown for more career passing yards than any other rising senior in Division I-A history. Mc-



Clure has thrown for 7,606 yards, almost 500 yards more than what Doug Flutie took into his senior season. McClure will make a run for Flutie's career passing yardage mark of 10,579 and is almost assured, barring injury, of setting a new NCAA record for career pass completions.

A starter since the third game of his freshman campaign, McClure has passed for 200 or more yards in 22 of 31 games. He has nine 300-yard games to his credit and a pair of 400-yard efforts.

Perhaps one of the nation's fore-most authorities on the passing game, Brigham Young University head coach LaVell Edwards declared McClure "a young Marc Wilson" after the Falcon signal caller completed 30 of 46 passes for 362 yards against Edwards' Couger team in 1983.

Head Coach Denny Stolz

(Alma '55) 9th Year at Bowling Green

		All	Gam	es		M	AC G	ames	s	
Year 1965-70	School Alma College	W 34	L 16	T 0	PCT. .680	W	L	T	PCT.	
1973-75		19	13	1	.591					
1977	Bowling Green	5	7	0	.417	4	3	0	.571	
1978	Bowling Green	4	7	0	.364	3	5	0	.375	
1979	Bowling Green	4	7	0	.364	3	5	0	.375	
1980	Bowling Green	4	7	0	.364	4	4	0	.500	
1981	Bowling Green	5	5	1	.500	5	3	1	.611	
1982	Bowling Green	7	5	0	.583	7	2	0	.778	
1983	Bowling Green	8	3	0	.727	7	2	0	.778	
1984	Bowling Green	8	5 3 3	0	.727	7	2	0	.778	
	8 years	45	44	1	.506	40	26	1	.604	
	TÓTALS	98	73	2	.572	40	26	1	.604	



Denny Stolz

Assistant Coaches: Tim McConnell (Defensive Coordinator), Jon Hoke (Defensive Backs), Ed Schmidt (Defensive Line), Mark Miller (Receivers), Reggie Oliver (Offensive Backfield), Jan Quarless (Offensive Line), Scott Duncan (Offensive Line), Mark Smith (Defensive Line)

Quoting Coach Stolz: "Our strengths this year are our overall team depth and the excellent number of skill position players we have both offensively and defensively. My greatest concerns are the possibility of an injury to Brian McClure and the question of the depth in our offensive and defensive lines."

1985 Bowling Green Pre-Season Depth Chart

44 Lettermen Returning, 15 Lettermen Lost
7 Starters Returning on Offense, 9 Starters Returning on Defense
Returning Starters in ALL CAPS

Offense

	Official
Pos.	First Team, Second Team (Starter Lost)
SE	STAN HUNTER, Ken Rankin
LT	DAN SCHRINER, Eric Williams
LG	DAVE BITTNER, Stan Brue
C	Eric Helgesen, Ken Schriner
	(Brian Johnson)
RG	Mike Estep, Bob Adeslperger (Greg King)
RT	Rick Mitchell, Mike Joyce (Dean Hall)
TE	Gerald Bayless, Chris Neal (Mark Dowdell)
QB	BRIAN McCLURE, Rick Neiman
TB	BERNARD WHITE, Jeff Davis
FB	GEORGE SCHMELZLE, Bill Kuhlman
FL	JOE BOXLEY, Greg Meehan

WT VINCE VILLANUCCI, Greg Johnson NT *MIKE FOOR, Jack Coppess (Joe Prchlik) ST Phil Walker, Norm Recla SE CHRIS HARTMAN, Tony Parker SLB Erik Johnson, Mark Polivika (Shawn Simms) WLB TROY DAWSON, Paul Schweitzer WCB Raymond Redd, Tony McCorvey FS SEAN DYKES, BRIAN MUNSON SS DEAN BRYSON, Rick Howard SCB MELVIN MARSHALL, Leslie Harris P GREG JOHNSON *Started at DT in 1984

JOHN HUNTER, Joe Foley

1984 Falcon Results

8-3 Overall, 7-2 MAC (2nd)

Paul Silvi (Gehad Youssef)

	0.3 Overall, 1.2 IVIA	C (Zna)		
55	RICHMOND	28	14,023	
14	at Oklahoma State	31	46,000	
41	at Miami	10	21,935	
35	EASTERN MICHIGAN	27	13,010	
6	at Toledo	17	26,913	
34	WESTERN MICHIGAN	7	18,075	
28	NORTHERN ILLINOIS	6	15,025	
21	at Central Michigan	42	22,841	
38	at Ball State	13	8,725	
28	OHIO	7	19,500	
27	at Kent State	10	15,436	

1984 BGSU Individual Leaders

Defense
Pos. First Team, Second Team (Starter Lost)

Returners In ALL CAPS

netuiii	CIS III ALL	CAL	3		
Rushing		Att.	Yds.	YPP	TD
BERNARD WHITE		247	1078	4.2	15
JEFF DAVIS		36	197	5.5	0
GEORGE SCHMELZLE		32	116	3.6	0
Passing	Att. Comp.	Int.	Yds.	Pct.	TD
BRIAN McCLURE	414 263	13	2951	.635	21
Receiving	Catches	Yds.	YP	C	TD
BERNARD WHITE	56	400	7	.1	0
Mark Dowdell	55	596	10	.8	4
STAN HUNTER	52	744	14	.3	8
JOE BOXLEY	46	713	15.	.5	6

14

Perry Field

Capacity: 30,300 Opened: 1966 Surface: Grass

Single Game Attendance: 33,527 vs. Toledo, 10/8/83

Season Attendance: 100,021 in 1983

Named For: Doyt L. Perry, BG's football coach from

1955-64. Record: 77-11-5



1985 Bowling Green Football Roster

Name	Po.	Ht.	Wt.	CI.	Hometown (H.S.)
Tom Addie	DE	6-3	250	Fr.	Akron (Hoban)
Bob Adelsperger	OG	6-3	218	Jr.	Tiffin (Mohawk)
Ron Austin	TE	6-3	200	Fr.	Southfield, MI
Austin Banks	RB	5-9	176	So.	Cleveland (John Marshall)
Ron Barker	TE	6-3	209	Jr.	Palatine, IL (Westerville South)
Gerald Bayless**	TE	6-3	235	Sr.	Dayton (Belmont)
Keith Best	DB	5-10	183	Jr.	Upper Sandusky
Doug Bitler	OL	6-2	210	So.	Montpelier
Dave Bittner**	OG	6-0	248	Sr.	Akron (St. Vincent-St. Mary's)
Mark Bongers	FL	6-0	178	So.	Westlake
Joe Boxley*	FL	5-9	161	Sr.	Las Vegas, NV (Western)
Jerry Brocks	DB	6-9	170	Fr.	Detroit, MI (Cooley)
Stan Brue**	C	6-2	238	Sr.	Columbus (Bishop Hartley)
Dean Bryson**	DB	5-10	199	Jr.	Dayton (Colonel White)
Derrick Carr	DL	6-5	222	Fr.	Detroit, MI (MacKenzie)
Doug Carrico	QB	6-3	213	Sr.	Vermilion (Firelands)
Frank Carver	FB	5-10	197	So.	
Pat Clarksean	QB	6-1	190	Fr. Jr.	Bakersfield, CA (Highland)
Jack Coppess	LB	6-2	219	So.	Groveport (Madison)
Will Cox	WR	5-10	169		Centerville
Shawn Crandell	TE	6-3	196	So. Jr.	Colon, MI Flint, MI (Southwestern)
Jeff Davis*	TB	5-9	100000000000000000000000000000000000000	Sr.	
Troy Dawson***	LB	6-1	240	Sr.	New Concord (John Glenn)
Sean Dykes*	DB	5-10	169	31.	New Orleans, LA
Charles Educates	RB	5-10	218	Fr.	(Joseph S. Clark)
Charles Edgerton	LB	6-1	208	So.	Columbus (Northland)
Chad Ellis	OL	6-3	290	So.	Massillon (Tuslaw) Wapakoneta
Jack Emmerick	OG	6-4	253	Sr.	Newark
Mike Estep**	OL	6-1	245	So.	Brunswick
John Eyssen	LB	6-1	204	Jr.	Gahanna (Lincoln)
Joe Foley* Mike Foor***	NT	6-2	248	Sr.	North Ridgeville
Derrick Gant	TE	6-3	193	So.	Toledo (St. Francis)
	DB	5-9	173	So.	Flint, MI (Beecher)
Lesley Harris* Chris Hartman***	DE	6-0	221	Sr.	Lorain
David Haynes	DL	6-3	224	So.	
Ronald Heard	WR	5-10	170	Fr.	Detroit, MI (Cody)
Eric Helgesen	C	6-2	243	Sr.	Oceanside, CA
Rick Howard*	DB	5-11	180	Jr.	Canton (South)
John Hunter*	DE	6-3	187	Jr.	Detroit, MI (DePorres)
Stan Hunter***	WR	6-2	183	Sr.	Dayton (Northmont)
Andre Jackson**	TB	5-10	205	Sr.	Alliance
Michael Jackson	DB	6-3	200	So.	Detroit, MI (Murray Wright)
Erik Johnson*	LB	6-1	209	Jr.	Warren (Harding)
Greg Johnson*	DT	5-11	235	Jr.	Detroit, MI (MacKenzie)
Greg A. Johnson*	P	6-2	185	Jr.	Cincinnati (Moeller)
Mike Joyce	OT	6-4	267	Sr.	Wheaton, IL
John Kaplan	DL	6-2	221	Jr.	West Bloomfield, MI (Andover)
Rod King	DB	5-11	175	Jr.	Youngstown (South)
Dave Kinzie	DL	6-4	235	Fr.	Toronto, ONT (Lorne Park
		1999	1-1	100	Secondary)
Kyle Kramer	DB	6-3	170	Fr.	Dayton (Fairmont)
Bill Kuhlman***	FB	6-1	221	Sr.	Van Wert
Larry Lambright	LB	6-3	230	Fr.	Norton
John Lansert	RB	5-10	175	Jr.	Russels Point
Ron Larimar*	LB	5-10	206	Jr.	Gahanna/Lincoln
Colby Latimer	LB	6-2	195	Fr.	Dayton (Dunbar)
*Denetes warelts let		on	0.5.5	200	Territoria de la compania

Name	Po.	Ht.	Wt.	CI.	Hometown (H.S.)
Tony Love	WR	6-2	185	Jr.	Detroit, MI (DePorres)
Neal Mahoney	DL	6-2	231	Jr.	Toledo (St. John's)
Melvin Marshall***	DB	5-7	192	Sr.	Dayton (Stebbins)
Robert Matelian	DB	5-10	184	Sr.	North Ridgeville
Bill McClure	TE	6-3	213	So.	Ravenna (Rootstown)
Brian McClure***	QB	6-6	222	Sr.	Ravenna (Rootstown)
Bill McCreary	OL	6-2	254	So.	Wooster
Tony McCorvey	DB	5-10	160	So.	Toledo (St. Francis)
	TB	6-1	204	So.	Dayton (Belmont)
Mike McGee*	FL	6-0	193	Sr.	Phoenix, AZ (Shadow
Greg Meehan*	FL	0-0	130	OI.	Mountain)
Diels Mitchell !	ОТ	6-4	240	Sr.	Tucson, AZ (Marana)
Rick Mitchell*	PK	5-5	144	So.	Fremont (St. Joe)
Phil Mosser		5-8	189	Jr.	Bloomfield Hills, MI (Lahser)
Brian Munson**	DB		000	So.	Berea
Mike Murray	NT	6-1	220	Sr.	Grosse Pointe Woods, MI
Chris Neal*	TE	6-6	208	51.	
	0.0	0.0	101	Sr.	(North) Euclid
Rick Neiman***	QB	6-2	191		
Mike Otten	FB	6-0	210	Jr.	Coldwater
Tony Parker*	DE	6-0	190	Jr.	Akron (Garfield)
Chris Plescia	OL	6-2	234	Jr.	Circleville
Mark Polivka	LB	6-3	229	Jr.	Parma
Tom Ragland**	WR	6-2	180	Jr.	Youngstown (Ursuline)
Ken Rankin*	WR	5-10	150	So.	
Norm Recla*	DT	6-2	209	Sr.	Livonia, MI (Winston Churchill)
Ray Redd*	DB	5-9	183	Jr.	Dayton (Wayne)
Robert Rogers	LB	5-11	210	So.	Northfield (Walsh Jesuit)
Wayne Rositano*	FB	6-1	198	Jr.	Highland Hts. (Mayfield)
Dean Rutan**	FL	6-0	186	Jr.	Urbana
Albert Sallee	WR	5-11	178	So.	Rossford
Jeff Sandru	QB	6-3	235	So.	Martins Ferry
Dennis Schiets	WR	6-2	203	So.	Oak Harbor
George Schmelzle***	FB	6-1	227	Sr.	Columbus (Bishop Watterson)
Dan Schriner***	OG	6-2	268	Sr.	Tiffin (Calvert)
Ken Schriner	OL	6-3	254	So.	Tiffin (Calvert)
Paul Schweitzer**	LB	6-1	206	Jr.	Phillipsburg (Northmont)
Paul Silvi	PK	5-9	158	Jr.	Bloomfield Hills, MI (Lahser)
Eric Smith	QB	6-3	191	So.	
	DB	5-9	190	Fr.	Brookfield
Ray Southard	OG	6-5	235	Fr.	Detroit, MI (Redford)
Mark Sparger	TB	5-10	164	Jr.	
Darryl Story*	OG	6-3	254	Jr.	Fostoria (St. Wendelin)
Greg Studrawa			170	Fr.	Detroit, MI (MacKenzie)
Reggie Thornton	WR	5-11			
Ron Todd	OG	6-3	240	Fr.	Dayton (Belmont)
Fred Turner	DB	5-9	170	Jr.	Dayton (Chaminade-Julienne)
Andre Vaughn	DB	6-1	190	Fr.	Flint, MI (Southwestern)
Vince Villanucci***	DT	6-2	227	Sr.	Lorain
Ron Viscounte	RB	5-11	205	Fr.	Uniontown (Lake)
Phil Walker**	DT	6-1	243	Jr.	Otisville, MI (Flint Powers)
Eugene Ware	OL	6-4	269	So.	Medina (Senior)
Dan Weirich	RB	5-10	194	So.	Oak Harbor
Bill Whan	OT	6-5	235	Fr.	Birmingham, MI (Seaholm)
Bernard White*	TB	5-9	202	Sr.	Pittsburgh, PA (Brashear)
Calvin Whitfield	DL	6-4	215	Fr.	Detroit, MI (Chadsey)
Eric Williams	OT	6-4	271	Jr.	Columbus (Briggs)
Wayne Wright	LB	6-3	175	Fr.	Detroit, MI (LaSalle)
Shawn Zimmerman	LB	6-3	225	Fr.	North Canton (Hoover)

Central Michigan



Location: Mt. Pleasant, Michigan 48859 Enrollment: 16,000 Nickname: Chippewas Colors: Maroon and Gold Stadium: Kelly/Shorts Head Football Coach: Herb Deromedi Football Office: (517) 774-3041 Basic Offensive Formation: Twin-I Basic Defensive Formation: 5-2 Sports Info. Director: Fred Stabley Office Phone: (517) 774-3579 Home Phone: (517) 773-2591 Assistant SID: Jay Lanctot

Home Phone: (517) 772-5049



Acting President Arthur Ellis



Faculty Representative Doug Nance



Athletic Director Dave Keilitz

1985 Central Michigan Schedule

Date	Opponent	Time	1984 Score	Series Record
September 14	PACIFIC	1:00 EDT	DNP	1-0-0 UOP
September 21	CENTRAL FLORIDA	1:00 EDT	DNP	First Meeting
September 28	at Ohio*	1:30 EDT	35-3 CMU	8-2-1 CMU
October 5	KENT STATE*	1:00 EDT	14-10 CMU	9-5-0 CMU
October 12	at Western Michigan*	1:00 EDT	38-19 CMU	34-19-2 WMU
October 19	at Bowling Green*	1:30 EDT	42-21 CMU	11-10-0 BG
October 26	EASTERN MICHIGAN*	1:00 EDT	16-16 Tie	39-19-5 CMU
November 2	MIAMI*	1:00 EDT	10-9 CMU	4-3-0 CMU
November 9	at Toledo*	7:30 EST	14-7 UT	9-3-1 CMU
November 16	at Ball State*	1:30 EST	51-7 CMU	12-5-0 CMU
November 23	NORTHERN ILLINOIS*	1:00 EST	8-7 NIU	19-11-1 CMU
*MAC Game				

DeBoer Epitomizes Student-Athlete

When the term "student-athlete" was originated, Central Michigan University's John DeBoer certainly must have been in mind. For there are few "student-athletes" who do it any better than the 6-4, 185-pound split end from Grosse Pointe (Michigan) South High.

Despite the fact that the Chippewas run the option as well as most schools, DeBoer still caught 40 passes for a school-record 831 yards and a school-record nine touchdowns in 1984. He's also tied for the lead in career TD catches with 15 and is second in career receiving yardage with 1,481.



"For John's sake, it's kind of a shame that he doesn't play for a school that passes the ball more," said CMU Coach Herb Deromedi. "Needless to say, we're glad he's a Chippewa."

DeBoer, a graduate student in accounting, is equally adept in the classroom where his 3.64 grade-point-average earned him first team CoSIDA Academic All-American honors in 1984. He was also third team Football News for his playing ability as well as All-MAC and All-MAC Academic.

*Denotes varsity letters won

Head Coach Herb Deromedi

(Michigan '60) 8th Year at Central Michigan

		All G	ame	es	MAC Games			
Year School	W	L	T	PCT.	W	L	T	PCT.
1978 Central Michigan	9	2	0	.818	8	1	0	.889
1979 Central Michigan	10	0	1	.955	8	0	1	.944
1980 Central Michigan	9	2	0	.818	7	2	0	.778
1981 Central Michigan	7	4	0	.636	7	2	0	.778
1982 Central Michigan	6	4	1	.591	5	3	1	.611
1983 Central Michigan	8	3	0	.727	7	2	0	.778
1984 Central Michigan	8	2	1	.772	6	2	1	.722
TOTALS	57	17	3	.760	48	12	3	.786



Herb Deromedi

Assistant Coaches: Dick Flynn (Defensive Coordinator), Don Peddie (Offensive Coordinator), Denny LaFleur (Defensive Backs), Jim Schulte (Defensive Line), Mike Poff (Offensive Line), Mose Rison (Receivers), Tom Kearly (Linebackers)

Quoting Coach Deromedi: "We have some outstanding athletes returning in All-MAC performers Kevin Egnatuk, Steve Sklenar and John DeBoer, quarterbacks Ron Fillmore and Marcelle Carruthers, and a group of fine receivers. We should have a good offensive blend. Concerns include the fact that we are going with a number of inexperienced players in the middle of our defense and at fullback, and an untested offensive line."

1985 Central Michigan Pre-Season Depth Chart

44 Lettermen Returning, 17 Lettermen Lost
5 Starters Returning on Offense, 5 Starters Returning on Defense
Returning Starters in ALL CAPS

Offense

Pos.	First Team, Second Team (Starter Lost)
SE	JOHN DeBOER, Major Sellers or Major
	Metcalf
OT	BRIAN WILLIAMS, Duncan Hogg
OG	RICK POLJAN, Mike Cook
C	MIKE BRUNNER, Jim Jesko
OG	Chuck Lark, Mike Dillon (Terry Goodell)
OT	Brian Smallbone, Joe Churches
	(Bob Roese)
TE	Bob Stebbins, Kyle Curtiss (Rich Baskins)
QB	Ron Fillmore or Marcelle Carruthers
	(Bob DeMarco)
TB	Tony Brown, Rodney Stephenson (Curtis
	Adams)
FB	Phil Hendrix, Steve Carlson (Matt Coffey)
FL	Roland Stephens, Melvin Houston
	(Ted Hollern)
PK	Lance Loughman, Brian Tierney

Defense

2 2 2	First Team, Second Team (Starter Lost)
OLB	KEVIN EGNATUK, Phil Zielinski
DT	Ben Castle, Jon Miller (Dave Dean)
MG	Ed Meyle, PETE PANELLI
DT	Nick Johnson, Brent Case (Pat Brackett)
OLB	STEVE SKLENAR, Mike Ryan
ILB	Mike Bruns, Matt Burns (John Stanford)
ILB	Chris Wise, Brad Golembieski (Mike
	Bevier)
CB	CARL KLOOSTERMAN, Roger Bearss
FS	Joe Kellogg, John Rathje (Jim Bowman)
SS	*TONY ELLIOTT, Kevin Kocheff (Mike
-	Kenealey)
СВ	Howard Young, Todd Christiansen
P	BRIAN MCPHERSON or DOUG ROBERTS
-	rted at CB in 1984
Star	teu at GB III 1904

1984 Chippewa Results

	The state of the s		
	8-2-1 Overall, 6-2-1 MA	C (3rd)	
45	NORTHERN MICHIGAN	22	15,621
17	EAST CAROLINA	12	23,249
38	WESTERN MICHIGAN	19	28,463
14	at Kent State	10	17,423
16	at Eastern Michigan	16	21,245
35	OHIO	3	19,214
10	at Miami	9	16,302
42	BOWLING GREEN	21	22,841
7	at Northern Illinois	8	12,722
51	BALL STATE	7	16,712
	TOLEDO	14	19,173

1984 CMU Individual Leaders

Returners In ALL CAPS

Rushing			Att.	Yds.	YPP	TD	
Curtis Adams			222	1204	5.4	13	
TONY BROWN			81	475	5.9	2	
Matt Coffey			80	328	4.1	4	
CLINT WILKERSON			43	212	4.9	1	
Passing	Att.	Comp.	Int.	Yds.	Pct.	TD	
Bob DeMarco	173	98	4	1427	.566	12	
RON FILLMORE	24	18	0	277	.750	3	
Receiving	Cate	ches	Yds.	YF	C	TD	
JOHN DeBOER	4	0	831	20	8.0	9	
Rich Baskins	1	6	238	14	.9	0	
Ted Hollern	1	5	192	12	8.8	4	

Kelly/Shorts Stadium

Capacity: 20,000
Opened: 1972
Surface: AstroTurf
Single Game Attendance:

29,732 vs. Bowling Green, 9/18/82 Season Attendance: 145,277 in 1984

Named For: Bill Kelly, CMU's football coach from 1951-66. Record: 91-58-2. Also,

Perry Shorts, a distinguished alumnus.



1985 Central Michigan Football Roster

David Barisco L 6-3 220 Fr. Sterling Hts. (Sterling Hts.) Mike Basso NG 5-10 229 Jr. Birmingham (Groves) Acquer Beares DB 6-0 195 Fr. Millington (Millington) LB 6-2 195 Fr. Houghton Lake (Houghton Lal Guy Boitos, John Bonamego QB 5-9 180 Sr. Troy (Seaholm) Tony Brown TB 5-11 200 Sr. Paw Paw (Paw Paw) Fony Brown TB 5-11 200 Sr. Flint (Northern) Mike Brunner OL 6-3 245 Sr. Romeo (Romeo) Mike Bruns LB 6-3 220 Jr. Birmingham (Groves) Fr. Millington (Millington) Millington (Millington) Millington (Millington) Fr. Houghton Lake (Houghton Lal Sr. Paw Paw (Paw Paw) Finit (Northern) Romeo (Romeo) Frankenmuth (Frankenmuth) Frankenmuth (Frankenmuth) Frankenmuth (Frankenmuth)	Name	Po.	Ht.	Wt.	CI.	Hometown (H.S.)
Scott Alferink FB 6-0 208 Fr. Jenison (Jenison) Craig Allen FB 6-0 208 Fr. Iron Mountain (Iron Mountain Cavid Barisco L 6-3 220 Fr. Sterling Hts. (Sterling Hts.) Sterling Hts. (Sterling	Walt Adamczyk	L	6-2	245	Fr.	Detroit (Denby)
Craig Allen		NG	6-1	215	Fr.	Jenison (Jenison)
David Barisco C 6-3 220 Fr. Sterling Hts. (Sterling Hts.)		FB	6-0	208	Fr.	Iron Mountain (Iron Mountain)
Mike Basso		L	6-3	220	Fr.	
Aurt Boals Carry Boilton Carry		NG	5-10	229	Jr.	Birmingham (Groves)
Sury Boitos, LB 5-11 200 Sr. Troy (Seaholm) Similar	Roger Beares	DB	6-0	195	Fr.	Millington (Millington)
Dig		OLB	6-2	195	Fr.	Houghton Lake (Houghton Lake)
John Bonamego				200	Sr.	
Tony Brown TB 5-11 200 Sr. Flint (Northern)		QB	5-9	180	Sr.	Paw Paw (Paw Paw)
Mike Brunner OL 6-3 245 Sr. Romeo (Romeo) Mike Bruns LB 6-3 220 Jr. Frankenmuth (Frankenmuth) Iom Burnor LB 6-0 182 Fr. Bay City (John Glenn) Matt Burns LB 6-1 212 Fr. Caseville (Laker) Steve Carlson DB 5-9 209 Sr. Flushing (Flushing) Jack Carruthers WR 6-2 195 Fr. Caseville (Laker) Brent Case DT 6-3 230 Fr. Lansing (East Lansing) Bar Castle DT 6-3 249 Jr. Royal Oak (Kimball) Joed Churches OL 6-4 250 So. Southfield (St. Agatha) Joe Churches OL 6-3 240 Jr. Advian Mike Cook OL 6-3 240 Jr. Advian Fed Cummings WR 6-0 180 Fr. Montrose (Montrose) Mat Gez Cuttiss		TB	5-11	200	Sr.	
Mike Bruns		OL	6-3	245	Sr.	Romeo (Romeo)
Matt Burns		LB	6-3	220	Jr.	Frankenmuth (Frankenmuth)
Matt Burns	Tom Burnor	LB	6-0	182	Fr.	Bay City (John Glenn)
Steve Carlson		LB	6-1	212	Fr.	Farmington (Catholic Central)
Steve Carlson DB 5-9 209 Sr. Flushing (Flushing) Lack Carruthers WR 6-2 195 Fr. Lansing (East Lansing) Lansing (Catholic Central) Lansin				220	Fr.	
Ack Carruthers						
Marcelle Carruthers QB 5-10 193 So. Lansing (Eastern) Brent Caste DT 6-3 230 Fr. Lansing (Catholic Central) Boen Castle DT 6-3 249 Jr. Royal Oak (Kimball) Boen Castle DB 6-0 190 Jr. Royal Oak (Kimball) Boen Castle DB 6-0 190 Jr. Royal Oak (Kimball) Boen Castle DB 6-0 190 Jr. Warren (Fitzgerald) Boen Cook OL 6-2 235 Jr. Adrian Boen Cook OL 6-2 235 Jr. Adrian Boen Curtiss TE 6-3 220 Jr. Holland (West Ottawa) Boen Curtiss TE 6-3 220 Jr. Holland (West Ottawa) Boen Delectis LB 6-3 220 Jr. Farmington Hills (North Farmington) Boen Delectis LB 6-3 220 Fr. Farmington Harrison)				7000	-	
Serent Case						
Ben Castle						
Dec Churches Dec Churches OL G-4 250 So. Southfield (St. Agatha)						
Doe Churches						
Note Contine						
Mike Cook						
Andrew Culey Fed Cummings WR 6-0 180 Fr.						
Fed Cummings WR 6-0 180 Fr. Montrose (Montrose)						
Ayle Curtiss	The state of the s	14 10 10 10 10 10				
Jum Dargusch						
John DeBoer SE 6-4 185 Sr. Grosse Pointe (South)						
John DeBoer	Jiii Dargason	-	0.11		0	
Defin Deleon	John DeBoer	SF	6-4	185	Sr.	
Down Deleon Dave Deleon						
Dave Delekta Matt Dell'Acqua L 6-3 220 Fr. Farmington (Harrison) Matt Dell'Acqua WH 5-10 175 Fr. Fr. Traverse City (St. Francis) Mike Devlin LB 6-2 217 Fr. Lansing (Sexton) Mike Dillon OL 6-2 235 So. Detroit (DeLaSalle) Alvin Dorrough SS 5-10 175 Fr. Detroit (Kettering) Kevin Egnatuk OLB 6-1 208 Sr. East Lansing (East Lansing) Gon Fillmore QB 6-3 200 Jr. Hope (Sanford-Meridian) Gan Fillmore QB 6-3 200 Jr. Hope (Sanford-Meridian) Barrin Flores L 6-4 240 Fr. Bemus (Chippewa Hills) Dave Flower K 5-11 185 Sr. Bay City (John Glenn) Davin Gebben QB 6-1 180 Fr. Pr. Portage (Central) David Green DL 6-3 250 Fr. Battle Creek (Pennfield) Chris Givens P 6-1 190 Fr. Hancock (Hancock)						
Matt Dell'Acqua WH 5-10 175 Fr. Traverse City (St. Francis) Mike Devlin LB 6-2 217 Fr. Lansing (Sexton) Mike Dillon OL 6-2 235 So. Detroit (DeLaSalle) Alvin Dorrough SS 5-10 175 Fr. Detroit (Kettering) Kevin Egnatuk OLB 6-1 208 Sr. East Lansing (East Lansing) Fony Elliott WH 6-0 180 Jr. Detroit (Finney) Ron Fillmore QB 6-3 200 Jr. Hope (Sanford-Meridian) Parry Fish DB 6-0 180 Fr. Remus (Chippewa Hills) Dar Flower K 5-11 185 Sr. Bay City (John Glenn) Darren Genereau DL 6-3 230 Fr. Portage (Central) Darren Genereau DL 6-3 250 Fr. Battle Creek (Pennfield) Chris Givens P 6-1 190 Fr. Hancock (Hancock) <td></td> <td></td> <td></td> <td></td> <td></td> <td></td>						
Mike Devlin LB 6-2 217 Fr. Lansing (Sexton) Mike Dillon OL 6-2 235 So. Detroit (DeLaSalle) Alvin Dorrough SS 5-10 175 Fr. Detroit (DeLaSalle) Kevin Egnatuk OLB 6-1 208 Sr. East Lansing (East Lansing) Fony Elliott WH 6-0 180 Jr. Detroit (Finney) Ron Fillmore QB 6-3 200 Jr. Hope (Sanford-Meridian) Aarry Fish DB 6-0 180 Fr. Remus (Chippewa Hills) Dan Flores L 6-4 240 Fr. Flint (Hamady) Dave Flower K 5-11 185 Sr. Bay City (John Glenn) John Gebben QB 6-1 180 Fr. Bay City (John Glenn) Doug Geno OL 6-3 230 Fr. Bay City (John Glenn) Chris Givens P 6-1 190 Fr. Battle Creek (Pennfield)						
Mike Dillon						
Alvin Dorrough						
Cevin Egnatuk						
Tony Elliott						
Ron Fillmore						
Darry Fish DB 6-0 180 Fr. Remus (Chippewa Hills)						
Dan Flores L 6-4 240 Fr. Flint (Hamady) Dave Flower K 5-11 185 Sr. Bay City (John Glenn) John Gebben QB 6-1 180 Fr. Portage (Central) Daveren Genereau OL 6-3 230 Fr. Royal Oak (Kimball) Doug Geno OL 6-3 250 Fr. Battle Creek (Pennfield) Chris Givens P 6-1 190 Fr. Hancock (Hancock) Brad Golembieski LB 6-4 230 Fr. Detroit (Catholic Central) Brad Green SS 6-0 180 Fr. Detroit (Catholic Central) Bread Hawk FB 5-11 198 Fr. Grosse Pointe (South) Selut Hawk FB 5-11 198 Fr. Fr. Traverse City (Traverse City) Phil Hendrix FB 5-11 208 So. Flint (Central) Ouncan Hogg OL 6-3 260 So. Mt. Clemens (Mt						
Dave Flower John Gebben K 5-11 185 Sr. Bay City (John Glenn) John Gebben QB 6-1 180 Fr. Portage (Central) Darren Genereau OL 6-3 230 Fr. Boyal Oak (Kimball) Doug Geno OL 6-3 250 Fr. Battle Creek (Pennfield) Chris Givens P 6-1 190 Fr. Hancock (Hancock) Brad Golembieski LB 6-4 230 Fr. Detroit (Catholic Central) David Green SS 6-0 180 Fr. Detroit (Catholic Central) Steve Groulx DB 6-2 205 Fr. Flint (Kearsley) Paul Hawk FB 5-11 198 Fr. Grosse Pointe (South) Mike Hayes L 6-3 245 Fr. Traverse City (Traverse City) Phil Hendrix FB 5-11 208 So. Hint (Central) Duncan Hogg OL 6-3 260 So. Mt. Clemens (Mt. Clemens) Mark Hopkins TE 6-3 220 Fr. Flint (Northwestern) Brian Jeffri						
Description QB G-1 180 Fr. Portage (Central)						
Darren Genereau OL 6-3 230 Fr. Royal Oak (Kimball) Oug Geno OL 6-3 250 Fr. Battle Creek (Pennfield) Chris Givens Brad Golembieski David Green SS 6-0 180 Fr. Jenison (Jenison) Ceteve Groulx DB 6-2 205 Fr. Detroit (Catholic Central) Ceteve Groulx DB 6-2 205 Fr. Flint (Kearsley) Caul Hawk FB 5-11 198 Fr. Grosse Pointe (South) Child Hendrix FB 5-11 208 So. Flint (Central) Councan Hogg OL 6-3 260 So. Mt. Clemens (Mt. Clemens) Mark Hopkins TE 6-3 220 Fr. Flint (Hamady) Melvin Houston Council Fr. Flint (Northwestern) Council Fr. Flint (Northwestern) Council Fr. Flint (Rearsley) Council Fr. Flint (Central) Council Fr. Flint (Rearsley) Council Fr. Flint (Central) Council Fr. Flint (Rearsley) Council Fr. Flint (R						
Doug Geno OL 6-3 250 Fr. Battle Creek (Pennfield) Chris Givens P 6-1 190 Fr. Hancock (Hancock) Brad Golembieski David Green SS 6-0 180 Fr. Detroit (Catholic Central) Chris Givens David Green SS 6-0 180 Fr. Detroit (Catholic Central) Chris Green Chris Green SS 6-2 205 Fr. Flint (Kearsley) Chris Handrix Chris Green Chris Green SS 6-2 205 Fr. Flint (Kearsley) Chris Grosse Pointe (South) Chris Grosse Pointe (South) Chris Green				3 (547)		
Chris Givens						
Brad Golembieski LB 6-4 230 Fr. Jenison (Jenison) David Green SS 6-0 180 Fr. Detroit (Catholic Central) Steve Groulx DB 6-2 205 Fr. Flint (Kearsley) Paul Hawk FB 5-11 198 Fr. Grosse Pointe (South) Mike Hayes L 6-3 245 Fr. Traverse City (Traverse City) Phil Hendrix FB 5-11 208 So. Flint (Central) Duncan Hogg OL 6-3 260 So. Mt. Clemens (Mt. Clemens) Mark Hopkins TE 6-3 220 Fr. Flint (Hamady) Melvin Houston SB 6-0 190 Fr. Flint (Northwestern) Brian Jeffries SS 6-2 195 So. Detroit (Benedictine) Blim Jesko OL 6-1 230 Jr. Sterling Hts. (DeLaSalle)						
David Green SS 6-0 180 Fr. Detroit (Catholic Central) Steve Groulx DB 6-2 205 Fr. Flint (Kearsley) Paul Hawk FB 5-11 198 Fr. Grosse Pointe (South) Mike Hayes L 6-3 245 Fr. Traverse City (Traverse City) Phil Hendrix FB 5-11 208 So. Flint (Central) Duncan Hogg OL 6-3 260 So. Mt. Clemens (Mt. Clemens) Mark Hopkins TE 6-3 220 Fr. Flint (Hamady) Melvin Houston SB 6-0 190 Fr. Flint (Northwestern) Brian Jeffries SS 6-2 195 So. Detroit (Benedictine) Ilim Jesko OL 6-1 230 Jr. Sterling Hts. (DeLaSalle)						
Steve Groulx Paul Hawk FB 5-11 198 Fr. Phil Hendrix Puncan Hogg Mark Hopkins FE 6-3 260 So. Mt. Clemens (Mt. Clemens) FI 6-3 200 Fr. Phil Hendrix FB 5-11 208 So. Mt. Clemens (Mt. Clemens) FI 6-3 220 Fr. Flint (Hamady) FI Find (Northwestern) FI Find (Northwestern) FI Find (Northwestern) FI Find (Sendictine) FI Sterling Hts. (DeLaSalle)						
Paul Hawk FB 5-11 198 Fr. Grosse Pointe (South) Mike Hayes L 6-3 245 Fr. Traverse City (Traverse City) Phil Hendrix FB 5-11 208 So. Flint (Central) Duncan Hogg OL 6-3 260 So. Mt. Clemens (Mt. Clemens) Mark Hopkins TE 6-3 220 Fr. Flint (Hamady) Melvin Houston SB 6-0 190 Fr. Flint (Northwestern) Brian Jeffries SS 6-2 195 So. Detroit (Benedictine) Jim Jesko OL 6-1 230 Jr. Sterling Hts. (DeLaSalle)						
Mike Hayes Phil Hendrix FB 5-11 208 So. Flint (Central) Duncan Hogg OL 6-3 260 So. Mt. Clemens (Mt. Clemens) Mark Hopkins TE 6-3 220 Fr. Flint (Hamady) Melvin Houston SB 6-0 190 Fr. Flint (Northwestern) Brian Jeffries SS 6-2 195 So. Detroit (Benedictine) Jim Jesko OL 6-1 230 Jr. Sterling Hts. (DeLaSalle)						
Phil Hendrix		1				
Duncan Hogg OL 6-3 260 So. Mt. Clemens (Mt. Clemens) Mark Hopkins TE 6-3 220 Fr. Flint (Hamady) Melvin Houston SB 6-0 190 Fr. Flint (Northwestern) Brian Jeffries SS 6-2 195 So. Detroit (Benedictine) Jim Jesko OL 6-1 230 Jr. Sterling Hts. (DeLaSalle)	Ohil Hondriv					
Mark Hopkins TE 6-3 220 Fr. Flint (Hamady) Melvin Houston SB 6-0 190 Fr. Flint (Northwestern) Brian Jeffries SS 6-2 195 So. Detroit (Benedictine) Jim Jesko OL 6-1 230 Jr. Sterling Hts. (DeLaSalle)						
Melvin Houston SB 6-0 190 Fr. Flint (Northwestern) Brian Jeffries SS 6-2 195 So. Detroit (Benedictine) Jim Jesko OL 6-1 230 Jr. Sterling Hts. (DeLaSalle)						
Brian Jeffries SS 6-2 195 So. Detroit (Benedictine) Jim Jesko OL 6-1 230 Jr. Sterling Hts. (DeLaSalle)						
Jim Jesko OL 6-1 230 Jr. Sterling Hts. (DeLaSalle)						
VICK JOHNSON DI 6-1 235 Jr. HON MOUNTAIN (HON MOUNTAIN						
	VICK Johnson	וט	0-1	233	JI.	non wountain (non wountain)

Name	Po.	Ht.	Wt.	CI.	Hometown (H.S.)
lark Jones	QB	5-11	175	Fr.	South Haven (South Haven)
oe Kellogg	FS	6-2	195	So.	Sterling Hts. (Stevenson)
arl Kloosterman	DB	6-2	200	Sr.	Lowell (Lowell)
evin Kolcheff	SC	6-3	210	Sr.	Trenton (Trenton)
huck Lark	OL	6-1	255	Jr.	Wyoming (Lee)
irk Lavengood	DB	5-10	190	Jr.	Charlotte (Olivet)
landy Levels	QB	6-2	200	Fr.	Flint (Central)
Irian Lint	TB	5-11	180	Fr.	Blanchard (Montabella)
ance Loughman	K	5-10	175	So.	Gull Lake
latt Mahacek	QB	6-3	195	Fr.	Grand Rapids (Northview)
erry Martin	LB	6-1	185	Fr.	Marcellus
teve McAnelly	OL	6-5	235	Fr.	Troy (Athens)
im McLellan	WS	5-10	192	Fr.	Mancelona
farcus McConnell	SS	5-11	195	So.	Sexton
lajor Metcalf	SB	6-3	190	Jr.	Muskegon (Catholic Central)
d Meyle	NG	6-1	230	Sr.	Grand Rapids (West Catholic)
on Miller	DT	6-3	247	So.	Midland (Midland)
ave Minkel	WS	5-10	175	So.	Remus (Chippewa Hills)
rian Neely	DB	6-0	170	So.	Grass Lake
alph Newland	L	6-4	200	Fr.	St. Joseph (Stevensville)
odd Nowak	FB	6-2	210	Fr.	Gaylord (Gaylord)
an Odykirk	SE	6-1	175	So.	Mt. Pleasant (Mt. Pleasant)
arry Paige	FB	5-9	202	Fr.	Detroit (Cooley)
ete Panelli	OLB	6-1	201	Jr.	Birmingham (Brother Rice)
huck Pellegrini	OL	6-4	255	Fr.	Norway (Norway)
hil Periard	NG	5-9	200	So.	Birch Run (Birch Run)
om Pickard	LS	6-2	195	Fr.	Troy (Troy)
lick Poljan	OL	6-3	245	Jr.	Chelsea (Chelsea)
ohn Rathje	DB	6-0	197	Fr.	Pigeon (Laker)
leorge Ricumstrict	LB	6-0	225	Fr.	Detroit (Northwestern)
onald Riley	RB	5-10	195	Fr.	Grand Rapids (Union)
ance Rison	TB	5-10	175	Fr.	Flint (Beecher)
loug Roberts	P	6-1	195	Jr.	Allendale (Allendale)
urand Robertson	SC	6-2	199	Fr.	Detroit (Kettering)
teve Rodriguez	RB	6-2	190	Fr.	Riverview (Riverview)
like Ryan	OLB	6-2	214	So.	Linden (Linden)
im Scott	TE	6-3	220	Fr.	Pontia (Brother Rice)
ick Sellers	LB	6-0	225	Fr.	Remus (Chippewa Hills)
ony Sellers	SE	6-3	190	Jr.	Lansing (Everett)
like Sheets	OL	6-1	250	Fr.	Benzie Central
hris Siegle	DB	5-11	185	So.	Dearborn Hts. (Divine Child)
lenn Sievert	TE	6-3	225	Sr.	Detroit (Catholic Central)
oe Sklenar	OLB	6-3	215	Fr.	Muskegon (Catholic Central)
teve Sklenar	OLB	6-4	212	Sr.	Muskegon (Catholic Central)
rian Smallbone	OL	6-7	260	Fr.	Dowagiac (Dowagiac)
oug Springborn	OLB	6-0	192	Fr.	Utica Eisenhower
ob Stebbins	TE	6-4	217	So.	Livonia (Franklin)
oland Stevens	SB	5-10	165	Jr.	Detroit (Northern)
odney Stevenson	TB	5-8	186	Fr.	Holland (West Ottawa)
an Thelen	DT	6-2	231	Jr.	Pewamo (Pewamo-Westphalia
an Toigo	L	6-3	230	Fr.	Lincoln Park (Lincoln Park)
ave Whitaker	RB	6-1	195	Fr.	Detroit (Henry Ford)
arin White	DT	6-3	230	Fr.	Grayling (Grayling)
lint Wilkerson	TB	5-10	181	So.	Oscoda (Oscoda)
rian Williams	OL	6-6	280	Jr.	Haslett (Haslett)
hris Wise	LB	6-1	215	So.	Hudsonville (Hudsonville)
loward Young	DB	5-11	170	So.	Flint (Beecher)
hil Zielinski	OLB	6-3	217	So.	Corunna (Corunna)

3



Location: Ypsilanti, Michigan 48197 Enrollment: 20.127 Nickname: Hurons Colors: Dark Green and White Stadium: Rynearson Head Football Coach: Jim Harkema Office Phone: (313) 487-2160 Basic Offensive Formation: Pro-I Basic Defensive Formation: College 4-3 Sports Info. Director: Jim Streeter Office Phone: (313) 487-4400 Home Phone: (313) 485-3221 Assistant SID: TBA



President

John Porter





Representative George Linn

Athletic Director **Paul Shoults**

1985 Eastern Michigan Schedule

Date	Opponent	Time	1984 Score	Series Record
September 7	YOUNGSTOWN STATE	7:30 EDT	31-7 YSU	5-2-0 YSU
September 21	at Akron	7:00 EDT	DNP	8-4-0 UA
September 28	at Kent State*	1:00 EDT	20-18 EMU	7-3-0 KSU
October 5	TOLEDO*	7:30 EDT	17-7 UT	9-3-0 UT
October 12	BOWLING GREEN*	7:30 EDT	35-27 BG	12-7-1 BG
October 19	at Ohio*	1:30 EDT	16-13 OU	8-1-0 OU
October 26	at Central Michigan*	1:00 EDT	16-16 Tie	39-19-5 CMU
November 2	at Ball State*	1:30 EST	17-10 BSU	15-9-2 BSU
November 9	NORTHERN ILLINOIS*	7:30 EST	10-10 Tie	12-10-2 NIU
November 16	MIAMI*	7:30 EST	23-0 MU	5-0-0 MU
November 23	at Western Michigan*	1:00 EST	24-14 EMU	11-7-2 WMU

Ferretti Makes Impression

Mario Ferretti is an image-breaker. No, better make that an image-DESTROYER.

*MAC Game

When a field goal is attempted anywhere that football is played, the mind's eye conjures up a vision of a small, slender athlete heading for the gridiron to "kick a touchdown." A 5-foot-8, 145-pounder to boot the ball long and straight for three points.

Well, not true at Eastern Michigan. When the Hurons are in need of a quick three points, out comes a player that could pass for an offensive guard or maybe a defensive tackle

Mario Ferretti, all 6-foot-1 and 220 pounds of kicker is the man that EMU head coach Jim Harkema calls upon for instant offense and although Ferretti has played just 10 games for the Hurons, he has proven to be an invaluable offensive force.

Mario booted a 35-yard field goal.



his third of the game, with just 0:02 left in the game to help Eastern tie a heavily favored Central Michigan squad, 16-16, last October in EMU's Rynearson Stadium.

"That game-winning field goal against Central meant a lot to me because it showed people that the Eastern football team was for real,"

Ferretti said. "There was a lot of pressure but I just tried to relax and not overkick it. I knew as soon as I hit it that it was good. Bob (holder Bob Hirschmann) and I looked at each other and smiled.'

Ferretti made a lot of the Huron faithful smile in 1984 by making 11 of 15 field goal attempts, including a 48-yarder against Ball State which ranks as the second-longest in EMU history. He also connected on 15 of 16 extra point kicks in '84. A transfer from Northern Michigan, Ferretti was named second-team All-Mid-American Conference by the league's football coaches.

Northern's loss was Eastern's gain and with one season of eligibility remaining, Ferretti will boot himself to the top of all of the EMU kicking records.

And hopefully boot the Hurons to the top of the MAC football ladder.

Head Coach Jim Harkema

(Kalamazoo '64) 3rd Year at Eastern Michigan

		All Games				MAC Games			nes
Year	School	W	L	Т	PCT.	W	L	Т	PCT.
1973-82	Grand Valley	68	29	1	.699				
1983	Eastern Michigan	1	10	0	.091	0	9	0	.000
1984	Eastern Michigan	2	7	2	.273	2	5	2	.333
	TOTALS	71	46	3	.604	2	14	0	.125



Jim Harkema

Assistant Coaches: Greg Satanski (Assistant Head Coach/Defensive Coordinator), Doug Babcock (Receivers), Tom DePuit (Down Linemen), Ken Palmateer (Secondary), Bruce Zylstra (Offensive Line), Bob Williams (Offensive Backs), Ted Daisher (Linebackers)

Quoting Coach Harkema: "We have the chance to have the best kicking game in the conference. Mario Ferretti could be the best field goal kicker, and Bob Hirschmann has the potential to be a top punter. We feel we have some good front-line people on both offense and defense, but we are shallow at most positions. We cannot afford many injuries if we are to be as successful as we think we can be this season."

1985 Eastern Michigan Pre-Season Depth Chart

32 Lettermen Returning, 20 Lettermen Lost 6 Starters Returning on Offense, 8 Starters Returning on Defense Returning Starters in ALL CAPS

Offense

	Offense		Defense
Pos.	First Team, Second Team (Starter Lost)	Pos.	First Team, Second Team (Starter Lost)
SE	MARCUS MATHEWS, Glen Williams	DE	ROBERT COPPRUE, Jamie Brooks
OT.	DALE BOONE, Ron Wendt	DT	Mike Ochadleus, Mike Burns (Derrick
OG	Kevin Cooney, Rick Nielsen (Richard		Whitehead)
	Bitzer)	DT	MARK PETERSON, David Milavickas
С	BRETT PETERSMARK	DE	Steve Lewis, Eric Miller (Jeff Pierzynski)
OG	BRIAN CLOUSE	ILB	Tom Kiefer, Hollie Walker (Jim Durham)
ОТ	Evan Hicks, Eric Waltersdorf (Mike Smith)	ILB	MATT FINLAY, Scott Jurek
TE	TOM REDILLA, Steve Nofs	OLB	JOE PALKA
QB	ROBERT GORDON, Ron Adams	SS	MIKE SKIVER, Robert Thompson
TB	GARY PATTON, Todd White (Derron	DHB	JERRY CLAYTON, Keith King
	Vernon)	DHB	DERRICK HOLMES, Tom Menard
FB	Paul Haddix, Jimmie Johnson (Jerry	FS	ANTHONY FIELDS, Donovan Powell
47	Gaydash)	Р	BOB HIRSCHMANN
FL	Bobby Anderson, Glen Williams (Derrin		

1984 Huron Results 2-7-2 Overall, 2-5-2 MAC (T-8th)

Powell)

PK MARIO FERRETTI

7 at Youngstown State	31	11,821
17 at Marshall	24	14,459
13 OHIO	16	20,076
27 at Bowling Green	35	13,010
16 CENTRAL MICHIGAN	16	21,245
10 at Northern Illinois	10	26,685
7 at Toledo	17	20,440
10 BALL STATE	17	19,417
20 KENT STATE	18	17,191
0 at Miami	23	23,268
24 WESTERN MICHIGAN	14	17,069

1984 EMU Individual Leaders

Returner	rs In	ALL	CAP	S		
Rushing			Att.	Yds.	YPP	TD
GARY PATTON			103	566	5.5	2
Derron Vernon			115	565	4.9	1
Jerry Gaydash			94	413	4.4	2
Passing	Att.	Comp	. Int.	Yds.	Pct.	TD
ROBERT GORDON	189	89	8	949	.471	5
RON ADAMS	35	15	2	258	.429	2
Receiving	Cato	ches	Yds.	YP	С	TD
MARCUS MATHEWS	1	9	251	13.	2	1
Derrin Powell	1	6	261	16.	3	3
Derron Vernon	1	4	75	5.	4	0

Rynearson Stadium

Capacity: 19,000 Opened: 1969 Surface: Grass

Single Game Attendance:

21,245 vs. Central Michigan, 1984 Season Attendance: 94,998 in 1984

Named For: Elton J. Rynearson, EMU's football coach from 1919-48. Record: 114-68-16



1985 Eastern Michigan Football Roster

1000		·u	0	. •	
Name	Po.	Ht.	Wt.	CI.	Hometown (H.S.)
10 Ron Adams*	QB	6-0	180	So.	Taylor (Center)
26 Juan Allen	DB	6-4	180	Fr.	Toledo, OH (Libbey)
87 Bobby Anderson**	WR	6-2	165	Sr.	Detroit (Cooley)
99 Joel Bates*	TE	6-3	200	So.	Port Huron (Marysville)
45 Keith Bertram	LB	6-0	186	Fr.	Centerville, OH
76 Dale Boone***	OT	6-3	260	Sr.	Westland (John Glenn)
51 Jamie Brooks*	DT	6-1	215	Jr.	Detroit (Osborn)
64 Roger Brouse	LB	6-1	205	Fr.	Monroe
85 Jim Brown	TE	6-5	205	Fr.	Toledo, OH (Libbey)
66 Mike Burns*	DT	6-4	220	So.	Sterling Hts. (Henry Ford II)
44 Louie Cafazzo	LB	6-3	210	Fr.	Hamilton, ONT (Jean DeBreuf)
82 Brian Carter	WR	5-11	180	Fr.	Dayton, OH (Meadowdale)
12 Jerry Clayton**	DB	6-0	195	Jr.	Detroit (Cooley)
68 Brian Clouse*	OG	6-3	235	So.	Lake Orion
55 Jim Colosimo	OL	6-1	240	Fr.	Southfield (Birmingham
oo ann coloonilo	-		_ ,0		Brother Rice)
65 Kevin Cooney	OG	6-2	255	Jr.	Melrose Park, IL (Proviso West)
90 Robert Copprue***	DE	6-2	220	Sr.	Portage (Northern)
5 Steve Coulter***	QB	6-2	198	Sr.	Sterling Hts. (Stevenson)
96 Jeff Croonen	LB	6-3	205	Fr.	Hamilton, ONT (Westmount S.S.)
69 Robert DeRosa	OG	6-2	260	Fr.	Hamilton, ONT (Cathedral
09 Hobert Deriosa	ou	0-2	200		Catholic)
95 Russ Donelson	DE	6-3	198	Fr.	Dearborn (Fordson)
81 Rob Drabicki	WR	5-8	179	Fr.	Livonia (Franklin)
80 E.J. Early***	TE	6-1	200	Sr.	Columbus, OH (Upper
oo L.o. Larry	-			0	Arlington)
4 Vince Enright	QB	6-3	180	Fr.	Farmington Hills (Farmington
•					Harrison)
9 Mario Ferretti*	K	6-1	220	Sr.	North Muskegon
48 Anthony Fields**	DB	6-1	180	Jr.	Detroit (Northwestern)
47 Matt Finlay**	LB	6-2	225	Jr.	Mississauga, ONT (Lorne Park)
22 Bob Foster	TB	6-0	180	Fr.	Kentwood (G.R. Catholic
					Central)
2 Curtis Garrett	TB	6-0	210	Fr.	Detroit (Chadsey)
1 Robert Gordon***	QB	6-0	185	Sr.	Detroit (Cooley)
40 Paul Haddix***	FB	5-10	200	Sr.	Monroe (Monroe Catholic
					Central)
50 Mike Haynes	OL	6-2	225	Fr.	Jackson (Lumen Christi)
63 Frank Helmstetter	OT	6-7	235	Fr.	Rochester (Adams)
21 Tim Henneghan	K	5-10	193	Fr.	Warren (Bishop Gallagher)
97 Cliff Hicks	WR	5-10	180	Fr.	Detroit (Cooley)
71 Evans Hicks*	OT	6-2	275	So.	Detroit (Kettering)
46 Bob Hirschmann***	K	5-9	165	Sr.	Utica (Henry Ford II)
27 Derrick Holmes*	DB	5-11	170	Sr.	Ypsilanti
3 Jimmie Johnson	TB	6-1	191	Fr.	Detroit (Northern)
39 Scott Jurek	LB	6-1	215	Fr.	Plymouth (Salem)
49 Tom Kiefer*	LB	6-2	220	So.	Hillsboro, OH
78 Chris Killop	DT	6-2	230	Fr.	Warren (Cousino)
15 Keith King	DB	5-9	170	Fr.	Detroit (Northern)
79 Matt Klassa	OT	6-5	220	Fr.	Dearborn (Edsel Ford)
54 Bill Kupp	DT	6-4	220	Fr.	Bloomfield Hills (Lahser)
O TOM Mapp		-			Discillation (Lancos)

6-0

225

84 John Legardy

*Denotes varsity letters won

Name	Po.	Ht.	Wt.	CI.	Hometown, (H.S.)
93 Marcus Mathews**	WR	6-0	180	Jr.	Detroit (Cooley)
59 Mark McHugh	OL	6-1	230	Fr.	Youngstown, OH (Boardman)
61 David McIntosh	DT	6-2	210	So.	Inkster (Dearborn Hts.
	= "	36			Robichaud)
6 Tom Menard	DB	6-0	180	Fr.	Union Lake (Walled Lake Central
36 David Milavickas	LB	6-2	225	Jr.	Hickory Hills, IL (A.A. Stagg)
35 Eric Miller*	DE	6-2	212	So.	East Detroit
19 Lenny Moore	FB	6-0	180	Fr.	Detroit (Central)
94 Nate Moore	WR	6-1	163	Fr.	Detroit (Western)
25 Dean Nessen	DB	6-0	190	Fr.	Union Lake (Walled Lake Centra
62 Rick Nielsen	OG	6-3	235	Jr.	Okemos (East Lansing)
86 Steve Nofs*	TE	6-4	220	So.	Marysville
72 Mike Ochadleus**	DT	6-2	250	Jr.	St. Clair Shores (Lakeview)
74 Dave Ostrander	DT	6-3	215	Fr.	Troy
37 Rick Paler	FB	6-2	205	So.	Northville (Redford Catholic
					Central)
41 Joe Palka*	LB	5-10	200	Jr.	Temperance, MI (Toledo, OH Central Catholic)
43 Steve Palmateer	FB	6-0	200	Fr.	Marysville
34 Gary Patton*	TB	5-9	178	So.	Lorain, OH (Admiral King)
75 Jeff Peltier	DT	6-1	235	Fr.	Mt. Clemens
60 Brett Petersmark*	C	6-3	260	Jr.	Farmington (Redford Catholic
oo Brett i eteroman		••	200	01.	Central)
91 James Peterson	DE	6-3	205	Fr.	Dayton, OH (Meadowdale)
73 Mark Peterson*	DT	6-1	235	Sr.	Glen Ellyn, IL (Glenbard East)
11 Donovan Powell	DB	6-0	190	Jr.	Detroit (Kettering)
83 Tom Redilla*	TE	6-2	220	Jr.	Redford (Redford Union)
24 Tony Reed	DB	6-3	180	Jr.	Hudson, OH (Walsh Jesuit)
30 David Rincher	WR	5-8	178	Fr.	Ann Arbor (Gabriel Richard)
33 Mike Row	FB	6-3	215	Fr.	Oregon, OH (Toledo Clay)
13 Lynn Sanders	DB	5-11	185	Fr.	Detroit (Central)
28 Gene Simmons	DB	5-8	165	Fr.	Fremont, OH (Fremont Ross)
16 Mike Skiver**	DB	6-1	195	Jr.	Livonia (St. Agatha)
70 Phil Solatka	DT	6-4	260	So.	Blue Island, IL (Eisenhower)
18 Vernon Stewart	DB	6-0	185	Jr.	Detroit (Mumford)
67 Troy Sturt	DT	6-2	210	Fr.	Toledo, OH (Sylvania Southview)
17 Tom Sullivan	QB	6-1	190	Fr.	Jackson (Lumen Christi)
14 Robert Thompson**	DB	6-2	185	Sr.	Mt. Clemens
88 Rodney Tilley	WR	6-2	180	Fr.	Detroit (Chadsey)
52 Eric Towe	OL	6-5	220	Fr.	Dearborn (Edsel Ford)
7 Don Vesling*	QB/K		195	So.	Grafton, OH (Midview)
8 Sam Villa	DB	6-2	185	Sr.	Belleville
92 Holley Walker	LB	6-3	210	Fr.	Detroit (Central)
57 Eric Waltersdorf	OT	6-5	245	So.	Lansing (Waverly)
58 Ron Wendt*	OT	6-6	235	Jr.	Livonia (Redford Catholic
oo non wendt	0,	00	200	01.	Central)
20 Todd White	TB	5-10	185	So.	Three Rivers
89 Glen Williams	WR	6-3	175	Fr.	Southfield
53 Mark Williams	OL	6-2	225	Fr.	Highland Park
77 Jeff Wray	OT	6-4	261	So.	Kalamazoo (Loy Norrix)
98 Scott Wyka	LB	6-3	198	Fr.	Dearborn (Edsel Ford)

Kent State



Location: Kent, Ohio 44242
Enrollment: 20,000
Nickname: Golden Flashes
Colors: Navy Blue and Gold
Stadium: Dix
Head Football Coach: Dick Scesniak
Office Phone: (216) 672-3350
Basic Offensive Formation: I
Basic Defensive Formation: Pro 4-3
Sports Info. Director: Terry Barnard
Office Phone: (216) 672-2110
Home Phone: (216) 626-2268
Assistant SID: Tom Bochenek
Home Phone: (216) 673-8108



President Michael Schwartz



Faculty Representative Tom Barber



Director Paul Amodio

1985 Kent State Schedule

Date	Opponent	Time	1984 Score	Series Record
September 14	at Akron	7:00 EDT	24-17 KSU	13-13-2
September 21	at Syracuse	7:30 EDT	DNP	1-1-0
September 28	EASTERN MICHIGAN*	1:00 EDT	20-18 EMU	7-3-0 KSU
October 5	at Central Michigan*	1:00 EDT	14-10 CMU	9-5-0 CMU
October 12	TEXAS-EL PASO	1:00 EDT	DNP	First Meeting
October 19	BALL STATE*	1:00 EDT	15-10 KSU	5-3-0 BSU
October 26	at Bowling Green*	1:30 EDT	27-10 BG	35-12-6 BG
November 2	OHIO*	1:00 EST	19-7 KSU	23-13-1 OU
November 9	at Miami*	1:30 EST	19-3 MU	26-6-0 MU
November 16	WESTERN MICHIGAN*	1:00 EST	13-9 WMU	18-15-1 WMU
November 23	at Toledo*	7:30 EST	17-6 KSU	17-14-0 KSU
*MAC Game				

Versatile Nix Fills Many Roles

In this day and age of specialists in football, Kent State University's Derrick Nix is a rarity—he's a jack of all trades, one who can't be defined by a specific position, and one who just gets the job(s) done.

For the record, Nix is a running back, a position he played better last year (720 yards rushing) than any KSU running back since Art Best ran for 1,040 yards in 1976.

But Nix is the prototype all purpose back. Do you need a pass receiver? He was third on the team in receptions with 30 in 1984.

How about a kick and/or punt return specialist. Nix averaged a steady 7.3 yards on punt returns and nearly 16 yards per kickoff return.

Nix's all around talents have earned him national recognition. As



a sophomore in 1984, the 5-9, 198-pound Lorain native ranked 24th in the nation in all purpose run-

ning, averaging 116.3 yards per game to rank fifth among Mid-American Conference players.

Just what makes Nix click as an all purpose talent?

"He's just a darn good athlete," said Kent State Coach Dick Scesniak. "He's versatile—he can run, catch a pass, return kicks and punts—that's a lot packaged in one guy.

"When you lose him, you lose four positions on the field. He's an intelligent guy and his worth is well documented when you look at the statistics."

The 1984 season was a rewarding and busy one for Derrick Nix who received a big reward from the league coaches when he was selected to the All-MAC Second Team.

22

Detroit (Chadsey)

Head Coach Dick Scesniak

(Iowa State '63) 3rd Year at Kent State

		All Games				MAC Games			
Year	School	W	L	T	PCT.	W	L	T	PCT
1983	Kent State	1	10	0	.091	1	8	0	.111
1984	Kent State	4	7	0	.364	3	6	0	.333
	TOTALS	5	17	0	.227	4	14	0	.222



Dick Scesniak

Assistant Coaches: Vic Adamle (Wide Receivers), Mitch Browning (Offensive Coordinator), Bob Fello (Defensive Line), Jim Fox (Defensive Coordinator), Ken Long (Offensive Line), Marshall Richards (Inside Linebackers), Pat George (Outside Linebackers), Jeff Smith (Offensive Line), Dave Warner (Running Backs)

Quoting Coach Scesniak: "On the surface, our defensive front seven and offensive line should be strengths because of the experience there, but it doesn't always work out that way. Our program growth is another strength. We have concern about many positions—defensive back, running back, wide receiver—but our greatest concern is in the kicking game where we have to replace Tony DeLeone, our punter and placekicker last season."

1985 Kent State Pre-Season Depth Chart

34 Lettermen Returning, 14 Lettermen Lost 6 Starters Returning on Offense, 6 Starters Returning on Defense Returning Starters in ALL CAPS

Offense

Pos.	First Team, Second Team (Starter Lost)
SE	Eric Dye, Tony Paci (Ken Hughes)
LT	MAURICE ELDRIDGE, Stefan Craig
LG	Tom Zullo, DAVE MACRI
C	BILL BERNARD, Chip Curtis
RG	ANDY CREGAN, Brien Naylon
RT	ROGER WEBER, Bob McMullen
TE	Mike Rodich, Scott Eckles (Joe Rucky)
QB	Steve Poth, Tim Phillips (Stu Rayburn)
TB	DERRICK NIX, Claude Vera
FB	Robert Goldon, MIKE VIRGIN
FL	Jim Kilbane, Fermin Olivera (Todd
	Feldman)

Defense

Pos.	First Team, Second Team (Starter Lost)
LE	Terry Crawley, Ray Kangas (Randy Hicks)
LT	Jeff Richards, Matt Kinney (Bob Walko)
RT	LEE BULLINGTON, Rod Ferguson
RE	LOUIS JEFFERSON, Mike Percher
LLB	TIM VISCUSO, Paul Stewart
MLB	BERT WEINDER, Rick Taute
RLB	TONY STEPHENS, Mike Laraway
LCB	Scott Henderson, Jamie Howell (Derrick
	Samuels)
RCB	Terry White, Tony Wells
SS	Steve Lyle, Greg Wagner (Greg Powell)
WS	*STUART SIMS, Paul Turner (Kyle Walton)
P	Rick Taute (Tony DeLeone)
*Star	rted at CB in 1984

1984 Golden Flash Results

	4-7 Overall, 3-6 MAC (T-8th)						
24	AKRON	17	17,124				
0	at Kentucky	42	56,402				
10	at Northern Illinois	24	23,712				
10	CENTRAL MICHIGAN	14	17,423				
3	MIAMI	19	16,100				
15	at Ball State	10	9,404				
19	at Ohio	7	18,437				
17	TOLEDO	7	18,437				
18	at Eastern Michigan	20	17,191				
9	at Western Michigan	13	6,825				
10	BOWLING GREEN	27	15,436				

1984 KSU Individual Leaders

Returners	In AL	L CAPS
-----------	-------	--------

Rushing			Att.	Yds.	YPP	TD
DERRICK NIX			212	720	3.4	5
MIKE VIRGIN			75	273	3.6	3
ROBERT GOLDEN			48	196	4.1	1
Passing	Att.	Comp.	Int.	Yds.	Pct.	TD
Stu Rayburn	266	125	15	1381	.469	0
TIM PHILLIPS	40	22	1	266	.550	0
Receiving	Cato	ches	Yds.	YP	C	TD
Ken Hughes	4	0	621	15	.5	0
Joe Rucky	3	1	241	7	.8	0
DERRICK NIX	3	0	293	9	.8	0

Dix Stadium

Capacity: 30,502 Opened: 1969 Surface: Grass

Single Game Attendance: 27,363 vs. Miami, 11/10/73 Season Attendance: 84,520 in 1984

Named For: Robert C. Dix, a member of the Kent

State Board of Trustees for more than

three decades.



1985 Kent State Football Roster

Name	Po.	Ht.	Wt.	CI.	Hometown (H.S.)
76 Dan Alspach	L	6-4	225	Fr.	Wellington (Wellington)
83 Fred Altsman	TE	6-3	208	Fr.	Fombell, PA (Riverside)
10 Anthony Auliso	DB	6-1	180	Fr.	Warren (John F. Kennedy)
David Bateman	LB	6-3	200	Fr.	Glassboro, NJ (Glassboro)
68 Jim Bell	L	6-6	230	Fr.	Warren (Harding)
63 Bill Bernard***	OC	6-2	245	Sr.	Caledonia, NY (Memford)
60 Todd Blake*	OG	6-0	214	So.	Orrville (Orrville)
Matt Brown	LB	6-0	205	So.	Alliance (Alliance)
34 Bill Bullington*	DT	6-3	218	Sr.	Brunswick (Brunswick)
72 Lee Bullington***	DT	6-5	250	Sr.	Brunswick (Brunswick)
87 Dan Chambers*	DE	6-0	237	Jr.	Cleveland (St. Joseph)
86 Ken Clements	WR	6-0	175	Fr.	Middletown (Middletown)
74 Chad Coffman	L	6-6	230	Fr.	Grafton (Midview)
52 Stefan Craig**	OT	6-3	239	Jr.	Columbia, MO (Hickman)
98 Terry Crawley*	DE	6-1	221	So.	Garfield Hts. (St. Joseph)
33 John Crea	TE	6-3	220	Fr.	Youngstown (Hubbard)
3 Andy Cregan***	OB	6-1	244	Sr.	
			195	Fr.	Euclid (St. Joseph)
11 Mark Cunningham		6-5			Tiffin (Columbian)
58 Chip Curtis	OC	6-2	230	Fr.	Brecksville (Brecksville)
13 John D'Apolito	QB	5-11	170	Fr.	Youngstown (Cardinal
				_	Mooney)
39 Dan Drummond	L	6-2	225	Fr.	Medina (Medina)
5 Eric Dye*	SE	6-0	174	So.	Garfield Hts. (Trinity)
39 Greg Dykes	WR	6-2	180	Fr.	Cleveland (Glenville)
32 Scott Eckles*	TE	6-3	203	So.	Pickerington (Pickerington)
78 Maurice					
Eldridge***	OT	6-4	251	Sr.	Buffalo, NY (Grover Cleveland)
6 Rod Ferguson*	DT	5-10	258	Jr.	Columbus (Northland)
10 Eric Flonnoy	DE	6-2	221	Fr.	Cleveland (South)
2 Reggie Franklin	FL	5-9	179	Jr.	Wellsville (Wellsville)
25 Robert Golden*	RB	6-0	219	So.	Macedonia (Nordonia)
31 Ed Greitzer	TE	6-3	218	Fr.	Warren (John F. Kennedy)
7 Scott Henderson*	DB	5-8	167	Sr.	
					Uniontown, PA (Uniontown Area)
24 Jamie Howell	DB	6-2	175	Fr.	Massillon (Perry)
3 Mike Hunter	RB	5-11	205	Fr.	Huntsburg (Burton Berkshire)
2 Louis Jefferson***	DE	6-2	220	Sr.	Cleveland (John Marshall)
1 Ray Kangas	DL	6-6	222	Fr.	Ashtabula (Harbor)
7 Dave Keller	DE	6-4	215	Fr.	Edgewood, KY (Covington
					Catholic)
37 Todd Kelley	RB	6-0	180	Fr.	Steubenville (Steubenville)
9 Kevin Kels	DB	6-0	175	Fr.	Wilkinsburg, PA (Central
					Catholic)
9 Jim Kilbane***	FL	5-10	184	Sr.	Brecksville (Brecksville)
Todd Kinder	WR	6-3	180	Fr.	Bellaire (Bellaire)
55 Matt Kinney	DT	6-0	232	Jr.	Cleveland (John Marshall)
7 Mike Laraway	LB	6-0	226	Fr.	Westlake (Westlake)
	L	6-3		Fr.	
7 David Lewis			240	Fr.	Newton Falls (Newton Falls)
3 Andy Logan 2 Steve Lyle**	DB DB	6-1	180 194	Jr.	North Canton (Hoover) Youngstown (Rayen)

I	Name	Po.	Ht.	Wt.	C
	61 Dave Macri** 51 Tom McCardle 71 Bob McMullen 64 Tony McTurner 20 J.R. McVicker 18 Ray Melchiori 54 Bernard Nash** 55 Brien Naylon 7 Jim Nimtz 21 Derrick Nix** 84 Fermin Olivera 42 Tony Paci 70 Mike Paschall 57 Jon Patton** 94 Bob Peden 50 Mike Percher** 8 Tim Phillips Steve Pike 15 Steve Poth 36 Dave Rastoka 30 Johnnie Ray 14 John Reitz 56 Jeff Richards* Charles Roberts 88 Mike Rodich Brian Shanley 45 Van Shelton 28 Stuart Sims* 22 Collin Staples 77 Jeff Stepanik 31 Tony Stephens*	OG L OTO K DB LBB LBB LBB LBB LBB LBB LBB LBB LBB	6-3 6-4 6-5 6-2 6-2 6-2 6-3 6-5 6-1 6-2 6-1 6-2 6-3 6-1 6-2 6-3 6-1 6-2 6-3 6-1 6-2 6-3 6-1 6-2 6-3 6-1 6-1 6-1 6-1 6-1 6-1 6-1 6-1 6-1 6-1	235 230 247 211 165 199 203 221 174 239 210 210 167 214 189 210 167 212 184 195 218 218 218 218 218 218 218 218 218 218	SFFFFF STATE FOR THE STATE STA
	41 Paul Stewart* 32 Rick Taute* 80 Lamar Tidwell*** 6 Eric Timko 29 Shawn Trammel Paul Turner 19 Claude Vera 26 Mike Virgin** 95 Tim Viscuso* 27 Greg Wagner 66 Roger Weber** 92 Bert Weidner* 3 Tony Wells 33 Terry White** 16 Eric Wilkerson 73 Tom Zullo	LB LB TE DB DB RB RB LB DB OT LB DB RB OG	5-11 6-2 6-1 6-2 6-0 6-2 5-11 6-5 6-3 6-1 5-8 6-2	177 217 226 182 180 190 194 223 196 190 257 224 176 178 180 244	Jr Scr Fr Fr Sr Fr Sr Fr Sr Fr Sr Fr Fr Fr Fr Fr Fr Fr Fr Fr Fr Fr Fr Fr

-	oster
	Hometown (H.S.)
	Bay Village (Bay)
	Glen Easton, WV (John Marshal
	Kent (Roosevelt)
	McKeesport, PA (Senior)
	Clinton (Green)
	Kent (Roosevelt)
	Detroit, MI (Cooley)
	North Ridgeville (N. Ridgeville
	Scottsdale, AZ (Scottsdale C.C Lorain (Admiral King)
	Canton (Glen Oak)
	Cleveland (Lakewood St. Edwar
	Rochester, PA (Rochester Area
	Detroit, MI (Osborne)
	Bay Village (Bay)
	Macedonia (Nordonia)
	McKeesport, PA (McKeesport
	Cincinnati (Reading)
	Mogadore (Mogadore)
	Willowick (Lake Catholic)
	Detroit, MI (Osborne)
	Parma (Holy Name)
	Brunswick (Brunswick)
	Columbus (South)
	Aliquippa, PA (Hopewell) Kent (Roosevelt)
	Cincinnati (Colerain)
	Swanton (Swanton)
	Youngstown (Rayen)
	N. Huntingdon, PA (Norwin)
	Newton Falls (Leavittsburg
	LaBrae)
	Bridgeville, PA (South Fayette
	Westerville (North)
	Ecorse, MI (Ecorse)
	Butler, PA (Knoch)
	Dayton (Belmont)
	Massillon (Washington)
	Dayton (Chaminade-Julienne)
	Vermilion (Vermilion)
	Tallmadge (Tallmadge) Canton (Glen Oak)
	Lyndhurst (Brush)
	Eden, NY (Senior)
	Rochester, PA (Rochester Area
	McKees Rocks, PA (Sto Rox)

Miami



Location: Oxford, Ohio 45056 Enrollment: 15,000 Nickname: Redskins Colors: Red and White Stadium: Yager

Home Phone: (513) 523-8709

Home Phone: (513) 523-1602

Assistant SID: Kent Cherrington

Head Football Coach: Tim Rose Office Phone: (513) 529-3319 Basic Offensive Formation: Power I Basic Defensive Formation: Oklahoma Sports Info. Director: Dave Young Office Phone: (513) 529-4327



President Paul Pearson



Representative Harold Jasper



Director Dick Shrider

1985 Miami Schedule

Date	Opponent	Time	1984 Score	Series Record
September 14	at Ball State*	1:30 EST	DNP	4-2-1 MU
September 21	at Bowling Green*	1:30 EDT	41-10 BG	28-11-3 MU
September 28	at Oklahoma State	1:30 CDT	DNP	First Meeting
October 5	OHIO*	1:30 EDT	24-19 OU	34-26-1 MU
October 12	at Toledo*	7:30 EDT	10-7 UT	21-11-0 MU
October 19	WESTERN MICHIGAN*	1:30 EDT	17-13 WMU	33-9-0 MU
October 26	NORTHERN ILLINOIS*	1:30 EDT	20-7 MU	3-2-0 MU
November 2	at Central Michigan*	1:00 EST	10-9 CMU	4-3-0 MU
November 9	KENT STATE*	1:30 EST	19-3 MU	26-6-0 MU
November 16	at Eastern Michigan*	7:30 EST	23-0 MU	5-0-0 MU
November 23	CINCINNATI	1:30 EST	31-26 MU	49-34-6 MU
*MAC Game				

Swarn Is Top Returning Rusher

"My goal is to break Miami's alltime rushing record," states the Redskins' junior tailback George Swarn. "I'm nearly halfway there and Coach Hitchens knows that I am after his mark."

Bob Hitchens, Miami's offensive backfield coach and only the second player to have his jersey #40 retired, established the Redskins' career rushing record with a total of 3,118 yards gained from 1971-73.

Swarn, a 6-0, 201-pounder, rushed for 1,282 yards in 269 carries last year to rank second in the Mid-American Conference and sixth in the nation with an average of 116.5 yards. He now has a two-year total



of 1,549 yards but needs 1,570 to break Hitchens' record

In the opening game of the season last year Swarn used his :10.45 speed in the 100 meters to set a Miami record with a 98-yard touchdown scamper from the line of scrimmage. He ended the game with 239 yards—the second best single-game total in Redskin history.

In addition to being the top returning rusher in the MAC, he is also the #1 all-purpose runner back as he averaged 146.9 yards per game with 187 pass receiving yards and 147 kickoff return yards to go along with his rushing total.

"I would trade my records for a winning season," remarked Swarn. "But we feel that this is the year to prove that the Miami Magic is back!"

Head Coach Tim Rose

(Xavier '63) 3rd Year at Miami

			All (Gam	es		MAC	Gar	nes
Year	School	W	L	T	PCT.	w	L	T	PCT.
1983	Miami	4	7	0	.364	3	5	0	.375
1984	Miami	4	7	0	.364	3	5	0	.375
	TOTALS	8	14	0	.364	6	10	0	.375



Tim Rose

Assistant Coaches: Jay Fry (Linebackers), Dave Hatgas (Defensive Line), Bob Hitchens (Offensive Backs), Kurt Humes (Linebackers), Bob Messaros (Tight Ends and Receivers), Dean Pees (Defensive Coordinator), Rich Spisak (Offensive Coordinator), Mike Watson (Offensive Line)

Quoting Coach Rose: "We have talent and depth at the running back positions this year. We feel our kicking game is excellent. The biggest difference may be in the size and experience of our offensive line. We have made some changes defensively, and we will just have to wait and see if they pay off. We had a young team last year, and we hope the players have matured."

1985 Miami Pre-Season Depth Chart

39 Lettermen Returning, 9 Lettermen Lost 9 Starters Returning on Offense, 7 Starters Returning on Defense Returning Starters in ALL CAPS

Offense

Pos.	First Team, Second Team (Starter Lost)
SE	TOM MURPHY, Mike Marhoffer
LT	BOB SMITH, Matt Kemper
LG	JOHN SCHAEFER, David Ochs
C	Shawn Reilley, Aaron Kromer (Randy
	Sullivan)
RG	Matt Cupito, Tom Schmitt (Eric Bauer)
RT	DAN DALRYMPLE, Curt Jackowski
TE	GLEN HIRSCHFELD, Dave Dauch
QB	AL MARLOW, Terry Morris
TB	GEORGE SWARN, John Caldwell
FB	TOM GRAHAM, Jeff Melton
WB	JACK ARTHUR, Andy Schillinger
PK	GARY GUSSMAN

Defence

	Deleliae
Pos.	First Team, Second Team (Starter Lost)
OLB	PAUL MULLEN, Dave Slankard
LT	ANDREW MARLATT, Steve Schrader
MG	DeMORRIS McDONALD, Mike O'Dea
RT	Mike Turner, Mike Farley (Steve Dailey)
OLB	DAVE BROWN, Marty Kucharek
ILB	Pete Mather, Mark Fenik (Tim Colleran)
ILB	Al Clark, JEFF ANDERSON
DB	SHELDON WHITE, Mark Renicker
DB	Todd Snyder, Maurice Nelson (Steve
	Blazer)
DB	STEVÉ FITZHUGH, Jon Gist
DB	TROY WHITE, Jamie Wilhalm
P	DOUG KOLESAR
	OLB LT MG RT OLB ILB ILB DB DB

1984 Redskin Results

4-7 Overall, 3-5 MAC (Γ-6th)	
13 at Western Michigan	17	12,873
17 at Houston	30	28,750
10 BOWLING GREEN	41	22,136
7 at Washington	53	56,214
19 at Kent State	3	16,100
7 TOLEDO	10	21,395
9 CENTRAL MICHIGAN	10	16,302
20 at Northern Illinois	7	10,200
19 at Ohio	24	15,843
23 EASTERN MICHIGAN	0	23,268
31 at Cincinnati	26	15,211

1984 MU Individual Leaders Returners In ALL CAPS

		Att.	Yds.	YPP	TD
		269	1282	4.8	5
		32	147	4.6	1
		33	144	4.4	1
Att.	Comp.	Int.	Yds.	Pct.	TD
140	77	6	951	.550	5
66	39	4	416	.591	3
Cato	hes	Yds.	YP	C	TD
32	2	492	15	.4	2
30	0	352	11.	.7	2
20	0	187	9.	.4	1
	140 66 Cato	140 77	269 32 33 Att. Comp. Int. 140 77 6 66 39 4 Catches Yds. 32 492 30 352	269 1282 32 147 33 144 Att. Comp. Int. Yds. 140 77 6 951 66 39 4 416 Catches Yds. YP 32 492 15 30 352 11	269 1282 4.8 32 147 4.6 33 144 4.4 Att. Comp. Int. Yds. Pct. 140 77 6 951 .550 66 39 4 416 .591 Catches Yds. YPC 32 492 15.4 30 352 11.7

Yager Stadium

Capacity: 25,183 Opened: 1983 Surface: Grass

Single Game Attendance:

28,230 vs. Western Michigan, 10/1/83 Season Attendance: 128,842 in 1983

Named For: Fred C. Yager, a Miami alumnus and

major benefactor.



1985 Miami University Football Roster

Name	Po.	Ht.	Wt.	CI.	Hometown (H.S.)
54 Jeff Anderson*	ILB	6-1	219	Jr.	Centreville, VA (Chantilly)
25 John Arthur*	WB	5-9	175	Jr.	Archbold
23 Larry Ballew**	DB	5-8	180	Sr.	Cincinnati (Aiken)
74 John Barnett	OT	6-3	268	So.	Dayton (Stebbins)
88 Tim Barrett	SE	6-2	187	So.	Westlake
8 Mike Bates	QB	6-3	180	Fr.	Arroyo Grande, CA (Menio College)
26 Vincent Baylerian	WR	6-1	180	Fr.	Lathrup Village, MI (Brother Rice)
30 Marc Beer	OG	6-3	230	Jr.	Bloomfield Hills, MI (Brother Rice)
91 Rob Bosart	DT	6-3	245	Fr.	Birmingham, MI (Seaholm)
70 Jim Bravis	ОТ	6-5	270	Fr.	Northwest Canton (Canton Timken)
Andy Bresnahan	DB	5-11	175	So.	Williamsville, NY
47 Dave Brown**	OLB	6-3	207	Sr.	Dayton (Patterson)
11 John Caldwell**	TB	5-7	180	Jr.	Columbus (Franklin Hts.)
86 Mike Carlton	TE	6-1	215	So.	Orchard Park, NY
81 Al Clark	ILB	6-0	210	Sr.	Dayton (Kiser)
15 Doug Clark	DB	6-0	165	So.	Hamilton (Badin)
13 Mike Connell	OLB	6-1	195	Jr.	Francesville, IN (North White)
36 Hank Creske	ILB	6-0	208	Fr.	Dublin
61 Matt Cupito**	OG	6-0	255	Sr.	Cincinnati (Elder)
78 Dan Dalrymple**	OT	6-3	283	Jr.	Port Clinton
90 Dave Dauch*	TE	6-3	227	Sr.	Bloomfield Hills, MI (Lahser)
59 Mike Davis*	OLB	6-1	195	So.	Pickerington
53 Ozie Davis	OG	6-0	235	Jr.	Cincinnati (Walnut Hills)
21 Dick Dunlap	DB	5-10	190	Sr.	Oak Park, IL (Fenwick)
64 Lee Engleman	OT	6-4	230	Fr.	Cincinnati (Oak Hills)
55 Mike Farley***	DT	6-1	233	Sr. Sr.	Maumee
56 Mark Fenik*	ILB DB	6-0 6-0	210 190	Sr.	Jackson Akron (Walsh Jesuit)
9 Steve Fitzhugh***		5-9	178	Jr.	
39 Jeff Flagg	TB TE	6-4	195	Fr.	Kettering (Alter) Cincinnati (Roger Bacon)
85 Steve Fumi	OG	6-4	265	Fr.	New Albany, IN
77 Randy Gebhardt 93 Bob Getz	DT	6-1	221	So.	Grove City
34 Jon Gist	DB	5-10	175	So.	Cleveland (St. Joseph)
33 Tom Graham***	FB	5-8	220	Sr.	Lancaster
3 Gary Gussman*	PK	5-9	174	So.	Punta Gorda, FL (Charlotte)
17 Brad Hahn	OLB	6-2	197	Sr.	Westfield Center (Cloverleaf)
95 Neil Hamilton	OLB	6-2	180	So.	Alexandria, VA (Mt. Vernon)
71 Todd Hanson	C	6-4	225	So.	Perrysburg
51 Jeff Happ	ILB	6-0	217	So.	Columbus (Ready)
19 Jim Harnett	DB	6-3	185	Fr.	Kettering (Alter)
84 Glen Hirschfeld***	TE	6-6	225	Sr.	Wapakoneta
14 Gabe Holt	TB	5-9	175	So.	Oxford (Talawanda)
82 Glenn Huffman	TE	6-3	210	Fr.	Indianapolis, IN (Roncalli)
57 Mike Hyzdu	MG	6-2	210	Fr.	Cincinnati (Moeller)
76 Curt Jackowski	OT	6-3	283	So.	Dayton (Carrollton)
97 Jeff Kazusky	DT	6-5	215	Fr.	Chardon
98 Andy Keith	TE	6-3	205	So.	Bethesda, MD (Whitman)
73 Matt Kemper	OT	6-5	283	So.	Kerr (North Gallia)
12 Mike Kircher	WB	6-2	195	So.	Lebanon
92 Doug Kolesar*	P	5-11	180	Jr.	Westlake

*Denotes varsity letters won

Name	Po.	Ht.	Wt.	CI.	Hometown (H.S.)
46 Matt Konn	ILB	6-0	218	So.	Strongsville
52 Aaron Kromer	C	6-5	230	Fr.	Castalia (Margaretta)
94 Marty Kucharek*	OLB	6-2	218	So.	Warren, MI (DeLaSalle)
89 Mike Kusan*	TE	6-4	211	So.	Columbus (Ready)
24 Chip Lantz	DB	5-11	187	Jr.	Lancaster
80 Mike Marhofer*	SE	5-10	173	Jr.	Silverlake (Walsh Jesuit)
	DT	6-5	240	Jr.	Princeton, NJ (Hun)
66 Andrew Marlatt*			210	Sr.	Pickerington
1 Al Marlow*	QB	6-4	215	So.	Cincinnati (Sycamore)
50 Pete Mather	ILB	6-0	228	0.01	Cedarville
49 Jeff Melton*	FB	6-2		Jr. Fr.	
37 Byron Moore	ILB	6-1	208 195	Jr.	Cincinnati (Sycamore) El Cajon, CA (Grossmont JC)
7 Terry Morris	QB	6-1	220	Sr.	Cincinnati (Elder)
28 Paul Mullen***	OLB		172	Jr.	
38 Bernie Mundy	DB	5-10			Cincinnati (Walnut Hills)
83 Tom Murphy**	SE	6-0	182	Sr.	Ann Arbor, MI (Huron)
41 DeMorris	110	00	242	Ca	Conductor (Barking)
McDonald*	MG	6-0	243	So.	Sandusky (Perkins)
21 Maurice Nelson	DB	5-11	180	Fr.	Ft. Wayne, IN (Northrup)
72 Mike O'Dea	MG	6-1	210	Jr.	Arlington, VA (Yorktown)
John			405	0-	Disambald Hills MI / shoot
O'Shaughnessy	ILB	5-10	195	So.	Bloomfield Hills, MI (Lahser)
79 David Ochs	OG	6-3	234	Jr.	Cincinnati (Princeton)
6 Andy Parmater	QB	6-0	186	Jr.	Elkhart, IN (Central)
96 Ron Pleasant	DT	5-10	225	Jr.	Cincinnati (Walnut Hills)
99 Jerry Pronchko	LB	6-1	212	Fr.	Middleburg Hts. (St. Edward)
2 John Ramsey*	WB	5-11	169	Jr.	Ft. Wayne, IN (Snider)
31 Tyron Randolph*	DB	5-10	186	So.	Gaithersburg, MD
60 Shawn Reilly*	C	6-4	240	Jr.	Avon Lake
5 Mark Renicker	DB	5-11	191	Sr.	Fredricktown
10 Todd Rollins**	QB	5-10	173	Sr.	Zanesville
65 John Schaefer*	OG	6-1	246	So.	Centerville
27 Andy Schillinger*	WB	6-1	185	Jr.	Avon Lake
63 Tom Schmitt	OG	6-3	255	Jr.	West Chester (Brush)
75 Steve Schrader	DT	6-7	255	So.	Northville, MI
67 John Sewell	MG	5-11	230	Fr.	Ft. Wayne, IN (Northside)
48 David Slankard	OLB	6-2	208	Sr.	Fairfield
62 Bob Smith***	OT	6-3	272	Sr.	Cincinnati (Colerain)
35 Todd Snyder	DB	6-1	189	Jr.	London
4 John Stofa	QB	6-2	170	Fr.	Cincinnati (Roger Bacon)
29 Brian Stout	DB	5-9	184	Jr.	Centerville
86 Brett Stubbs	FB	6-1	226	Sr.	Lima (Senior)
44 George Swarn**	TB	6-0	201	Jr.	Mansfield (Malabar)
20 Chris Thomas*	FB	5-10	193	Jr.	Addyston (Taylor)
87 Dave Thornton	TE	6-1	213	Sr.	Cincinnati (Western Hills)
68 Chris Trainor	OT	6-4	245	Fr.	Berkley, MI (Shrine)
69 Mark Turner*	DT	6-2	241	Sr.	Mississauga, ONT (Erindale)
22 Billy Walker	DB	5-11	183	So.	Silver Springs, MD (High Point)
58 Terry Walsh	C	6-1	218	Sr.	Akron (St. Vincent-St. Mary)
16 Sheldon White*	DB	6-0	193	Jr.	Dayton (Meadowdale)
43 Troy White**	DB	5-11	180	Sr.	Mansfield (Malabar)
32 Jamie Wilhelm*	DB	5-11	179	Sr.	Columbus (Upper Arlington)
David Wilson	DT	6-2	175	So.	Greenlawn, NY (Harborfields)

Northern Illinois



Location: DeKalb, Illinois 60115 Enrollment: 23.689 Nickname: Huskies Colors: Cardinal and Black Stadium: Huskie Head Football Coach: Jerry Pettibone Office Phone: (815) 753-1825 Basic Offensive Formation: Veer Basic Defensive Formation: 5-2 Acting SID: Mike Korcek Office Phone: (815) 753-1706 Home Phone: (815) 758-1238 Assistant SID: Steve Nemeth Home Phone: (815) 758-6442









President Clyde Wingfield

Representative Nancy Vedral

Athletic Director **Bob Brigham**

1985 Northern Illinois Schedule

Date	Opponent	Time	1984 Score	Series Record
September 7	WESTERN MICHIGAN*	6:30 CDT	20-15 NIU	14-3-0 WMU
September 14	at Wisconsin	1:00 CDT	27-14 UW	5-0-0 UW
September 21	at Iowa	1:00 CDT	DNP	First Meeting
September 28	at Northwestern	1:00 CDT	DNP	2-0-0 NU
October 5	at Ball State*	2:00 EST	15-14 BSU	11-7-2 BSU
October 19	TOLEDO*	1:00 EDT	13-7 UT	13-3-0 UT
October 26	at Miami*	1:30 EDT	20-7 MU	3-2-0 MU
November 2	BOWLING GREEN*	1:00 CST	28-6 BG	6-2-0 BG
November 9	at Eastern Michigan*	7:30 EST	10-10 Tie	12-10-2 NIU
November 16	OHIO*	1:00 CST	10-3 OU	7-4-0 NIU
November 23	at Central Michigan*	1:00 EST	8-7 NIU	19-11-1 CMU

Kellar Makes Good On Family Name

In the case of Northern Illinois University defensive tackle Scott Kellar, 1985 could turn out to bewith apologies to George Orwellthe year of "Little Brother."

*MAC Game

That's "little" in age only, of course.

The well-muscled 6-foot-3, 263pound Huskie senior ranks among the premier down linemen in the country. New Northern Illinois Coach Jerry Pettibone, a former Texas A&M and Oklahoma aide, puts No. 99 in the same league with a Lee Roy Selmon or Ray Childress.

You may have heard of Scott's "Big Brother." Former bulldozing Huskie fullback Mark Kellar, the nation's leading major-college rusher in 1973 and former standout with the WFL Chicago Fire in 1974-75 and



the NFL Minnesota Vikings in 1976-78.

The kid has made good on the

Kellar family name. A year ago, Scott led the Mid-American Conference in tackles for loss with a school-record 20 for 109 yards and finished No. 7 in the country.

One-on-one against 6-7, 280pound Wisconsin pro prospect Jeff Dellenbach, Kellar recorded seven solo tackles, two sacks worth 24 yards in losses, and a bruising fumble-cause hit that led to one of Northern Illinois' touchdowns last September.

First-Team All-MAC. Honorable Mention All-America, and team defensive MVP as a junior, Kellar would like nothing better to combine that 575-pound squat lift and :04.8 speed in the 40 for another trip to the California Bowl ala 1983.

That and making good on the Kellar family name.

Head Coach Jerry Pettibone

(Oklahoma '63) 1st Year at Northern Illinois



Jerry Pettibone

Assistant Coaches: Pat Ruel (Assistant Head Coach/Offensive Coordinator), David Beal (Quarterbacks), Mike Summers (Offensive Backs), Jeff Kinney (Receivers), Lawrence Cooley (Offensive Line), Ted Huber (Defensive Coordinator), Bob Chmiel (Linebackers), Mike Sabock (Defensive Backs)

Quoting Coach Pettibone: "Defense will be the strength of the team because of the number of returning starters and quality players such as Scott Kellar, Doug Bartlett, Rob Wicinski and Tim Griffin. Using the veer offense will give us the built-in advantage of presenting our opponents with the problem of limited preparation time. Our concerns are the newness of the veer and our lack of experience with it, and worries about our depth, particularly with the three Big Ten teams in a row early in the year."

1985 Northern Illinois Pre-Season Depth Chart

33 Lettermen Returning, 21 Lettermen Lost
7 Starters Returning on Offense, 7 Starters Returning on Defense
Returning Starters in ALL CAPS

Offense

Po	s. First Team, Second Team (Starter Lost)
SE	*CURT PARDRIDGE, Kendrick Cross (Carl
	Aikens)
LT	JOHN FAY, Joe Spillane
LG	
C	Mike Lembke, Chris Leibovitz (Dan Feely)
RG	John Sugrue, John Murray
RT	
TE	Andy Woolridge, Dan Graham, (Reggie
	Sims)
QE	Marshall Taylor, PETE GENATEMPO
HE	
HE	
110	Mitchell)
FL	Virgil Gerin, Reggie Ford

BOB FORESTER, Darren Monnett

Defense

	First Team, Second Team (Starter Lost)
WDE	#ROB WICINSKI, Mike McKenna (Gary Schlinger)
WDT	STEVE O'MALLEY, Kevin Frazier
NG	DOUG BARTLETT, Jeff Einck
CDT	SCOTT KELLAR, Reggie Harris
CDE	VERNON SIMS, Gene Belz
WLB	Pat McAvoy, Tony Savegnago
CLB	TIM GRIFFIN, Tom Klein
НВ	Pat Wilburn, Jewel Harris (Rastee Oce)
SS	William Ballard, Clarence Vaughn (Lee Hicks)
FS	Steve Kmiec, Todd Oliver (Rich Tremblay)
CB	MIKE HOLLINSHED, David LaCerra
P	Mike Kent, Kevin Fay (Todd Van Keppel)
#Star	rted at LB in 1984

1984 Huskie Results

*Started at FL in 1984 †Started at OG in 1984

	4-6-1 Overall, 3-5-1 MA	C (5th)		
40	WEST TEXAS STATE	33	8,200	
14	at Wisconsin	27	65,228	
24	KENT STATE	10	23,712	
14	BALL STATE	15	26,445	
20	at Western Michigan	15	18,221	
10	EASTERN MICHIGAN	10	26,685	
6	at Bowling Green	28	15,025	
7	MIAMI	20	10,200	
8	CENTRAL MICHIGAN	7	12,722	
7	at Toledo	13	18,644	
3	at Ohio	10	2,183	

1984 NIU Individual Leaders

Returners In ALL CAPS

Rushing			Att.	Yds.	YPP.	TD	
Pete Roth			137	557	4.1	4	
DARRYL RICHARDSON			98	242	2.5	0	
Ricky Mitchell			55	208	3.8	0	
JOEL KINKADE			60	199	3.3	1	
Passing	Att.	Comp.	Int.	Yds.	Pct.	TD	
DARRYL TAYLOR	132	62	8	938	.470	7	
PETE GENATEMPO	171	94	11	916	.550	5	
Receiving	Cato	ches	Yds.	YF	C	TD	
Reggie Sims	3	9	475	12	.2	1	
Carl Aikens	3	6	758	21	.2	6	
CURT PARTRIDGE	2	0	301	15	5.1	2	

Huskie Stadium

Capacity: 30,437
Opened: 1965
Surface: AstroTurf
Single Game Attendance:

27,802 vs. Long Beach, 9/12/81 Season Attendance: 107.890 in 1982



1985 Northern Illinois Football Roster

Name	Po.	Ht.	Wt.	CI.	Hometown (H.S.)
7 Rodney Akis	LB	6-0	210	Fr.	Chicago (King)
Scott Angus	P	6-0	180	So.	Chicago (Brother Rice)
20 William Ballard*	DB	5-11	191	Jr.	Chicago (Corliss)
9 Doug Bartlett**	NG	6-2	236 283	Jr. Fr.	Springfield (Griffin)
9 Tony Belmont	ОТ	6-4	203	FI.	Northfield (Loyola Academy/ Wilmette)
4 Gene Belz**	OLB	6-0	204	Sr.	Davenport, IA (West)
Dave Bentzen	TE	6-3	220	Sr.	Mt. Prospect (Forest View/
					Arlington Hts.)
9 Jerry Blake	DT	6-5	237	Fr.	Chicago (Mount Carmel)
Mark Blidy	DB	6-0	190	So.	Chicago (Bogan)
2 Phil Burnett	C	6-0	229	So.	Hobart, IN (Hobart) Rockford (Jefferson)
Sean Callahan 4 Terry Clemans*	OT	6-3	270	Sr.	Kankakee (Westview)
Mike Coleman	OLB	6-2	220	Jr.	Cicero (St. Joseph/
Hone eatemen	555	1315	7.76		Westchester)
1 Kendrick Cross	SE	6-2	174	Fr.	Aurora (West)
Kevin Dahill	OLB	6-4	215	So.	Hickory Hills (DeLaSalle/
		- 14		-	Chicago)
4 Antonio Davis	HB	5-11	184	Fr. So.	Chicago (Gordon Tech)
Troy Davis Ron Delisi	DB LB	5-5 5-11	140 208	50. Fr.	Aurora (East) Chicago (Gordon Tech)
John Dixon	DT	6-1	225	So.	Chicago (Harlan)
Kevin Dunn	DB	5-10	165	So.	Chicago (Harlan)
2 Robert Early	НВ	5-7	180	Fr.	Maywood (St. Joseph/
					Westchester)
Ronnie Edmond	OT	6-3	240	So.	Chicago (Harlan)
4 Jeff Einck	NG	6-1	207	Fr.	Cedar Rapids, IA (LaSalle)
Garo Emerzian	PK	5-10	175	Jr.	Waukegan (West)
Max Evans	HB	5-11 6-1	193 251	Jr. So.	Chicago (DuSable) Joliet (Catholic)
4 John Fay* Kevin Fay	P	6-2	180	Jr.	Arlington Hts. (Rolling
iteviii i dy		0.2	100	01.	Meadows)
0 Phil Foley	DT	6-0	217	Fr.	Chicago (St. Rita)
Reggie Ford	FLK	6-2	195	Jr.	Harvey (Thornton)
Bob Forester*	PK	5-10	174	So.	Joliet (Catholic)
7 Jeff Franklin	DB	5-10	170	Fr.	Alliance, OH (Alliance)
Kevin Frazier	DT	6-0	237	So.	Freeport (Forreston)
6 John Gasparini 4 Pete Genatempo*	HB QB	5-9 6-1	200	Fr. So.	Rockford (Boylan) Streamwood (Streamwood)
5 Virgil Gerin*	FLK	5-9	166	So.	Melrose Park (Holy Cross/
o virgii doiiii		00	100	00.	River Grove)
1 Alex Gerulis	LB	6-1	222	Sr.	Chicago Ridge (Richards/
					Oak Lawn)
6 Dan Graham*	TE	6-2	215	So.	Wheaton (North)
4 Tim Griffin***	LB	5-10	203	Sr.	Aurora (West)
6 Joe Gucwa 5 Dave Gust*	OC	6-5	238	Fr. So.	Chicago (St. Rita) Orland Park (Marist/Chicago)
6 Reggie Harris*	OG DT	6-2	254	So.	Rockford (East)
Jewel Harris	DB	6-1	189	Jr.	Chicago (Corliss)
Tillman Hartell	LB	5-11	200	Jr.	Waukegan (West)
1 Greg Heidel	OG	6-4	225	Fr.	Rockford (Jefferson)
1 Mike Higgins	DB	6-1	195	Fr.	Avon, OH (Avon)
7 Mike Hollingshed*	DB	5-11	185	So.	Detroit, MI (MacKenzie)
Richard Holzl	PK	6-1	195	Jr.	Northfield (Yelm, WA)
Ronald Howell	SE	6-5	200	So.	Chicago (Hyde Park)
9 Keith Hurley 8 Kent Iwema*	HB HB	5-11	176 208	Fr. So.	Bellwood (Proviso West) Wildwood (Warren Twp./
o Kent Iwenia	110	0-0	200	30.	Gurnee)
Mike Jackson	НВ	5-9	192	So.	Chicago (Gordon Tech)
7 Ted Karamanos*	OG	6-2	251	So.	Oak Lawn (Marist/Chicago)
Scott Kellar***	DT	6-3	263	Sr.	Roselle (Lake Park)
Mike Kent	P	6-2	210	Jr.	Aurora (Central Catholic)
7 Matt Kentner	OLB	6-2	205	Fr.	Roscoe (Hononegah-Rockton)
2 Joel Kinkade**	НВ	5-9	220	Jr.	Union Lake, MI (Waterford
6 Tom Klein	10	6.1	220	Fr.	Twp./Pontiac, MI) Chicago (Gordon Tech)
6 Jim Kleinz	LB HB	6-1	296	So.	Hinsdale (Central)
5 Steve Kmiec*	DB	5-10	185	Sr.	Wheaton (North)
Chris Kolavo	OLB		206	So.	Crete (Marion Catholic/
	1000	100	- 22	2.01	Chicago Hts.)
Onno Rolaro					
8 Jim Konopka	НВ	5-11	210	Fr.	Glen Ellyn (Glenbard West)
8 Jim Konopka 3 Jeff Krebs David LaCerra	HB OLB DB	5-11 5-11 5-9	210 191 174	Fr. Fr. Sr.	Glen Ellyn (Glenbard West) Edwardsville (Edwardsville) Palatine (Palatine)

ois Fo	0	tb	a	11	Roster
Name	Po.	Ht.	Wt.	CI.	Hometown (H.S.)
75 Mike Lambke 59 Chris Leibovitz 50 Mike Lembke* 25 Mark Locke 91 Mike Manson 41 Pat McAvoy*** John McKeel	NG C C HB TE LB HB	6-1 6-2 6-2 6-2 6-1 6-1 6-2	232 226 230 205 194 221 210	Fr. Fr. Jr. Fr. Fr. Sr.	Darien (Downers Grove South) East Moline (United Township) Marion, IA (Marion) Evanston (Evanston) Chicago (Julian) Chicago (Gordon Tech) DeKalb (DeKalb)
88 Mike McKenna*	OLB	6-0	199	Jr.	Homewood (Homewood- Flossmoor)
72 Phil McNally 45 Mike Miller	OLB		271 208	Fr. Fr.	Chicago (Mount Carmel) Calumet City (Mount Carmel/ Chicago)
Mike Milosovic	FLK	5-10	160	So.	Tinley Park (Andrew) Orland Park (Carl Sandburg) Mishawaka, IN (Penn) Tuscola (Tuscola) Grayslake (Warren Twp./ Gurnee)
13 Darren Monnett	PK	5-9	159	So.	
65 Bob Montel	OG	6-1	247	Fr.	
60 John Murray*	OG	6-4	238	So.	
16 Don Nelson	OLB	6-1	200	Fr.	
47 Eric Nelson Kurt Nelson	P/PK DB	5-10 5-11	170 175	Fr. Fr.	Baldwin, MO (Parkway West) Lansing (Thornton Fractional South)
30 Chris Norman	HB	5-11	182	Fr.	Bettendorf, IA (Bettendorf) Palos Hills (Amos Alonzo Staff)
William O'Brien	DB	5-11	185	So.	
42 Todd Oliver	DB	5-10	189	Sr.	Champaign (Central) Oak Forest (Oak Forest) DeKalb (DeKalb) Chicago (St. Laurence/ Burbank)
78 Steve O'Malley***	DT	6-3	257	Sr.	
82 Curt Pardridge***	SE	5-9	169	Sr.	
87 Chris Paterno	OLB	6-5	212	Fr.	
76 Todd Peat** 9 Bronc Pfisterer 19 Alfred Phillips 35 Darryl	OT	6-3	285	Jr.	Champaign (Central)
	PK	5-10	175	So.	Massillon, OH (Washington)
	DB	6-3	195	Fr.	Chicago (Phillips)
Richardson*** Anthony Rogers Matt Rollins 29 Trevor Russell 48 Tony Savegnago*	HB	5-8	177	Sr.	Carol Stream (North/Wheaton)
	DB	5-11	170	So.	Harvey (Thornton)
	SE	5-11	165	So.	Cary (Cary-Grove)
	HB	6-1	185	Fr.	DeKalb (DeKalb)
	LB	6-0	217	So.	Carol Stream (Glenbard North)
49 Dan Schmeda	LB	6-1	220	Fr.	Chicago (St. Patrick) Plano, TX (East) Barrington (Barrington) Chicago (Kenwood)
84 Drake Shead	SE	5-11	175	Fr.	
John Siewers	QB	6-1	175	Jr.	
Paul Simmons	DB	6-3	198	Jr.	
85 Vernon Sims**	OLB	6-1	215	Sr.	Rockford (West)
Tony Slaughter	HB	5-7	180	So.	Chicago (Gordon Tech)
95 Dan Smaha	DT	6-6	218	Fr.	Moline (Moline)
Luke Smith 10 Brent Snyder Paul Soto 62 Joe Spillane	QB NG OT	6-3 6-2 5-9 6-5	220 218 220 248	Sr. Fr. So. Jr.	Carrollton (Carrollton) Joliet (West) Darien (Hinsdale South) Oak Park (Oak Park/River
John Stanfel	TE	6-2	180	So.	Forest) Libertyville (Libertyville) Massillon, OH (Washington) Oak Lawn (St. Laurence/ Burbank)
73 Darryl Strickling	OG	6-0	248	Fr.	
61 John Sugrue*	OG	6-1	240	So.	
14 Lorenzo Swift	DB	5-9	175	Fr.	Chicago (Prosser) Flint, MI (Southwestern) Detroit, MI (Cooley) Davenport, IA (Central)
11 Darryl Taylor*	QB	5-11	172	Jr.	
1 Marshall Taylor	QB	5-8	172	Fr.	
38 Rodney Taylor	HB	5-9	165	Fr.	
12 Rufus Taylor 36 Tim Toole	QB DB	5-11 6-0	170 175	Fr.	East Chicago Hts. (Bloom Trail/Chicago Hts.) Chicago (Harper)
37 Randall Townsel 40 Clarence Vaughn**	DB	5-11	175 198	Fr. Jr.	Chicago (Julian) Chicago (Gage Park)
70 Bill Watkins* 92 Gerry Whirley J.D. White Reggie White 58 Rob Wicinski***	OT DT DB DT OLB	6-5 6-3 6-1 5-11 6-1	276 212 185 212 220	Jr. Fr. Fr. Sr. Sr.	Roselle (Lake Park) Chicago (Crane) lowa City, IA (lowa City) Chicago (Westinghouse) Ottawa (Ottawa)
2 Patrick Wilburn	DB	5-7	164	Jr.	Chicago (Robeson) Chicago (Mendel Catholic) Barrington (Barrington) Center Point, IA (Center Point)
Dan Wilkins	QB	6-1	185	Sr.	
Bob Winston	DB	5-10	175	Sr.	
89 Andy Wooldridge*	TE	6-4	212	Sr.	

30

Ohio



Location: Athens, Ohio 45701
Enrollment: 14,567
Nickname: Bobcats
Colors: Kelly Green and White
Stadium: Peden
Head Football Coach: Cleve Bryant
Office Phone: (614) 594-5031
Basic Offensive Formation: Multiple
Basic Defensive Formation: 50
Sports Media Director: Glenn Coble
Office Phone: (614) 594-5031
Home Phone: (614) 592-1476
Sports Info. Director: Frank Morgan

Home Phone: (614) 593-7175



President

Charles Ping





Faculty
Representative
Robert Kline

Athletic Director Harold McElhaney

1985 Ohio Schedule

Date	Opponent	Time	1984 Score	Series Record
September 14	at Marshall	7:00 EDT	DNP	27-7-6 OU
September 21	at Duke	1:30 EDT	DNP	First Meeting
September 28	CENTRAL MICHIGAN*	1:30 EDT	35-3 CMU	8-2-1 CMU
October 5	at Miami*	1:30 EDT	24-19 OU	34-26-1 MU
October 12	BALL STATE*	1:30 EDT	31-17 OU	4-2-0 OU
October 19	EASTERN MICHIGAN*	1:30 EDT	16-13 OU	8-1-0 OU
October 26	at Toledo*	1:30 EDT	16-16 Tie	18-16-1 OU
November 2	at Kent State*	1:00 EST	19-7 KSU	23-13-1 OU
November 9	WESTERN MICHIGAN*	1:30 EST	33-14 WMU	26-14-1 WMU
November 16	at Northern Illinois*	1:00 CST	10-3 OU	7-4-0 NIU
November 23	BOWLING GREEN*	1:30 EST	28-7 BG	19-17-1 BG
*MAC Game				Anna Cara

Swearingen Emerges At QB

The 1984 football season saw Ohio University senior Dennis Swearingen develop into a premier Division I quarterback. After attempting only one pass in 1983, Swearingen quickly proved himself in 1984 by finishing in the National Top 40 in passing efficiency.

The Martins Ferry, Ohio, native completed 117 of 185 passes for 1,211 yards and four touchdowns while starting only eight games. In the third week of the season, against Ball State, Swearingen established himself as the starting Ohio quarterback as he threw for 188 yards and three touchdowns. This initial performance earned him the Mid-American Conference Player-of-the-Week honors.

Swearingen also has excelled off the playing field by gaining Academic All-American status. A 4.0 student in high school, Swearingen currently is



carrying a 3.36 grade-point average in Ohio's difficult Accounting Program.

Swearingen disclosed that college was a big transition from high school. "Football seemed more like a job initially. You make a mistake, and someone easily can replace you." Nobody knows this more than Swearingen as he was delegated to back-up quarterback his first two seasons before surfacing as the starting signal-caller last year. "I learned a lot as back-up quarterback to Donny Harrison my first two years. He really helped me to mature by developing my quarterbacking skills," said Swearingen.

With three years under his belt, the Ohio coaching staff feels Swearingen has the experience and leadership to lead the Bobcats to a winning season in the competitive MAC.

Head Coach Cleve Bryant

(Ohio '70) 1st Year at Ohio



Cleve Bryant

Assistant Coaches: John Skladany (Secondary), Tom Holman (Linebackers), Max Lowe (Defensive Line), Bob Wylie (Offensive Line), Bob Brown (Wide Receivers), Denny Thome (Tight Ends and Special Teams), Bob Kappes (Recruiting Coordinator)

Quoting Coach Bryant: "We finished spring practice with a pretty good defensive unit, an improved offense and a sound kicking game. Quarterback Dennis Swearingen picked up our concepts very well in the spring; running back Jesse Owen has outstanding potential; and linebacker Brian Mays is a player. We have a lot of work ahead of us, but our players were very attentive in the spring and showed great enthusiasm."

1985 Ohio Pre-Season Depth Chart

33 Lettermen Returning, 14 Lettermen Lost
9 Starters Returning on Offense, 7 Starters Returning on Defense
Returning Starters in ALL CAPS

Offense

	Official		Deleli36
Pos.	First Team, Second Team (Starter Lost)	Pos.	First Team, Second Team (Starter Lost)
SE	BILL SEDER, Bobby Cameron	DE	John Parker, Brad Williams
LT	James Kraml, Gary Michalski (Dave	LT	SHERMAN CARTER, Joe Fincham
	Stainbrook)	RT	JOHN GUZIK, Sean Krause
LG	RANDY JACKSON, Brian Faut	DE	MILES BRANDON, Tom Kutz
C	Brian Savinsky, Joe Lawless (Joe Andrews)	OLB	
RG	TIM LINSON, Adam Crawford		Kennedy)
RT	Bill Backenstoe, John Cox (Brian	ILB	BRIAN MAYS, Randy Orkis
	Bertoia)	ILB	Rick Patton, Gerard Wegesin (Mike
TE	David Flexer, MIKE SIRAGUSA		Mangen)
QB	DENNIS SWEARINGEN, Bruce Porter	WC	SHAWN BONNER, Eric Brown
RB	Jesse Owens, Brad Williams (Glenn	SC	Larry Grimes, Paul Miller
	Hunter)	FS	DAVID BOARD, ANTHONY WILLIAMS
FB	ORVELL JOHNS, Pat Welsh	SC	Eric Edwards, Thomas Gerhart
FL	TOM COMPERNOLLE, Jim Geiser	P	ART McCORMICK

1984 Bobcat Results

CHRIS JUDGE

	4-6-1 Overall, 4-4-1 MA	AC (4th)		
0	at West Virginia	38	57,070	
6	at North Carolina State	43	40,800	
31	at Ball State	17	5,215	
16	at Eastern Michigan	13	19,281	
16	TOLEDO	16	19,105	
3	at Central Michigan	35	19,214	
7	KENT STATE	19	18,437	
14	at Western Michigan	33	15,219	
24	MIAMI	19	15,843	
7	at Bowling Green	7	19,500	
10	NORTHERN ILLINOIS	10	2,183	

1984 OU Individual Leaders

Defence

Hotain	CIO III	~	UAI I			
Rushing			Att.	Yds.	YPP	TD
Glenn Hunter			228	800	3.5	5
JESSE OWENS			49	182	3.7	0
Bruce Gillard			53	133	2.5	0
Passing	Att.	Comp.	Int.	Yds.	Pct.	TD
DENNIS SWEARINGEN	185	117	9	1211	.632	4
Bruce Gillard	92	42	7	435	.457	1
Receiving	Cato	ches	Yds.	YP	C	TD
TOM COMPERNOLLE	3	6	459	12	.8	2
Glenn Hunter	3	1	118	3	.8	0
BILL SEDER	2	1	315	15	.0	2

Peden Stadium

Capacity: 17,550 Opened: 1929 Surface: Grass

Single Game Attendance: 20,451 vs. Miami, 10/19/68

Season Attendance: 86,490 in 1960

Named For: Don Peden, OU's football coach from

1925-46. Record: 121-46-11.



1985 Ohio University Football Roster

		200			
Name	Po.	Ht.	Wt.	CI.	Hometown (H.S.)
77 Bill Backenstoe	C	6-2	261	Sr.	Hilliard
63 Jeff Blakeman	DL	6-3	210	Fr.	Lima
90 Chuck Blazek	LB	6-2	200	Jr.	Lisle, IL (Downers Grove North)
26 David Board	DB	5-11	194	Sr.	Charleston, WV (Stonewall Jackson)
Mark Bobbitt	LB	6-1	197	So.	Worthington
28 Shawn Bonner	DB	5-10	191	Jr.	Niles (McKinley)
68 J.D. Bradbury	OL	6-6	254	So.	Cheshire (Kyger Creek)
69 Miles Brandon	DL	6-4	235	Sr.	Pittsburgh, PA (Schenley)
19 Eric Brown	DB	6-1	179	Jr.	Cleveland
8 Steve Brown	QB	6-1	187	Fr.	Minerva
21 Bobby Cameron	WR	5-11	165	So.	Baden, PA (Ambridge)
67 Sherman Carter	DT	6-1	245	Sr.	Chicago, IL (Percy Julian)
Joseph Caruso	LB	5-11	190	So.	Youngstown (Austintown Fitch)
65 Alan Chapman	DL	5-11	239	Sr.	Hamilton
6 Tom Compernolle	WR	6-2	190	Jr.	Cleveland (Padua)
72 John Cox	OL	6-2	250	Jr.	Berea
71 Adam Crawford	OL	6-2	244	Jr.	Chicago, IL (St. Viator)
20 Keith Crawford	RB	5-11	170	So.	Toledo (Whitmer)
22 Paul Cutshall	DB	6-1	167	So.	Bloomingdale
62 Gary Della Penna	T	6-3	260	Fr.	Wintersville
42 Eric Edwards	DB	6-1	195	Sr.	Columbus (Independence)
98 David Enos	QB	6-3	210	Fr.	Plymouth, MA (Carver)
23 Paul Essek	DB	6-0	170	Fr.	Ambridge, PA
59 Brian Faut	OL	6-3	228	So.	Chicago, IL (Loyola Academy)
25 Cyle Feldman	WR	5-9	165	Fr.	Stow
66 Joe Fincham	DT	6-3	230	Jr.	Williamstown, WV
34 Vincent Finley	WR	5-10	179	Jr.	Winchester, VA (John Randley)
82 David Flexer	TE	6-2	221	Sr.	Worthington
88 Mike Fulmer	DL	6-4	225	So.	Columbus (Upper Arlington)
18 Mike Fultz	K	6-1	176	So.	Cleveland (Mentor)
46 John Gallucci	TE	6-3	185	Fr.	Lyndhurst (Brush)
74 David Gaul	OL	6-1	235	Jr.	Chester (Reedsville Eastern)
83 Jim Geiser	WR	6-1	172	Jr.	Massillon (Washington)
35 Troy Gerber	RB	5-9	205	Jr.	Norwalk
41 Thomas Gerhart	DB	6-1	200	So.	Lebanon, PA
89 Shawn Gibbs	WR	5-9	172	So.	Reynoldsburg
32 Larry Grimes	DB	5-9	169	So.	Akron (Central Hower)
50 John Guzik	DL	6-3	240	Sr.	Middleburg Hts. (Midpark)
36 Craig Hanson	DB	6-2	195	Fr.	Canton (Glen Oak)
47 Jim Hart	DB	6-3	195	Fr.	Columbus (Westland)
61 David Hight	OL	6-0	249	So.	Youngstown (East)
4 Stuart Hinds	WR	5-9	153	So.	Canada (Erindale)
64 Randy Jackson	OL	6-2	265	Sr.	Portsmouth
24 Orvell Johns	TE	5-10	200	Sr.	Pittsburgh, PA (Schenley)
15 Chris Judge	K	5-11	190	Sr.	Pomeroy (Meigs)
79 James Kraml	OL	6-5	268	Jr.	Hinsdale
73 Sean Krause	DL	6-2	242	Jr.	Chicago, IL (Lyons Twp.)
81 Tom Kutz	DL	6-2	192	Jr.	Fredericksburg, VA (Stafford)

C 6-4 223 So. Dover (Tuscarawas Catholic)

54 Joe Lawless

Name	Po.	Ht.	Wt.	CI.	Hometown (H.S.)
96 Rafe Lazar	LB	6-2	200	Fr.	Canton (McKinley)
75 Jason LeBeach	DL	6-2	230	Fr.	Canton (Glen Oak)
55 Jeff Liebler	OL	6-3	240	Fr.	Canton (McKinley)
76 Tim Linson	OL	6-2	258	Sr.	Gahanna (Lincoln)
44 Doug Mangen	LB	6-1	207	Jr.	Clayton (Northmont)
58 Rick Martin	DL	6-4	215	Fr.	Uniontown, PA
97 John Mascaro	LB	6-0	200	Fr.	Upper St. Clair, PA
53 Brian Mays	LB	6-4	221	Sr.	Nelsonville (Nelsonville-York)
2 Art McCormick	P	6-1	162	Sr.	Toledo (St. John)
10 Darrin Meeker	DB	6-2	185	Fr.	Raylands (Buckeye South)
70 Gary Michalski	OL	6-3	263	Sr.	Toledo (St. John)
38 Paul Miller	DB	5-6	160		Akron
39 Chris Mobley	RB	5-10	185	Fr.	Lakewood (St. Edward)
95 Les Moton	LB	6-1	218	Sr.	Troy
80 Doug Morgan	TE	6-4	215		Hebron (Lakewood)
57 Bryan Myers	OL	6-2	250	Fr.	Miamisburg
31 Kip North	RB	5-11	173	So.	Chicago, IL (Arlington)
5 Vince Nyhan	DB			Sr.	Kettering (Bishop Alter)
99 Brad O'Neil	DL	6-3	215	So.	Brookville
93 Randy Orkis	LB	6-2	208	Sr.	Gahanna (Lincoln)
30 Jesse Owens	RB	5-11	195	Jr.	Akron (Central Hower)
37 John Parker	LB	6-1	230	So.	Thurmont, MD (Catoctin)
40 Rick Patton	LB	6-3	199	So.	Walbridge (Millbury Lake)
17 Pavlecko	TE	200		2000	The state of the s
Barry Pelphrey	LB	6-2	212		Minford
7 Bruce Porter	QB	6-1	191	So.	Findlay
3 Matt Quick	P	5-11	202	Jr.	Fort Myers, FL
56 Mitch Raebel	OL	6-3	240	So.	Canton (North Canton Hoover
43 Troy Rackley	LB	6-2	201	Jr.	Akron (Central Hower)
91 Mike Recktenwalt	LB	6-2	215	Fr.	Canton (Massillon Perry)
60 Ron Rogers	DL	6-4	240	Fr.	Chicago, IL (Lane Tech)
33 Shelton Russell	RB	5-9	191	Sr.	Columbus (Bishop Wehrle)
51 Brian Savinsky	OL	6-2	219	So.	Amherst (Steele)
29 Steve Schick	WR	6-0	170	Fr.	North Canton (Hoover)
16 Mike Scott	QB	6-3	180	Fr.	Massillon (Washington)
9 Bill Seder	WR	5-11	191	Sr.	Ashland
14 Scott Shafer	QB	6-0	167	Fr.	Painesville (Riverside)
84 Mike Siragusa	TE	6-3	218	Sr.	Solon
13 Gary Smith	WR	6-2	200	So.	Enon (Greenon)
11 Dennis Swearingen	QB	5-10	172	Sr.	Martins Ferry
45 Todd Tabachka	TE	6-2	210	Fr.	Long Grove, IL (Stevenson)
52 Sean Thomasson	OL	6-2	240	Fr.	Annadale, VA
85 Bill Thompson	TE	6-4	215	Jr.	Newcomerstown
27 Rob Vitale	RB	5-10	185	So.	South Euclid (Brush)
94 Gerard Wegesin	LB	6-0	211	Sr.	Delphos (St. John)
87 Pat Welsh	TE	6-3	211	So.	Worthington
1 Anthony Williams	DB	6-0	182	Sr.	Pittsburgh, PA (Schenley)
49 Brad R. Williams	RB	5-11	190	Jr.	Woodbridge, VA
92 Brad T. Williams	LB	6-2	206	Sr.	Youngstown (Boardman)
78 John Womack	OL	6-2	248	Sr.	Youngstown (East)
12 Craig Zavadil	DB	5-11	170	Fr.	Upper St. Clair, PA

Toledo

Location: Toledo, Ohio 43606
Enrollment: 21,500
Nickname: Rockets
Colors: Midnight Blue and Gold
Stadium: Glass Bowl
Head Football Coach: Dan Simrell
Office Phone: (419) 537-4184
Basic Offensive Formation: Multiple-l
Basic Defensive Formation: Offset 52
Sports Info. Director: Max Gerber
Office Phone: (419) 537-2082
Home Phone: (419) 885-4043
Assistant SID: John McNamara



President James McComas





Athletic Director Vern Smith

1985 Toledo Schedule

Date	Opponent	Time	1984 Score	Series Recor
September 7	at Arizona	7:00 MDT	DNP	First Meeting
September 21	at Wichita State	7:00 CDT	DNP	2-0-0 WSU
September 28	BALL STATE*	7:30 EDT	20-2 UT	5-5-0
October 5	at Eastern Michigan*	7:30 EDT	17-7 UT	9-3-0 UT
October 12	MIAMI*	7:30 EDT	10-7 UT	20-12-0 MU
October 19	at Northern Illinois*	1:00 CDT	13-7 UT	13-3-0 UT
October 26	OHIO*	1:30 EDT	16-16 Tie	18-16-1 OU
November 2	at Western Michigan*	1:00 EST	17-13 UT	20-19-0 UT
November 9	CENTRAL MICHIGAN*	7:30 EST	14-7 UT	9-3-1 CMU
November 16	at Bowling Green*	1:30 EST	17-6 UT	26-19-4 BG
November 23	KENT STÄTE*	7:30 EST	17-6 KSU	17-14-0 KSU
*MAC Game				

A Nice Guy Excels In The Trenches

He's 6-4, 271 pounds, and a 1984 first team All-MAC defensive tackle, and because he runs a 4.78 for 40 yards is a prime pro prospect, but otherwise University of Toledo senior Brent Williams defies the tough guy football player stereotype. In fact, he's living proof that nice guys play in the trenches where games are won and lost.

Williams' mother, Noretta, says Brent "tries to be mean but is really kind-hearted," and adds, "The kids in the neighborhood always come to the door and say, 'Is Brent home?' He always plays with them when he's around."

However, on the field Williams is,



in the words of defensive line coach Jim Yockey, "the most aggressive kid I've ever coached; he's motivated to be the very best." And defensive coordinator Ron Curtis says: "Brent gears up for each situation with the intensity to be a great player."

Williams' aggressiveness and intensity made him one of the leaders of Toledo's outstanding defense which carried the Rockets to the 1984 MAC Championship. Williams made 72 tackles, eight of them for losses, from his defensive tackle position, earning first team All-MAC honors. Toledo's defense allowed MAC opponents an average of just 9.1 points per game.

Head Coach Dan Simrell

(Toledo '65) 4th Year at Toledo

Year School			MAC Games						
	School	w	L	T	PCT.	w	L	T	PCT.
1982	Toledo	6	5	0	.545	5	4	0	.556
1983	Toledo	9	2	0	.818	7	2	0	.778
1984	Toledo	8	2	1	.772	7	1	1	.833
1001	TOTALS	23	9	1	.712	19	7	1	.722



Dan Simrell

Assistant Coaches: Ron Curtis (Defensive Coordinator), Steve Gwin (Defensive Backs), Tom Amstutz (Defensive Ends and Kickers), Jack Mondell (Offensive Backs), Sherrill Jackson (Receivers), John Obrock (Offensive Line), Jim Yockey (Defensive Line), Mark Larson (Strength Coach)

Quoting Coach Simrell: "Our strengths include our defense with eight starters returning, the unity and quickness of the defense, our veteran quarterback, and the depth and quality of people we have at tight end. Our first concern is the kicking game since we've won nine of 12 games over the last three years that were decided by six points or less, and now we have totally untested punters and placekickers. My next concern is our offensive line since we must replace two guards, two tackles and the center."

1985 Toledo Pre-Season Depth Chart

31 Lettermen Returning, 21 Lettermen Lost
4 Starters Returning on Offense, 8 Starters Returning on Defense
Returning Starters in ALL CAPS

Offense

Pos.	First Team, Second Team (Starter Lost)
SE	ERIC HUTCHINSON, Tom White
LT	John Thomas, Matt Bayles (Brian Vehar)
LG	Terry Hemmelgarn, Doug Reiter (John
	Berlan)
С	George Nikitenko, Rick Keesee (Darryl Kershaw)
RG	Jack Montgomery, Tom Van Fossen (Joe

Cron)

RT Bill Blazek, Ken Moyer (Frank Murin)

RT Bill Blazek, Ken Moyer (Frank Murri TE GLENN BURCH, Jay Walsh

QB A.J. SAGER, Bill Bergan

B Kelvin Farmer, Eddie Harris (Steve Morgan)
B JEROME STEPHENS, Mike Varajon

FL Rodney Whitlow, Renza Hughley (Bill Poure)

PK Bruce Nichols (David Walker)

Defense

Pos.	First Team, Second Team (Starter Lost)
QE	BOB BEEMER, Tony Cole
QT	MARK WHITE, Clarence Good
MG	ALAN HARBERSON, Gary Reichert
ST	BRENT WILLIAMS, Paul Sandor
SE	Waynard Jones, Keith Dunbar (Steve Ho
QLB	Jim Marquard, Jim Stoner (Clayton Moo
SLB	TIM INGLIS, Steve Hoffman

SLB TIM INGLIS, Steve Hoffman
NC Bryant Jones, Mike Stoltz (Mark Brandon)
SS MARC PATTON, Chuck Brewster
HAROLD McGUIRE, Pat Delaney
RODNEY TATUM, Dexter Clark

Larry Swanson (David Walker)

1984 Rocket Results

8-2-1 Overall, 7-1-1 MA	C (1st)	
20 at Ball State	2	14,106
38 EASTERN ILLINOIS	17	24,292
16 at Ohio	16	19,105
17 BOWLING GREEN	6	26,913
10 at Miami	7	21,395
17 EASTERN MICHIGAN	7	20,440
6 at Kent State	17	18,437
17 WESTERN MICHIGAN	13	16,660
13 NORTHERN ILLINOIS	7	18,644
14 at Central Michigan	7	19,175
6 Temple	35	5,586

1984 UT Individual Leaders Returners In ALL CAPS

Rushing		Att.	Yds.	YPP	TD
Steve Morgan		305	1137	3.7	10
JEROME STEPHENS		70	325	4.6	0
KELVIN FARMER		42	203	4.8	1
Passing	Att. Comp.	Int.	Yds.	Pct.	TD
A.J. SAGER	259 144	16	1510	.556	6
Receiving	Catches	Yds.	YP	C	TD
Bill Poure	34	365	10	.7	1
Steve Morgan	33	269	8.1		0
ERIC HUTCHINSON	25	436	17.4		3

Glass Bowl Stadium

Capacity: 18,500 Opened: 1937 Surface: SuperTurf

Single Game Attendance:

31,369 vs. Bowling Green, 10/23/82 Season Attendance: 130,956 in 1983



1985 Toledo Football Roster

81 Tom White**
37 Rod Whitlow*

29 Dennis Yancey

37 Rod Whitlow* WR 55 Brent Williams*** DT

	-				
Name	Po.	Ht.	Wt.	CI.	Hometown (H.S.)
12 Brian Abrams	DB	5-10	161	Jr.	Cleveland Heights
71 Matt Bayles	OT	6-5	253	So.	Marion (Harding)
96 Robert Beemer***	DE	6-4	214	Sr.	Concord, MI
5 Bill Bergan	QB	6-1	193	Jr.	Eau Clair, MI (Benton Harbor)
Jon Binder	DB	5-11	177	So.	Temperance, MI (Bedford)
74 Bill Blazek	OT	6-4	245	So.	Eastlake (North)
25 Jon Bowsher	DB	5-11	185	Fr.	Gahanna (Lincoln)
43 Charles Brewster*		5-10	193	Sr.	Cleveland (St. Ignatius)
38 Phil Brown	LB	6-3	185	Fr.	Hilliard
56 Doug Brunner	OG	6-1	250	So.	Toledo (Bowsher)
73 Larry Buchanan	MG	5-11	215	Jr.	Wellington
80 Glenn Burch***	TE	6-3	227	Sr.	Detroit, MI (Osborn)
88 Tyler Burdick	TE	6-5	220	Fr.	Cincinnati (Anderson)
83 Jeffrey Burns	TE	6-3	216	Jr.	Fostoria (St. Wendelin)
		6-3	220	Fr.	Alliance
99 Sean Chislom	DE		185	Sr.	Table Total Control of the Control o
9 Dexter Clark**	DB	5-11			Flint, MI (Central)
63 Tony Cole	DE	6-0	216	Jr.	Flint, MI (Southwestern)
89 Steve Dandridge	WR	5-11	174	Jr.	Cadiz
23 Ron Davis	DB	5-10	170	Fr.	Toledo (Rogers)
17 Pat Delaney*	DB	6-1	186	Jr.	Toledo (St. Francis)
45 Keith Dunbar		2.00			
33 Kelvin Farmer*	TB	5-11	190	Jr.	Lakewood (St. Edward)
30 Mark Faulkner*	FB	6-1	232	Jr.	Birmingham (Firelands)
19 Dewayne Fletcher	DB	6-3	185	Fr.	Flint, MI (Northern)
70 Clarence Good*	MG	6-3	220	Jr.	Akron (Central-Hower)
42 Tom Gruno*	DE	6-4	222	So.	Birch Run, MI (Massillon, Washington)
76 Randy Guzik	DT	6-1	228	Jr.	Wadsworth
85 James Hall	WR	6-2	186	Jr.	Oregon (Clay)
91 Alan Harberson**	MG	6-1	244	Sr.	Toledo (St. Francis)
32 Rick Harrah	RB	6-0	195	Fr.	Clyde
20 Eddie Harris***	TB	5-9	176	Sr.	Dayton (Meadowdale)
65 Bryan Hartong	OG	6-4	225	Fr.	Greensburg (Green)
John Haskins	DT	5-10	237	So.	Cincinnati (LaSalle)
50 Terry Hemmelgarn*	OG	6-2	249	Sr.	St. Henry
	LB	5-11	191	So.	Oregon (Clay)
Don Hess	DT	6-3	240	Fr.	Eastlake (North)
53 Tony Hirsel				Sr.	
59 Terry Hohman	OG	6-2	240		Vermilion
39 Steve Huffman	LB	6-2	206	Jr.	Ludlow Falls (Milton-Union)
1 Renza Hughley	WR	5-10	157	So.	Warren (Western Reserve)
86 Eric Hutchinson*	WR	6-0	175	Jr.	Dayton (Dunbar)
93 Tim Inglis**	LB	6-3	226	Jr.	Toledo (St. John's)
7 Bryant Jones**	DB	5-10	187	Sr.	Detroit, MI (Northern)
95 Waynard Jones*	DE	6-2	250	Sr.	Inkster, MI
11 Steve Keene	QB	6-3	190	Fr.	Bucyrus (Wynford)
58 Rick Keesee	C	6-2	240	Sr.	Toledo (Start)
61 Tom Kotopka	DT	6-5	205	Fr.	Martins Ferry
Lou Kristof	DB	5-11	176	So.	Toledo (Cardinal Stritch)
51 Tony Lawson	MG	6-3	235	Fr.	Akron (Central-Hower)
Todd Lincoln	DB	6-0	208	So.	Oregon (Clay)
87 George Linberger	TE	6-3	227	Fr.	Chardon
69 Jim Marguard	LB	6-0	213	Jr.	Berea
2 Tony McGhee	WR	6-1	170	Fr.	Benton Harbor, MI
*D	1111				Sevience and and

*Denotes varsity letters won

Name	Po.	Ht.	Wt.	CI.	Hometown (H.S.)
6 Harold McGuire**	DB	5-11	189	Sr.	Woodlawn
22 Glenn Mitchell	LB	6-3	203	So.	Taylor, MI
78 Jack Montgomery*	OG	6-4	256	Jr.	Akron (Buchtel)
64 Ken Moyer	OT	6-6	262	So.	Bedford, MI
8 Bruce Nichols	PK	6-2	200	So.	Rittman
52 George Nikitenko	C	6-2	244	Jr.	Massillon (Washington)
32 Tim Olsen	OG	6-5	218	Fr.	Toledo (Central Catholic)
67 Todd Olsen	OG	6-5	225	Fr.	Toledo (Central Catholic)
26 Paul Pallante	TE	6-0	197	Jr.	Euclid
40 Marc Patton**	DB	6-1	194	Sr.	Walbridge (Lake)
48 John Palomba	TB	5-9	204	So.	Canton (St. Thomas Aquinas)
49 Pat Perry	LB	6-3	215	Fr.	Lapeer, MI (West)
60 Gary Reichert	MG		040		Manadaya (Anthony Moves)
68 Doug Reiter	OG	6-4	240	Sr.	Monclova (Anthony Wayne)
Christopher	-		075	0-	PIdi
Robinson	DT	6-4	275	So.	Paulding
21 David Rohrs	TB	6-1	178	So.	Wauseon
IO A.J. Sager*	QB	6-4	200	Jr.	Kirkersville (Watkins-Memoria
4 Paul Sandor*	DT	6-3	234	Jr. So.	Nordonia
Jim Sanford	DB	5-11	193	Fr.	Curtice (Clay)
7 Keith Saunders	DB	6-1	200	Vanis -	Youngstown (South)
4 Brad Schlachter	QB	6-3	215	Fr.	Ayersville Flint, MI (Northern)
5 Brent Schneider	LB	6-6	290	Fr.	Pittsburgh, PA (Baldwin)
5 Russ Silinski	FB/	6-2	205	Fr.	Akron (Central-Hower)
1 James Sims	DE	0.2	205	FI.	Akion (Central-Hower)
4 Doug Spidel	DT	6-3	230	Fr.	Greenville
11 Frank Stephens	TB	5-7	160	Sr.	Cleveland (J.F. Kennedy)
4 Jerome Stephens**	FB	6-0	212	Sr.	Braceville (LaBrae)
7 Mike Stoltz*	DB	6-0	191	Sr.	Hinsdale, IL
36 Stoner		2.0			100351313132
3 Larry Swanson	P/QB	6-1	180	So.	Saline, MI
28 Mike Szuba	DE	6-3	210	Fr.	Dearborn, MI (Divine Child)
32 Keith Tammarine	TE	6-3	199	So.	Perrysburg
Chris Tanski	QB	6-0	175	So.	Wickcliffe
4 Rod Tatum**	DB	5-11	190	Sr.	Akron (Central-Hower)
15 Keith Thibodeau	WR	6-0	191	So.	Taylor, MI (Aquinas)
22 George Thomas	RB	5-10	185	Fr.	Cincinnati (Princeton)
72 John Thomas**	OT	6-3	290	Sr.	Cincinnati (Woodward)
34 James Townsend	DE	6-3	217	Fr.	Toledo (Scott)
79 Tom Van Fossen	OG	6-5	234	So.	South Lyon, MI
46 Mike Varajon*	FB	6-1	213	Sr.	Detroit, MI (Catholic Central)
90 Jay Walsh***	TE	6-4	219	Sr.	Allen Park, MI (Aquinas)
7 Jeff Wawrzyniak	CI	6-2	235	Fr.	Toledo (St. Francis)
Matthew Weida	MG MG	5-7	218	Fr.	Canton (St. Thomas Aquinas)
4 Eric West	RB	5-10	185	Fr.	Lorain (Admiral King)
7 Mark White**	DT	6-3	231	Sr.	Columbus (DeSales)
of Tom White * *	MA	6.0	100	Cr.	Columbus (Decales)

WR 6-0 198 Sr. WR 5-10 166 Jr. DT 6-4 271 Sr. K 6-3 193 So.

218

6-1

LB

Columbus (DeSales) Brook Park (Berea)

Flint, MI (Northern)

37

Western Michigan



Location: Kalamazoo, Michigan 49008

Enrollment: 18,237 Nickname: Broncos Colors: Brown and Gold Stadium: Waldo

Head Football Coach: Jack Harbaugh Office Phone: (616) 383-1930

Basic Offensive Formation: 1 or 2-Back Basic Defensive Formation: 5-2 Sports Info. Director: John Beatty

Office Phone: (616) 383-0947 Home Phone: (616) 372-1651 Assistant SID: Steve Babik Home Phone: (616) 375-6583



President Diether Haenicke



Faculty Representative Leo VanderBeek



Athletic Director Leland Byrd

1985 Western Michigan Schedule

Date	Opponent	Time	1984 Score	Series Record
September 7	at Northern Illinois*	6:30 CDT	20-15 NIU	14-3-0 WMU
September 14	at Army	1:00 EDT	DNP	First Meeting
September 28	at Michigan State	1:00 EDT	DNP	5-2-0 MSU
October 5	BOWLING GREEN*	1:00 EDT	34-7 BG	23-6-2 BG
October 12	CENTRAL MICHIGAN*	1:00 EDT	38-19 CMU	34-19-2 WMU
October 19	at Miami*	1:30 EDT	17-13 WMU	33-9-0 MU
October 26	BALL STATE*	1:00 EDT	23-20 BSU	7-5-0 WMU
November 2	TOLEDO*	1:00 EST	17-13 UT	20-19-0 UT
November 9	at Ohio*	1:30 EST	33-14 WMU	23-17-1 OU
November 16	at Kent State*	1:00 EST	13-9 WMU	18-15-1 WMU
November 23	EASTERN MICHIGAN*	1:00 EST	24-14 EMU	11-7-2 WMU
*MAC Game				

185 Pound Frosh Grows To All-America

When a 185-pound freshman linebacker named John Offerdahl showed up at Western Michigan University's 1982 fall training camp, he wasn't on a full scholarship and had outside hopes of making the 50-man traveling squad.

A week later, he'd impressed the coaching staff enough to be awarded a full scholarship. A pre-season foot injury to Pat Clements and auto accident injuries suffered by captain Les Garrett created an opening at inside linebacker.

Offerdahl was named to the starting lineup for the season opener and has been there ever since.

As a freshman in 1982, he made 149 tackles to rank second in the Mid-American. In 1983, he led the MAC in tackles with 194, a figure that is a school season record; and



was picked on the All-MAC team. In 1984 came another All-MAC section

and third-team Associated Press All-American honors. He had 182 stops for the year.

Offerdahl is WMU's career leader for tackles (525) and forced fumbles (13). The previous standards were 346 and five.

Since that freshman year, he's built his weight to 230 pounds and increased his bench press from 225 to 375 pounds.

Offerdahl was in Coach Jack Harbaugh's first recruiting class following his appointment in December, 1981, and wasn't even considered for a partial scholarship to begin with.

"At the time, we didn't place him very high on our recruiting list but we finally offered him a partial scholarship," reviewed Harbaugh. "Once he got here though, he made an immediate impression with his hard work."

Head Coach Jack Harbaugh

(Bowling Green '61)
4th Year at Western Michigan

ear s	School		All G	ame	es	MAC Games					
		W	L	T	PCT.	W	L	Т	PCT.		
1982	Western Michigan	7	2	2	.727	5	2	2	.667		
1983	Western Michigan	6	5	0	.545	4	5	0	.444		
1984	Western Michigan	5	6	0	.455	3	6	0	.333		
	TOTALS	18	13	2	.576	12	13	2	.481		



Jack Harbaugh

Assistant Coaches: Greg Mattison (Defensive Coordinator), Dan Ferrigno (Offensive Coordinator), Ray Jeske (Centers and Guards), Brady Hoke (Defensive Line), Gary Schaefer (Outside Linebackers), Lou West (Defensive Backs), Mike Santiago (Receivers and Quarterbacks)

Quoting Coach Harbaugh: "We have better depth than at any time since we came here in 1982. In the past we have had to rely to a greater extent on freshmen and maybe had to play them before they were ready. If a freshman breaks into our lineup this fall, it will be because he is a quality player. After leading the nation in scoring defense in 1982, we slipped some the last two years. We made steps toward improvement in the spring, reacting quicker and flowing to the ball much better. Hopefully, the game experience and a better understanding of our defense will produce additional improvement."

1985 Western Michigan Pre-Season Depth Chart

40 Lettermen Returning, 18 Lettermen Lost
7 Starters Returning on Offense, 8 Starters Returning on Defense
Returning Starters in ALL CAPS

Offense

	Ollelise
Pos.	First Team, Second Team (Starter Lost)
SE	Chuck Ruffin, Terry Bobbitt (Todd Fleck)
LT	SAM CULBERT, Joe Beaubien
LG	JIM GIFFIN, JIM LIPPE
C	JIM KREUTZER, Scott Sypniewski

RG Mark Gilroy, Tad Evans
RT Chris Baar, Gary VanderWeele (Tom Toth)
TE DAVE ARENDSEN, Rob Alt

QB Chris Conklin, Jon VanSlooten (Steve Hoffman) RB Lewis Howard, OTIS CHEATHEM

UB KELLY SPIELMAKER, Dave Faverman FL Paul Sorce, Louis Shaw (Cliff Reed)

Defense

	Pos.	First Team, Second Team (Starter Lost) ROY SWOAPE, Mike Henderson	
	RT	Jim Kramer, Rob Horrmann (Jeff Kacmarek)	
	MG	*MARK GARALCZYK, Brad Sage (Jack Giarmo)	
	LT	Kevin Haverdink, Greg Staron	
	LLB	Bryant Hill, Dave Bower (Jerry Alford)	
	ILB	JOHN OFFERDAHL, Kevin Witkowski	
	ILB	Trevor Bilicke, TERRY LEWIS	
		†DENNIS ROBINSON, LUTHER VERNER	
	FS	#KEN LUCKETT, Kyle Kurant	
-	SS		
-	WHE	3 STEVE LOGAN, Duane Dischler	
The second second	ILB ILB SHB FS SS	JOHN OFFERDAHL, Kevin Witkowski Trevor Bilicke, TERRY LEWIS †DENNIS ROBINSON, LUTHER VERNER #KEN LUCKETT, Kyle Kurant Keith Byard, Larry Winston	

*Started at DT in 1984 †Started at FS in 1984 #Started at SS in 1984

JIM KLAPTHOR

1984 Bronco Results

5-6 Overall, 3-6 MAC (T-8th)

	5.0 Overall, 5.0 IVIA	C (1-otti)		
17	MIAMI	13	12,873	
41	ILLINOIS STATE	14	10,524	
19	at Central Michigan	38	28,463	
42	MARSHALL	7	18,524	
15	NORTHERN ILLINOIS	20	18,221	
7	at Bowling Green	34	18,075	
20	at Ball State	23	5,125	
33	OHIO	14	15,219	
13	at Toledo	17	16,660	
13	KENT STATE	9	6,825	
14	at Eastern Michigan	24	17,079	

1984 WMU Individual Leaders

Returners In ALL CAPS

			· · · ·	•		
Rushing			Att.	Yds.	YPP	TD
OTIS CHEATHEM			190	778	4.1	6
LEWIS HOWARD			91	443	4.9	3
Jesse Pettaway			71	275	3.9	1
Passing	Att.	Comp.	Int.	Yds.	Pct.	TD
Steve Hoffman	265	151	7	1732	.570	8
Receiving	Cato	hes	Yds.	YF	C	TD
Cliff Reed	4	7	591	12	.6	4
KELLY SPIELMAKER	3	3	390	11	.8	0
Todd Fleck	2	0	212	10	.6	0

Waldo Stadium

Capacity: 25,000 Opened: 1939 Surface: All-Pro Turf Single Game Attendance:

32,875 vs. Central Michigan, 9/24/83 Season Attendance: 123,899 in 1978

Named For: Former WMU President Dwight Waldo



1985 Western Michigan Football Roster

Name	Po.	Ht.	Wt.	CI.	Hometown (H.S.)
Bryan Alcott	LB	6-1	210	Fr.	Findlay, OH
Rob Alt	TE	6-4	213	So.	Ottawa, OH (Ottawa-Glandorf)
Dave Arendsen**	TE	6-4	224	Sr.	Allendale
Chris Baar**	T	6-5	279	Jr.	Grand Rapids (West Catholic)
Jonathan Banjoman	RB	5-10	235	Fr.	Benton Harbor
Jeff Barcome	P	6-0	210	Fr.	Fenton
Joe Beaubien	T	6-5	274	Jr.	Adrian (Sand Creek)
Scott Bell	FS	6-1	178	Fr.	Detroit (Osborn)
David Belle	FL	5-10	160	Fr.	Sandusky, OH
Trevor Bilicke*	LB	6-1	209	So.	Albion
Terry Bobbitt*	FL	5-11	167	Sr.	Southfield (Lathrup)
Mike Bogue	LB	6-0	201 174	So.	Trenton
Matt Bossory	DHB		200	Jr. Sr.	Romulus Colon
Dave Bower* Scott Boyd	C	6-3	239	So.	Grand Rapids (Catholic Central)
Keith Byard*	SS	6-3	217	Sr.	Flushing
Kevin Carter	UB	6-3	197	So.	Detroit (East Catholic)
Otis Cheathem*	RB	5-8	175	Sr.	Detroit (Pershing)
Vernon Coakley	OLB	6-3	205	Fr.	Detroit (Cooley)
Jeb Colaner	OLB		193	Jr.	Ann Arbor (Huron)
Chris Conklin*	QB	6-2	204	Sr.	Jackson (Lumen Christi)
John Creek	PK	5-10	172	So.	Kalamazoo (Parchment)
Sam Culbert**	T	6-5	248	Sr.	Brooklyn (Columbia Central)
Daniel Cunningham	DHB	5-11	180	Fr.	Detroit (Cooley)
Steve Czarnota	LB	6-0	215	Jr.	Detroit (Dearborn St. Alphonsus)
Paul DeVries	RB	6-2	215	Fr.	Holland (West Ottawa)
Pat Dillon*	RB	6-0	210	Jr.	Findlay, OH
Duane Dischler	DHB		173	So.	Middleton, WI
Dave Disser	MG	5-10	189	Jr.	North Muskegon (Reeths Puffer)
Tad Evans*	G	6-4	262	Jr.	Whitehall
Dave Faverman*	UB	6-3	217	Sr. Fr.	East Lansing
Denis Fitzgerald	OLB	5-10	165	Fr.	Grand Rapids (Catholic Central)
Mike Fitzgerald Dwayne Fletcher**	LB	6-3	225	Sr.	Grand Rapids (Catholic Central) Detroit (Royal Oak Shrine)
Ray Fonseca	DT	6-2	242	So.	Hobart, IN
Mike Fueger	QB	6-3	190	Fr.	Madison, WI (Memorial)
Mark Garalczyk*	MG/	6-6	265	Sr.	Roseville (Fraser)
main danata	DT				1,0001,110 (1,1000)
Donnell Garrison	G	6-0	228	So.	Detroit (Benedictine)
Jim Giffin***	G	6-4	271	Sr.	Essexville (Garber)
Daryl Gilliam	RB	6-0	200	Fr.	Flint (Central)
Ron Gillum	FL	5-11	165	Fr.	Lansing (Eastern)
Mark Gilroy*	G	5-4	252	Sr.	Trenton
Joe Glenn*	RB	5-9	205	So.	Detroit (Pershing)
Steve Griffith	TE	6-4	235	Jr.	Arlington Hts., IL (Forest View)
Dave Gromacki	DT	6-3	230	Fr.	Grafton, WI
Kevin Haverdink	DT QB	6-8 6-5	237	So. Fr.	Hamilton
Rodney Haywood Jamie Hence	SE	6-1	180	Fr.	Ft. Wayne, IN (Harding)
Bert Henderson	DHB		182	Sr.	Elkhart, IN (Central) River Rouge
Mike Henderson	OLB	6-3	210	So.	Detroit (Cooley)
Dan Heybloom	OLB	6-2	210	So.	Spring Lake (Grand Haven)
Bryant Hill		6-1	222	So.	East Lansing
Eric Hoffman	LB	6-3	205	Fr.	Tecumseh
Chad Hopkins	RB	6-0	200	Fr.	Warsaw, IN
Rob Horrmann*	DT	6-3	218	So.	Powell, OH (Delaware Buckeye
					Valley)
Lewis Howard	RB	5-8	198	Jr.	Milwaukee, WI (Washington)
Jim Klapthor*	P	5-10	166	Jr.	Grand Haven
40		-			


*Denotes varsity letters won

Name	PO.	Ht.	Wt.	CI.	Hometown (H.S.)
Bob Klick	PK	5-9	165	Fr.	Detroit (Warren DeLaSalle)
John Kloosterman		5-11	176	So.	Ada (Lowell)
Jim Kramer*	DT	6-5	234	Jr.	Muskegon (Fruitport)
Doug Kraus	LB	6-4	220	Fr.	
					Milton, WI
Jim Kreutzer*	С	6-3	237	So.	Union Lake (Walled Lake Central)
Joe Krill	TE	6-5	226	Jr.	Vicksburg
Kyle Kurant	FS	5-10	168	Jr.	Muskegon (Catholic Central)
Dave Laing	G	5-11	205	Sr.	Portage (Northern)
John Laney	UB	6-1	195	Fr.	Inkster (Dearborn Divine Child)
John Lawson*	SS	6-1	197	So.	Toledo, OH (Macomber)
Terry Lewis*	LB	6-2	227	Jr.	Toledo, OH (Whitmer)
LaMarr Liner*	RB	5-11	197	So.	Detroit (Henry Ford)
Jim Lippe*	G	6-4	256	Sr.	Fredonia, WI (Ozaukee)
Steve Logan*		5-10	178	So.	East Lansing
Ken Luckett***	FS	6-2	190	Sr.	
					Detroit (Pershing)
Dan Marazita	FS	6-0	182	So.	Lansing (Waverly)
Marty Martens	UB		190	Fr.	St. Johns
John Minick*	LB	5-10	203	Sr.	Ann Arbor (Pioneer)
Steve Mussio	LB	6-2	193	So.	Saline
Kurt Neubrecht	UB		200	Fr.	Mason
John Offerdahl***	LB	6-4	228	Sr.	Ft. Atkinson, WI
Paul Palmer	RB	6-1	207	Fr.	Okemos
Joe Polce*	RB	5-10	198	Sr.	Monaca, PA (Center)
Ray Reynolds	T	6-3	260	Fr.	Toledo, OH (Macomber)
Dennis Robinson*	DHB	5-10	165	So.	Elkhart, IN (Central)
Chuck Ruffin	SE	5-9	154	So.	Grand Rapids (Ottawa Hills)
Chris Ryan*	G	6-3	225	So.	Detroit (Harper Woods Bishop Gallagher)
Brad Sage	MG	6-4	245	So.	Kendallville, IN (East Noble)
Kerwin Scanlon	QB	5-11	188	Sr.	Beaver Falls, PA
Andy Schirk	UB	5-11	205	So.	Three Rivers
Louis Shaw	FL	5-7	180	So.	Detroit (Henry Ford)
		6-1	198	So.	
Dan Simon	LB				Lansing (Waverly)
Tom Sims	OLB		210	Fr.	Detroit (Cass Tech)
Paul Sorce**	FL	5-11	164	Sr.	Benton Harbor
Kelly Spielmaker**	UB	6-3	210	Jr.	Grand Rapids (Catholic Central)
Jim Spochaeski	SS	6-3	195	Fr.	Sterling Hts. (Stevenson)
Greg Staron**	DT	6-1	230	Sr.	Canton (Plymouth Salem)
Roy Swoape***	OLB	6-3	218	Sr.	Elkhart, IN (Concord)
Scott Sypniewski*	C/G	6-3	241	Jr.	Oak Lawn, IL (St. Laurence)
Tony Szabo	OLB	6-2	210	Fr.	Flint (Central)
Allen Szydlowski	QB	6-1	186	Fr.	Royal Oak (Birmingham
		13.0			Brother Rice)
Todd Tarantino	DT	6-3	225	Fr.	Rochester
Dee Templeton	OLB	6-4	189	Jr.	Battle Creek (Central)
	DT	6-5	226	Jr.	Riverview
Andy Valade	T	6-7	258	Sr.	
Craig Valentine				So.	LaGrange, IN (Lakeland)
Gary VanderWeele	T	6-5	254		Plainwell
Jon VanSlooten	QB	6-1	201	Jr.	Grand Rapids (Northview)
Luther Verner**	DHB		165	Sr.	Detroit (Pershing)
Darryl Watson	DHB		180	So.	Gary, IN (Roosevelt)
Louis White	SE	6-1	162	So.	Kalamazoo (Loy Norrix)
Larry Winston*	SS	6-2	195	Sr.	East Chicago, IN (Roosevelt)
Mike Wissman	DHB	5-10	175	So.	Northville
Kevin Witkowski	LB	6-1	198	So.	Mishawaka, IN (Penn)
Dave Wojcik	FL	6-2	174	So.	Western Springs, IL (Lyons Twp.)
Steve Young	MG	6-0	216	So.	Kalamazoo (Comstock)
Olove Tourig	Mid	00	210	00.	radinazoo (oomatoon)

The MAC Campuses



Bracken Library Ball State University




Jerome Library Bowling Green State University



Central Michigan University



Olds Intramural Building Eastern Michigan University



Student Center Plaza Kent State University

1985 Stars From The Mid-American Conference




Derrick Nix Kent State




Ron Fillmore Central Michigan



George Swarn Miami



Brian McClure Bowling Green



John Offerdahl Western Michigan




California Bowl Stadium



Scott Kellar Northern Illinois



Brad Saar Ball State






Tim Inglis Toledo



Mario Ferretti Eastern Michigan



Dennis Swearingen Ohio


The MAC Campuses



Administration Building Miami University




Northern Illinois University



Ohio University



University Hall University of Toledo



Seibert Administration Building Western Michigan University

A Numerical Look At MAC Line-ups

	Returning	Returning	g Starters	Lettermen	Starters Lost	
School	Lettermen	Offense	Defense	Lost	Offense	Defense
Ball State	32	8	8	20	3	3
Bowling Green	44	7	9	15	4	2
Central Michigan	44	5	5	17	5	5
Eastern Michigan	32	6	8	20	5	3
Kent State	34	6	6	14	5	5
Miami	39	9	7	9	2	4
Northern Illinois	33	7	7	21	4	4
Ohio	30	7	6	14	4	5
Toledo	31	4	8	21	7	3
Western Michigan	40	7	8	18	4	3

MAC Football Champions, 1947-84

Year	Team (Overall Record)	Won	Lost	Tied
1984	Toledo (8-2-1)	7	1	1
1983	Northern Illinois (10-2-0)	8	1	0
1982	Bowling Green (7-5-0)	7	1 2 1	0
1981	Toledo (9-3-0)	8	1	0
1980	Central Michigan (9-2-0)	7	2	0
	Central Michigan (10-0-1)	8	0	1
1978	Ball State (10-1-0)	8	0	0
1977	Miami (10-1-0)	5	0	0
1976		4	1	0
1975	Miami (11-1-0)	6 5	0	0
1974	Miami (10-0-1)	5	0	0
1973 1972		4	1	0
1971	Toledo (12-0-0)	5	Ó	0
1970	Toledo (12-0-0)	5	Ö	Ö
1969	Toledo (11-0-0)	5	Ö	O
1968	Ohio (10-1-0)	6	0	0
1967	Toledo (9-1-0)	5	1	0
	Ohio (6-4-0)	5	1	0
1966	Miami (9-1-0)	556555555556	1	0
1965	Bowling Green (7-2-0)	5	1	0
	Miami (7-3-0)	5	1	0
1964	Bowling Green (9-1-0)	5	1	0
1963	Ohio (6-5-0)	5	1	0
1962	Bowling Green (7-1-1)	5	0	1
1961		5	1	0
1960	Ohio (10-0-0)	6	0	0
1959	Bowling Green (9-0-0) Miami (6-3-0)	5	0	0
1957	Miami (6-3-0)	5	Ö	Ö
1956	Bowling Green (8-0-1)	5	ő	1
1955	Miami (9-0-0)	5 5 5 5 4	Ö	Ó
1954	Miami (8-1-0)	4	0	0
1953	Ohio (6-2-1)	5	0	1
1952	Cincinnati (8-1-1)	5 3 3 4	0	0
1951	Cincinnati (10-1-0)	3	0	0
1950	Miami (9-1-0)	4	0	0
1949	Cincinnati (7-4-0)	4	0	0
1948	Miami (7-1-1)	4	0	0
1947	Cincinnati (7-3-0)	3	1	0



1985 MAC Press Box Phone Numbers

Ball State	.317/285-5381
Bowling Green	
Central Michigan	
	517/774-3594
Eastern Michigan	.313/484-0802
	313/484-0695
Kent State	.216/672-2036
Miami	.513/529-4327
Northern Illinois	.815/753-0626
	815/753-1706
Ohio	.614/594-5775
Гoledo	. 419/537-2027
Western Michigan	.616/383-0947

MAC's Most Valuable Player Receives Jefferson Trophy

The Mid-American Conference's Most Valuable Player annually receives the Jefferson Trophy, an award conceived by the Downtown Athletic Club of Toledo.

The award was first presented in 1982 at a banquet in Toledo. The trophy, a glass sculpture of a football with the MAC seal etched in it, is on permanent display at the College Football Hall of Fame in Kings Island, Ohio.



Ray Bentley of Central Michigan won the inaugural Jefferson Trophy in 1982; Tim Tyrrell, quarterback of league champion Northern Illinois, won the award in 1983; and record-shattering quarterback Brian McClure of Bowling Green won the 1984 award.

The winner of the award is selected from among 10 nominees—one from each MAC school—by a panel of the 10 head football coaches and 20 media representatives. The winner is kept secret until the actual announcement at the banquet.

Guest speakers for the first three banquets have been former Pittsburgh Steeler Rocky Bleier, former Miami and current Michigan Coach Bo Schembechler, and former Miami and Ohio State Coach Woody Hayes. Both the 1983 and 1984 banquets drew sellout crowds of 500 football fans.







Brian McClure

Ray Bentley Tim Tyrrell

The fourth annual Jefferson Trophy banquet will be held at Meadowbrook Hall in Toledo on Tuesday, December 3, 1985.

The Jefferson Trophy serves a three-fold purpose, according to Bill Buehrer, the founder of the award. "First, we want to enhance the visibility of the individual nominees. Second, we wish to add to the prestige and public awareness of the Mid-American Conference. And third, we hope to foster a deepened feeling of fraternity and league identity among coaches, players and administrators by bringing them together for this program."

The first three Jefferson Trophy recipients were very deserving of the honor. Bentley was the MAC Defensive Player of the Year in 1982, and the very next spring was a standout linebacker for the USFL Champion Michigan Panthers.

Tyrrell was the inspirational leader of the Northern Illinois Huskies in 1983, guiding them to their first MAC football championship and to a win over Cal State-Fullerton in California Bowl III.

McClure became the first junior to win the Jefferson Trophy in 1984. The MAC Offensive Player of the Year as both a sophomore and junior, he has passed for more than 7,600 yards in his Bowling Green career.

Listed below are the nominees for the Jefferson Trophy in 1982, 1983 and 1984.

Brian McClure

Jefferson Trophy Nominees

Ball State
Bowling Green
Central Michigan
Eastern Michigan
Kent State
Miami
Northern Illinois
Ohio
Toledo
Western Michigan

Kelly George, LB Andre Young, DT Ray Bentley, LB Bill Rush, DB Mike Moeller, DB Brian Pillman, MG Max Gill, DT Donny Harrison, QB Jim Kelso, QB Mark Kujacznski, DB

Dave Naumcheff, WR Brian McClure, QB Chris McKay, OG David Marshall, LB Russ Hedderly, LB Brian Pillman, MG

Tim Tyrrell, QB

Ed Washington, WR

Shawn Faulkner, RB

Mike Russell, DE

Brian McClure, QB Curtis Adams, RB Derrick Whitehead, DT Tony DeLeone, P-PK Steve Dailey, DT Carl Aikens, WR Tom Kennedy, LB Steve Morgan, RB John Offerdahl, LB

Mike Leuck, TE

1984 MAC Players of the Year

As Selected by the MAC News Media Association

Offense



Brian McClure Bowling Green

1984

Offense—Brian McClure, qb, Bowling Green Defense—Mark Brandon, db, Toledo Freshman—Pete Genatempo, qb, Northern Illinois

1983

Offense—Brian McClure, qb, Bowling Green Defense—Brian Pillman, mg, Miami Freshman—Kelly Spielmaker, te, Western Michigan

1982

Offense—Curtis Adams, rb, Central Michigan Defense—Ray Bentley, lb, Central Michigan Freshman—Brian McClure, qb, Bowling Green

1981

Offense—Sam Shon, qb, Ohio Defense—John Zupancic, dt, Miami

1980

Offense—Mark O'Connell, qb, Ball State Defense—Kent McCormick, lb, Miami Mike Terna, lb, Northern Illinois

1979

Offense—Gary Hogeboom, qb, Central Michigan Defense—Frank Lewandoski, lb, Northern Illinois

Defense



Mark Brandon Toledo

197

Offense—Jerome Persell, tb, Western Michigan Dave Petzke, se, Northern Illinois Defense—Ken Kremer, dt, Ball State

197

Offense—Jerome Persell, tb, Western Michigan Defense—Jack Glowik, mg, Miami

197

Offense—Jerome Persell, tb, Western Michigan Defense—Aaron Bivins, lb, Toledo

197

Offense—Gene Swick, qb, Toledo Defense—Shafer Suggs, db, Ball State

1974

Offense—Gene Swick, qb, Toledo Defense—Brad Cousino, mg, Miami

197

Offense—Paul Miles, rb, Bowling Green Defense—Brad Cousino, mg, Miami

1972

Offense—Bob Hitchens, rb, Miami Defense—Jack Lambert, lb, Kent State

Freshman



Pete Genatempo Northern Illinois

1971

Offense—Chuck Ealey, qb, Toledo Defense—Mel Long, dt, Toledo

1970

Offense—Chuck Ealey, qb, Toledo
Defense—Phil Villapiano, de, Bowling Green
Dick Adams, db, Miami

196

Back—Chuck Ealey, qb, Toledo Lineman—Joe Green, mg, Bowling Green

196

Back—Cleve Bryant, qb, Ohio Lineman—Bob Babich, lb, Miami

1067

Back—John Schneider, qb, Toledo Lineman—Tom Beutler, mg, Toledo

1900

Back—Bruce Matte, qb, Miami Lineman—Bob Rowe, dt, Western Michigan

1965

Back—Willie Asbury, fb, Kent State Lineman—Bob Rowe, dt, Western Michigan

1984 MAC Players of the Week

September 1

Darryl Taylor (NIU)—Offense Greg Powell (KSU)—Defense

September 8

Otis Cheathem (WMU)—Offense Mark Brandon (UT)—Defense

September 15

Dennis Swearingen (OU)—Offense Pat Brackett (CMU)—Defense

September 22

Brian McClure (BG)—Offense Lee Hicks (NIU)—Defense

September 29

Mike Prindle (WMU)—Offense Robert Adams (BSU)—Offense Mike Bevier (CMU)—Defense

October 6

Mario Ferretti (EMU)—Offense Tim Colleran (MU)—Defense

October 13

Brian McClure (BG)—Offense Derrick Samuels (KSU)—Defense

October 20

Steve Morgan (UT)—Offense Thomas Howard (BSU)—Defense

October

Curtis Adams (CMU)—Offense Ken Luckett (WMU)—Defense

November 3

Glenn Hunter (OU)—Offense Scott Kellar (NIU)—Defense

November 10

John DeBoer (CMU)—Offense Roy Swoape (WMU)—Defense

November 17

Bernard White (BG)—Offense Harold McGuire (UT)—Defense

Mid-American Conference Coach of the Year

As Selected By The MAC News Media Association



Dan Simrell Toledo

1984-Dan Simrell, Toledo 1983-Bill Mallory, Northern Illinois 1982-Denny Stolz, Bowling Green 1981-Chuck Stobart, Toledo 1980-Herb Deromedi, Central Michigan 1979-Chuck Stobart, Toledo 1978-Dwight Wallace, Ball State 1977-Ed Chlebek, Eastern Michigan

1976-Elliot Uzelac, Western Michigan

1975-Dave McClain, Ball State

1974-Dick Crum, Miami 1973-Bill Mallory, Miami 1972-Don James, Kent State 1971-Jack Murphy, Toledo 1970-Frank Lauterbur, Toledo 1969-Frank Lauterbur, Toledo 1968-Bill Hess, Ohio 1967-Frank Lauterbur, Toledo 1966-Bill Doolittle, Western Michigan 1965-Bo Schembechler, Miami

The MAC's Winningest Coaches By Percentage

Four Year Minimum

Coach (School), Years Coached	Seasons	Overall R	ecord	MACG	ames
Ara Parseghian (Miami), 1951-55	5	39-6-1	.859	19-2-1	.886
Doyt Perry (Bowling Green), 1955-64	10	77-11-5	.855	49-9-5	.817
Herb Deromedi (Central Michigan), 1978-	7	57-17-3	.760	48-12-3	.786
Dick Crum (Miami), 1974-77	4	34-10-1	.756	18-4-0	.818
*Dave McClain (Ball State), 1973-77	5	37-16-1	.694	13-5-0	.722
Bo Schembechler (Miami), 1963-68	6	40-17-3	.692	27-8-1	.764
Bill Mallory (Miami/NIU), 1969-73, 80-83	9	64-30-0	.681	33-26-0	.559
John Pont (Miami), 1956-62	7	43-22-2	.657	25-8-2	.743
Tom Reed (Miami), 1978-82	5	34-19-2	.636	23-13-1	.635
Don Nehlen (Bowling Green), 1968-76	9	53-34-4	.598	27-20-2	.571
Frank Lauterbur (Toledo), 1963-70	8	48-32-2	.597	23-22-1	.511
*Trevor Rees (Kent State), 1951-63	13	66-48-4	.576	36-33-1	.521
Don James (Kent State), 1971-74	4	25-19-1	.567	10-10-0	.500
*John Gill (Western Michigan), 1948-52	5	23-19-0	.548	8-17-0	.320
Bill Hess (Ohio). 1958-77	20	108-91-4	.542	64-52-3	.550
Bill Doolittle (Western Michigan), 1964-74	11	58-49-2	.541	24-34-2	.417
Carroll Widdoes (Ohio), 1949-57	9	42-36-5	.536	27-21-3	.559
Jack Murphy (Toledo), 1971-76	6	35-32-0	.522	17-19-0	.472
Dwight Wallace (Ball State), 1978-84	7	40-37-0	.519	30-27-0	.526
Denny Stolz (Bowling Green), 1977-	8	45-44-1	.506	40-26-1	.604

Nationally Recognized Mid-American Conference Alumni

*Records shown are while team was a member of the MAC.

(A partial list of MAC athletes who distinguished themselves as coaches or pros)

WALTER ALSTON (Miami) - Baseball - Former manager, Los Angeles Dodgers. EARL "RED" BLAIK (Miami)-Football-Former head coach, Dartmouth and Army RAY BRAY (West. Mich.) - Football - Former player, Chicago Bears, All-NFL for 3 years.

LARRY BRINK (Northern Illinois)-Football-Former player, L.A. Rams, Chicago Bears, All-Pro.

PAUL BROWN (Miami) - Football - GM, Cincinnati Bengals, Former head coach, Bengals and Browns.

TIM BROWN (Ball State) - Football - Former All-Pro, Philadelphia Eagles. TV and movie actor. BERNIE CASEY (Bowling Green) - Football - All-Pro receiver with the Rams and 49ers. Movie actor

VINCE COSTELLO (Ohio) - Football - Former All-Pro, Cleveland Browns and NY Giants.

HASELY CRAWFORD (East. Mich.)—Track—Olympic gold medalist 100 meters.

PAUL DIETZEL (Miami)-Football-Former coach LSU, Army, S. Carolina.

CHUCK EALEY (Toledo) - Football - Former CFL star with Toronto, Winnipeg and Hamilton.

WEEB EWBANK (Miami)—Football—Former coach of 2 Super Bowl champs—NY Jets and Baltimore.

WAYNE EMBRY (Miami)—Basketball—Former player, now consultant with Milwaukee Bucks.

DOW FINSTERWALD (Ohio)—Golf—Former top money winner PGA Tour.

TIM GULLIKSON (Northern Illinois)-Tennis-Current pro tour, Wimbledon (1976-82), ranked 15th in world at one time.

TOM GULLIKSON (Northern Illinois)-Tennis-Current pro tour, Wimbledon (1977-82).

DON JAMES (Kent State)-Football-Head coach, Washington.

CURTIS JOHNSON (Toledo) - Football - Former player, Miami Dolphins.

HAYES JONES (East, Mich.)-Track-Olympic gold medalist 110-meter high hurdles.

HOWARD KOMIVES (Bowling Green)—Basketball—Former player, Detroit Pistons.

BILL LaJOIE (Western Michigan) - Baseball - Vice-President and General Manager of the Detroit Tigers.

BOB LOHR (Miami)-Golf-One of leading rookies on PGA Tour.

BOB LURTSEMA (West, Mich.) - Football - Former player, NY Giants, Minnesota and Seattle.

BILL MALLORY (Miami) - Football - Head coach, Indiana University DON McCAFFERTY (Kent State)-Football-Former head coach, Baltimore Colts and Detroit Lions. DAVE McCLAIN (Bowling Green)-Football-Head Coach, University of Wisconsin. MIKE McCULLOUGH (Bowling Green)-Golf-Thirteenth year as a PGA touring professional. JOHN McVAY (Miami)—Football—Former head coach, NY Giants, Now director of football operations, RAY MEARS (Miami) - Basketball - Former head coach Tennessee, current athletic director, Tenn.-Martin. GENE MICHAEL (Kent State)—Baseball—Former player, former manager of the New York Yankees. STEVE MIX (Toledo) - Basketball - 12 year veteran of the NBA. THURMAN MUNSON (Kent State)—Baseball—Former AL MVP with the New York Yankees. IRA MURCHISON (West, Mich.)—Track—Olympic gold medalist 400-meter relay. DON NEHLEN (Bowling Green)-Football-Head Coach, West Virginia. ARA PARSEGHIAN (Miami) - Football - Former head coach, Northwestern and Notre Dame. FRED 'FRITZ' PETERSON (Northern Illinois)—Baseball—Former player, New York Yankees, Cleveland Indians. JOHN PONT (Miami)-Football-Former athletic director, head coach Northwestern. FRANK QUILICI (West. Mich.) - Baseball - Former player, manager Minnesota Twins. TOM REED (Miami)-Football-Head Coach, North Carolina State. MERV RETTENMUND (Ball State)-Baseball-Former player, Baltimore Orioles. RICH ROLLINS (Kent State) - Baseball - Former infielder with Minnesota Twins. DAN ROUNDFIELD (Cent. Mich.) - Basketball - NBA All-Star with the Atlanta Hawks, now Washington Bullets. BO SCHEMBECHLER (Miami) - Football - Head coach, University of Michigan. MIKE SCHMIDT (Ohio) - Baseball - National League MVP and many time all-star third baseman, Philadelphia Phillies. FRANK SECORY (West, Mich.) - Baseball - 19-year career as National League umpire. LARRY SMITH (Bowling Green) - Football - Head coach, University of Arizona. MICK SOLI (Northern Illinois)-Golf-Eighth year as a PGA touring professional. STEVE STONE (Kent State) - Baseball - All star pitcher, Baltimore Orioles, TV announcer Chicago Cubs. NATE THURMOND (Bowling Green)-Basketball-Former player, San Francisco Warriors. GERALD TINKER (Kent State) - Track - Former All-American, Olympic gold medalist 400 M. Relay. MEL TRIPLETT (Toledo)-Football-Former player, NY Giants, Cleveland Browns, Minnesota Vikings. EMLEN TUNNELL (Toledo) - Football - Former player, NY Giants. PHIL VILLAPIANO (Bowling Green) - Football - Former player, Oakland Raiders, Buffalo Bills. TOM WITTUM (Northern Illinois)—Football—Former player, San Francisco 49ers, All-Pro, Pro Bowl, DAVE WOTTLE (Bowling Green)-Track-Olympic gold medalist, 800 meters. JIM YOUNG (Bowling Green)-Football-Head coach, U.S. Military Academy,

CHEVROLET PLAYERS OF THE GAME SELECTIONS

In 1971, Chevrolet (a long-time supporter of intercollegiate athletics as evidenced by its continuing sponsorship of TV's coverage of NCAA football) initiated the CHEVROLET SCHOLARSHIP PROGRAM, in which announcers choose the outstanding offensive and defensive players in each televised game with Chevrolet then contributing \$1,000 in scholarship money, in each of the winning players' names, to their respective schools' general scholarship fund. Listed below are the Mid-American Conference recipients of the honor:

BOWLING GREEN STATE UNIVERSITY

Todd Gates, DT, vs. Central Michigan

Mark Miller, QB, vs. Central Michigan (10/29/77)Phil Polak, FB, vs. Miami (9/23/72)

John Villapiano, LB, vs. Miami

Chip Otten, RB, vs. Miami (10/9/82)

CENTRAL MICHIGAN UNIVERSITY Reggie Mitchell, TB, vs. Miami

(11/7/81) Bob DeMarco, QB, vs. Toledo (10/17/81)Willie Todd, FB, vs. Bowling Green

(11/8/80)Robert Jackson, DB, vs. Miami (9/29/79)Dave Maine, DE, vs. Toledo (11/3/79)

Willie Todd, FB, vs. Western Michigan (11/18/78)Bryan Gross, LB, vs. Bowling Green

Mike Franckowiak, QB, vs. Delaware (12/14/74) Steve Bograkos, S. vs. Delaware (12/14/74)

MIAMI UNIVERSITY

John Zupancic, DT, vs. Central (11/7/81)

Mark Hunter, FB, vs. Central Michigan

Brian Pillman, MG, vs. Bowling Green (10-9-82)Jay Peterson, TB, vs. Cincinnati

(11-19-82)

(9/29/79)

OHIO UNIVERSITY

Kevin Babcock, FB, vs. Toledo Tony Cavita, TB, vs. Toledo (10/20/79)L. C. Lyons, TB, vs. Kent State (9/21/74) Steve Miller, DE, vs. Kent State. (9/21/74) Jim Kozlowski, RB, vs. Kent State (9/25/71) Mark Jones, DE, vs. Kent State (9/25/71)

UNIVERSITY OF TOLEDO

Mike Kennedy, DB, vs. Central Michigan (10/17/81) Maurice Hall, QB, vs. Ohio (10/20/79) Mike Kennedy, DB, vs. Central Michigan (11/3/79)

WESTERN MICHIGAN UNIVERSITY

Eric Manns, LB, vs. Central Michigan (11/18/78)

MAC ON NCAA TELEVISION

Results of NCAA Regional Telecasts

	modulto of morni	inagional ionocacio
Date Oct. 9, 1982	Site Oxford, O.	Result Miami 17, Bowling Green 12
Nov. 7, 1981 Oct. 17, 1981		Miami 7, Central Michigan 3 Toledo 17, Central Michigan 3
Nov. 8, 1980 Nov. 3, 1979		Cent. Mich. 32, B.G. 10 Central Michigan 7, Toledo 7
Oct. 20, 1979		Toledo 21, Ohio 13
Sept. 29, 1979	Mt. Pleasant, Mich.	Central Michigan 19, Miami
Nov. 18, 1978	Kalamazoo, Mich.	Central Michigan 35. Western Michigan 14
Oct. 29, 1977	Mt. Pleasant, Mich.	Central Michigan 35, Bowling Green 28
Dec. 14, 1974	Sacramento, Calif.	*Central Michigan 54. Delaware 14
Dec. 7, 1974	Wichita Falls, Tex.	**Central Michigan 35, Louisiana Tech 14
Sept. 21, 1974	Kent, O.	Ohio 20, Kent State 0
Sept. 23, 1972		Bowling Green 16, Miami 7
Sept. 25, 1971	Athens, O.	Ohio 37, Kent State 21
Sept. 20, 1969	Athens, O.	Ohio 35, Kent State 0
Sept. 30, 1967		#Kent State 21, Ohio 14
*—Camellia Bo	wl for NCAA Division II	national championship

**-Pioneer Bowl for NCAA Division II national semi-finals #-later reversed to 1-0 Ohio University win after it was discovered that Kent State

had used an ineligible player

Regional Telecast Record

eam (Years)	G	W	L	T	PCT.
oledo (1979-81)	3	2	0	1	.833
)hio (1967-69-71-74-79)	5	4	1	0	.800
Central Michigan (1974-77-78-79,					
30-81)	9	6	2	1	.722
Miami (1972-79-81-82)	5	2	3	0	.400
Bowling Green (1972, 77, 80)	3	1	2	0	.333
Vestern Michigan (1978)	1	0	1	0	.000
(ent State (1967-69-71-74)	4	0	4	0	.000

MAC All-Americas

			(Major College Only)
NAME	POS.	YEAR	TEAM-SELECTION GROUP
			Ball State
Ken Kremer	DT	1978	3rd-AP
Mitch Hoban	OG	1976	3rd-AP
Shafer Suggs	DB	1975	2nd-AP
			Bowling Green
Martin Bayless	DB	1983	3rd-AP
Mike Weger	DB	1965	3rd-AP
			Central Michigan
Curtis Adams	RB	1984	2nd-UPI
Jim Bowman	DB	1984	3rd-AP
John DeBoer	WR	1984	3rd-FB News
			Kent State
Acet Colors		4070	
Jack Lazor	LB	1978	3rd-AP
Jim Corrigal Dick Merschman	LB FB	1969 1962	NEA 1st-Williamson
Gino Gioia	E	1956	UP
Luke Owens	FB	1956	1st-INS, 1st-Williamson
Rudy Libertini		1956	UP
Penfield Tate III	G	1952	INS
			Miami
Brian Pillman	MG	1983	2nd-AP
Brad Cousino	MG	1974	1st-FWAA
Bob Hitchens	TB	1972	2nd-AP
Dick Adams	DB	1970	2nd-AP
Bob Babich Paul Dietzel	LB	1968 1947	1st-AFCA, 1st-Time, 1st-SN 2nd-AFCA, 2nd-Williamson
raul Dietzei	U	1947	Zild-AFOA, Zild-Williamson
			Northern Illinois
Dave Petzke	WR	1978	3rd-AP
			Ohio
John Frick	DT	1964	2nd-AP
Skip Hoovler	LB	1963	3rd-Williamson
Dick Grecni	C-MG	1960	2nd-Williamson
			200
- Editor et acco			Toledo
Gene Swick	QB	1975	1st-UPI, 3rd-AP
Chuck Ealey	QB	1971	1st-FB News, 2nd-UPI, 3rd-AP
Mel Long	DT	1971	1st-AP, 1st-UPI, 1st-FWAA, 1st-NEA
Curtin Johnson	DD	1970	1st-NEA, 2nd-AP, 3rd-UPI
Curtis Johnson Tom Beutler	DB MG	1969 1967	1st-NEA, 2nd-AP, 2nd-CP 1st-CP, 2nd-UPI
Tom Beatier	WIG	1307	150-07, 2110-071
		1	Western Michigan
John Offerdahl	LB	1984	3rd-AP
Jerome Persell	RB	1977, 1976	2nd-AP, 3rd-AP
Larry Ulmer	G	1972	3rd-AP
Bob Rowe	DT	1966	2nd-AP
Lovell Coleman	FB	1959	Williamson
Clarence Cheatham	T	1958	Williamson
			50



Shafer Suggs



Curtis Adams



Brad Cousino



Chuck Ealey

MAC In Post-Season Football Action

(Fresno, California)

*1984—Nevada-Las Vegas 30, TOLEDO 13 1983—NORTHERN ILLINOIS 20, CSU-Fullerton 13 1982-Fresno State 29, BOWLING GREEN 28 1981-TOLEDO 27, San Jose State 25

MAC Record in California Bowl: W-2, L-1 *-Game later forfeited due to ineligible players

Tangerine Bowl (Orlando, Florida) 1975—MIAMI 20, South Carolina 7

1974-MIAMI 21, Georgia 10 *1973-MIAMI 16, Florida 7 1972-Tampa 21, KENT STATE 18 1971-TOLEDO 28, Richmond 3

1970-TOLEDO 40, William & Mary 12 1969-TOLEDO 56, Davidson 33 1968-Richmond 49, OHIO 42 1962-Houston 49, MIAMI 21

*-played in Florida Stadium at Gainesville, Florida MAC Record in Tangerine Bowl: W-6, L-3

> Sun Bowl (El Paso, Texas)

1963-West Texas State 15, OHIO 14 1950—West Texas State 14, CINCINNATI 13 1947-MIAMI 13, Texas Tech 12 1946—CINCINNATI 18, Virginia Tech 6

MAC Record in Sun Bowl: W-2, L-2 Glass Bowl (Toledo, Ohio)

(Toledo, Ohio)

1949—CINCINNATI 33, TOLEDO 13

1948—TOLEDO 27, Oklahoma City 14

1947—TOLEDO 20, New Hampshire 14

1946—TOLEDO 21, Bates 12

(NOTE: Toledo did not become a member of the Mid-American Conference until 1952, so the only appearance as a MAC representative was that by Cincinnati in 1949.)

Mercy Bowl

(Los Angeles, California) 1961-Fresno State 36, BOWLING GREEN 6

(NOTE: The Mercy Bowl was a one-time-only game scheduled so that the proceeds could go to the victims of a tragic plane crash in Toledo that took the lives of 16 California Polytechnic Institute, San Luis Obispo, football players following a 1960 game at Bowling Green.)

> **Aviation Bowl** (Dayton, Ohio)

1961-New Mexico 28, WESTERN MICHIGAN 12

Refrigerator Bowl (Evansville, Indiana)

1954-Delaware 19, KENT STATE 7 *1947—Evansville 20, NORTHERN ILLINOIS 0

Gene Hamlin (WMU)

Tom Dimitroff (MU)

NORTH-SOUTH SHRINE GAME

*-Northern Illinois was not a member of the Mid-American Conference at the time of this appearance.

(Phoenix, Arizona)

1950-MIAMI 34, Arizona State 21 Camellia Bowl (Sacramento, California)

1974—CENTRAL MICHIGAN 54, Delaware 14 In 1973 the Camellia Bowl became the national championship game in the NCAA Division II playoffs.

> Pioneer Bowl (Wichita Falls, Texas)

1974—CENTRAL MICHIGAN 35, Louisiana Tech 14 1971-Louisiana Tech 14, EASTERN MICHIGAN 3

In 1973, the Pioneer Bowl became one of the two semi-final bowl games in the NCAA Division II playoffs. Eastern Michigan was not a member of the Mid-American Conference at the time of its appearance in 1971

The following post-season bowl appearances were made by the four newest members of the Mid-American Conference—Ball State, Central Michigan, Eastern Michigan, and Northern Illinois—prior to their becoming members of the Conference.

> Mineral Water Bowl (Excelsior Springs, Missouri)

1965-North Dakota 37, NORTHERN ILLINOIS 20 1963—NORTHERN ILLINOIS 21, Southwest Missouri 14 1962—Adams State 23, NORTHERN ILLINOIS 20

> Grantland Rice Bowl (Murfreesboro, Tennessee) 1967—Eastern Kentucky 27, BALL STATE 13 1965—BALL STATE 14, Tennessee State 14

Turkey Bowl (Evansville, Indiana)

1946-Evansville 19, NORTHERN ILLINOIS 7 MAC Record in Post-Season Bowls as MAC Representatives: W-12, Current MAC Members' Overall Post-Season Bowl Records: W-13,

POST-SEASON BOWL RECORDS

Team (Years Participated)	App.	W	L	1		Pct.
Ball State (1965-67)		2	0	1	1	.250
Bowling Green (1961-82)		2	0	2	0	.000
Central Michigan (1974)		2	2	0	0	1.000
Eastern Michigan (1971)		1	0	1	0	.000
Kent State (1954-72)		2	0	2	0	.000
Miami (1947-50-62-73-74-75)		6	5	1	0	.833
Northern Illinois (1946-47-62-63	-65-83)	6	2	4	0	.333
Ohio (1963-68)		2	0	2	0	.000
Toledo (1946-47-48-49-69-70-71-	81-85)	8	7	1	0	.875
Western Michigan (1961)		1	0	1	0	.000
*Cincinnati (1946-49-50)		3	2	1	0	.667
TOTALS		33	17	15	1	.530
(*only appearances	as MAC re	eprese	ntati	ve)		

ALL-STAR GAMES

1960—Joe Dean (OU) Bob Brooks (OU) 1959—Bob Zimpfer (BG) COLLEGE ALL-STAR GAME 1976—Shafer Suggs (BSU) 1974—Tony Bell (BG) 1971-Phil Villapiano (BG) 1958-Jerry Colaner (BG 1969—John Spilis (NIÚ) 1967—Jon Brooks (KSU) **BLUE-GRAY GAME** 1983—Martin Bayless (BG) 1982—Rod Achter (UT) Bob Rowe (WMU) 1963-Bob Jencks (MU) 1979-Frank Lewandoski (NIU) 1962-Bob Reynolds (BG) 1979—Jeff Hrenya (KSU) 1974—John Ross (UT) 1961-Dick Grecni (OU) 1960—Bernie Casey (BG) Walt Beach (CMU) 1973-Gerald Tinker (KSU 1970—Phil Villapiano (BG) 1968—Roland Moss (UT) 1954-Mel Triplett (UT) 1936-Reino Nori (NIU) 1967-John Schneider (UT) 1966—Mike Weger (BG) 1961—Jerry Croft (BG) ALL-AMERICAN BOWL 1977-Ken Moore (NIU) Art Best (KSU) 1957—Jim Podoley (CMU) Dave Thelen (MU) 1976—Sherman Smith (MU) John Neuman (CMU) 1956-Jack Giroux (BG) 1975—Mike Biehle (MU) 1974—Jack Lambert (KSU) 1971—John Saunders (UT) 1955—Jack Hecker (BG) 1949-Mel Olix (MU) Mel Long (UT) Chuck Ealey (UT) Bob Houmard (OU) HULA BOWL 1969—Ken Crots (UT) 1961—Bill Triplett (MU) 1969-Bob Babich (MU) Todd Snyder (OÚ) COACHES' ALL-AMERICAN GAME 1975—Mike Franckowiak (CMU) 1974—Terry Schmidt (BSU) 1967—Tom Beutler (UT) 1964—Jim Gray (UT) 1962—Ed Chlebek (WMU)

Bob Reynolds (BG)

1961-Pete Joliff (UT)

1973—Mark Kellar (NIU) 1970—Gary Arthur (MU) 1969—Jim Corrigal (KSU) Bob Babich (MU) Todd Snyder (OU) 1967—Dale Livingston (WMU) 1965—Jim Todd (BSU) 1963—George Bork (NIU) High Rohrschneider (NIU) 1959—Bob Zimpfer (BG) 1956—Tom Troxell (MU) SENIOR BOWL 1984—Jim Bowman (CMU) 1981—Mike Hirn (CMU) 1977—Ron Johnson (EMU) 1975—Gene Swick (UT) Shafer Suggs (BSU 1971-Phil Villapiano (BG) 1970—Tom Duncan (UT) 1969-Bob Babich (MU) Todd Snyder (OU) 1968—Roland Moss (UT) 1967-John Schneider (UT) 1966—Mike Weger (BG) 1964—Skip Hoovler (OU) John Frick (OU) 1963—Bob Jencks (MU) Tom Nomina (MU) 1962-Dick Schulz (OU) 1961-Jerry Croft (BG) John Lomokowski (WMU 1960-Joe Dean (OU)

John Murray (UT)

Tom Troxell (MU) Jim Podoley (CMU) 1955—Dick Chorovich (MU) EAST-WEST SHRINE GAME 1980—Brian Cotton (EMU) 1979—Kirk Springs (MU) 1978—Jeff Groth (BG) 1977—Maurice Harvey (BSU) Ron Johnson (EMU) 1976—Rob Carpenter (MU) 1975-Steve Studer (BG) Shafer Suggs (BSU) Mike Green (OU) Gene Swick (UT) 1974—Don Seymour (UT) Mike Franckowiak (CMU) 1973—Tony Bell (BG)
Terry Schmidt (BSU)
1969—Mike Siwek (WMU) 1967—Tom Beutler (UT) 1966—Bob Rowe (WMU) 1964—John Frick (OU) 1962—Dick Schulz (OU) 1960—Bernie Casey (BG) Dick Grecni (OU)

1956-Roger Siesel (MU)

1946-John Kerns (OU) 1935-Art Lewis (OU) CAN-AM BOWL 1979—Dave Petzke (NIU) 1979—Dirk Abernathy (BG) 1978—Mark Miller (BG)

1984 All-Mid-American Conference Team

	First Tea	m Offense		
R Stan Hunter (Bowling Green) R John DeBoer (Central Michigan) T Tom Toth (Western Michigan) T Brian Vehar (Toledo) G John Berlan (Toledo)	Jr. Jr. Sr. Sr. Sr.	6-1 6-4 6-5 6-2 6-4	180 185 253 255 245	Dayton, Ohio Grosse Pointe, Michigan Orland Park, Illinois Euclid, Ohio Euclid, Ohio
G Todd Peat (Northern Illinois) C Brian Johnson (Bowling Green) E Mark Dowdell (Bowling Green) B Brian McClure (Bowling Green)	So. Sr. Sr. Jr.	6-2 6-4 6-3 6-6	274 230 205 200	Champaign, Illinois Mansfield, Ohio Akron, Ohio Ravenna, Ohio
RB Curtis Adams (Central Michigan) RB Steve Morgan (Toledo) RB Bernard White (Bowling Green) RK Mike Prindle (Western Michigan)	Sr. Sr. Jr. Sr.	6-0 5-10 5-9 5-9	185 187 200 160	Muskegon, Michigan Springfield, Ohio Pittsburgh, Pennsylvania Grand Rapids, Michigan
	First Tear	m Defense		
E Steve Hoyt (Toledo)	Sr.	6-2	209 210	Grove City, Ohio Muskegon, Michigan
DE Steve Sklenar (Central Michigan) DL Scott Kellar (Northern Illinois)	Jr. Jr.	6-4 6-3	258	Roselle, Illinois
L Pat Brackett (Central Michigan)	Sr. Jr.	6-2 6-4	240 262	Dearborn, Michigan Flint, Michigan
DL Brent Williams (Toledo) B John Offerdahl (Western Michigan)	Jr.	6-4	215	Ft. Atkinson, Wisconsin
B Mike Bevier (Central Michigan)	Sr. Sr.	6-1 5-7	215 172	Grosse Pointe, Michigan Warren, Ohio
B Mark Brandon (Toledo) B Jim Bowman (Central Michigan)	Sr.	6-2	205	Cadillac, Michigan
B Derrick Samuels (Kent State)	Sr. Jr.	5-8 5-8	180 175	Detroit, Michigan Dayton, Ohio
B Melvin Marshall (Bowling Green) P Todd VanKeppel (Northern Illinois)	Sr.	6-3	198	Valparaiso, Indiana
	Second Te	am Offens	е	
R Cliff Reed (Western Michigan)	Sr. Sr.	5-11 5-10	177 194	Benton Harbor, Michigan Detroit, Michigan
R Ken Hughes (Kent State) T Brian Bertoia (Ohio)	Sr.	6-4	259	Palatine, Illinois
T Dale Boone (Eastern Michigan)	Jr.	6-3 6-5	260 265	Westland, Michigan Traverse City, Michigan
G Terry Goodell (Central Michigan) G Greg King (Bowling Green)	Sr. Sr.	6-2	240	Cincinnati, Ohio
C Darryl Kershaw (Toledo)	Sr.	6-2	226	Columbus, Ohio
E Mike Leuck (Ball State) B Bob DeMarco (Central Michigan)	Sr. Sr.	6-3 6-1	245 190	Boswell, Indiana Monroe, Michigan
B George Swarn (Miami)	So.	6-0	200	Mansfield, Ohio
B Glenn Hunter (Ohio) B Derrick Nix (Kent State)	Sr. So.	5-10 5-8	197 198	Columbus, Ohio Lorain, Ohio
K Mario Ferretti (Eastern Michigan)	Jr.	6-1	220	North Muskegon, Michiga
	Second Te	am Defens	е	
DE Shawn Simms (Bowling Green) DE Bob Beemer (Toledo)	Sr. Jr.	6-1 6-4	200 215	Fremont, Ohio Concord, Michigan
L Doug Bartlett (Northern Illinois)	So.	6-2	230	Waverly, Illinois
DL Derrick Whitehead (Eastern Michigan) DL Joe Prchlik (Bowling Green)	Sr. Sr.	6-5 6-0	266 225	Detroit, Michigan Strongsville, Ohio
B Tim Colleran (Miami)	Sr.	6-2	208	Cleveland, Ohio
B Troy Dawson (Bowling Green) B Lee Hicks (Northern Illinois)	Jr. Sr.	6-4 5-9	215 190	New Concord, Ohio Rockford, Illinois
B Harold McGuire (Toledo)	Jr.	5-10	177	Woodlawn, Ohio
B Mike Kenealey (Central Michigan) B Ken Luckett (Western Michigan)	Sr. Jr.	6-1 6-2	190 179	Royal Oak, Michigan Detroit, Michigan
P Greg Johnson (Bowling Green)	So.	6-2	185	Cincinnati, Ohio
	Honorabl	e Mention		
R Carl Aikens (Northern Illinois)	Sr. So.	6-0 5-10	185 175	Chicago, Illinois Niles, Ohio
B Shawn Bonner (Ohio) L Steve Dailey (Miami)	Sr.	6-0	235	Cincinnati, Ohio
B Tony Fields (Eastern Michigan) K Gary Gussman (Miami)	So. Fr.	6-1 5-9	180 165	Detroit, Michigan Punta Gorda, Florida
B Steve Hoffman (Western Michigan)	Sr.	6-1	185	Flushing, Michigan
E Tom Kennedy (Ohio)	Sr. Sr.	6-1 5-10	210 210	Mogadore, Ohio Fostoria, Ohio
B Clayton Moore (Toledo) B Jay Neal (Ball State)	So.	6-0	210	Yorktown, Indiana
B Brad Saar (Ball State)	Jr. Jr.	6-1 6-3	220 240	Deerfield, Illinois Cincinnati, Ohio
T Bob Smith (Miami) E Kelly Spielmaker (Western Michigan)	So.	6-3	200	Grand Rapids, Michigan
B Jerome Stephens (Toledo)	Sr. Sr	6-0 6-4	204 235	Braceville, Ohio Oregon, Ohio

All Mid-American Conference Selections

(First Team Only)

BALL STATE
Rick Chitwood, c, 1983
Dave Naumcheff, wr, 1983
Kelly George, de, 1982
Sel Drain, db, 1982
Craig Newburg, int, 1981
Stevie Nelson, wr, 1981-80
Don Petrosius, g, 1980
Ray Hinton, te, 1980-78
Mark O'Connell, qb, 1980-77-76
Ray Hinton, te, 1978
Ken Kremer, dt, 1978-77
Rush Brown, dt, 1978-79
Bill Stahl, db, 1978
Rick Morrison, wr, 1977-76
Maurice Harvey, db, 1977-76
Mitch Hoban, og, 1976-75
Art Yaroch, qb, 1976
Art Stringer, de, 1975
Shafer Suggs, db, 1975

Shafer Suggs, db, 1975
Jim Neddeff, pk, 1975

BOWLING GREEN
Stan Hunter, wr, 1984
Brian Johnson, c, 1984
Bernard White, rb, 1984
Melvin Marshall, db, 1984
Mark Dowdell, te, 1983-84
Mark Emans, lb, 1982-83
Martin Bayless, db, 1982-83
Shawn Potts, wr, 1982
Brian McClure, qb, 1982-83-84
Andre Young, int, 1982
Jim Phelps, p, 1983-82-81
Bryant Jones, rb, 1981
John Spengler, pk, 1980-79

Todd Gates, dt, 1980
Jeff Groth, wr, 1978
Mike Wright, qb, 1978
John Obrock, ot, 1976
Steve Studer, c, 1975
Dave Preston, rb, 1974
Paul Miles, rb, 1973-72-71
Phil Polak, fb, 1973

John Czerwinski, t, 1972-71 Fred Sturt, g, 1972 Tom Hall, dt, 1972 Dennis Maupin, c, 1971 Phil Villapiano, de, 1970-69 Dave Finley, g, 1970 Joe Green, mg, 1969-68 Bob Zimpfer, fl, 1969 Honester Davidson, db, 1969

Eddie Jones, se, 1968 Charles Burley, lb, 1967 Jamie Rivers, e, 1966-65-64 Dick Wagoner, db, 1966 Mike Weger, db, 1966-65 Heath Wingate, c, 1966-65-64 Tony Fire, t, 1965 Joe Souliere, hb, 1965 Stew Williams, fb, 1965-64

Stew Williams, fb, 1965-64 Jay Cunningham, hb, 1964-63 Jerry Jones, t, 1964 Tom Reicosky, hb, 1964 Jim Wisser, fb, 1964 Bob Reynolds, t, 1962

Bob Heynolds, t, 1962 Gary Sherman, g, 1962-61 Ed Bettridge, c, 1962 Don Lisbon, hb, 1962 Asa Elsea, k, 1962 Dick Newsome, e, 1961 Jerry Croft, t, 1961-60

Jerry Colaner, g, 1960 Ron Blackledge, e, 1959 Bob Zimpfer, t, 1959-58 Bob Colburn, qb, 1959 Bernie Casey, hb, 1959 Ray Reese, g, 1958-57

Tom Colaner, e, 1958
Tim Murnen, g, 1957-56
Larry Baker, t, 1957
Kenneth Russell, t, 1956-55
Harold Peek c, 1956

Harold Peek, c, 1956 Vic DeOrio, hb, 1956 Jack Giroux, fb, 1956 Jack Hecker, e, 1955-54 Fred Koch, t, 1955 Jim Ladd, e, 1953-52 Fred Durig, fb, 1952

CENTRAL MICHIGAN John DeBoer, wr, 1984 Steve Sklenar, de, 1984 Mike Bevier, lb, 1984 Mike Mills, dt, 1983 Kevin Egnatuk, lb, 1983 Pat Brackett, dt, 1983-84 Jim Bowman, db, 1983-84 Chris McKay, og, 1982-83 Curtis Adams, rb. 1982-83-84 Ray Bentley, lb, 1982-81 Mike Hirn, te, 1981 Tony Vitale, t, 1981 Reggie Mitchell, rb, 1981 Bruce Brownie, db. 1981 Kurt Dobronski, de, 1981-80 Robert Jackson, db, 1980-79-78 Marty Smallbone, ot, 1980-79 Joe Maiorana, og, 1980 Chuck Stiver, dt, 1980 Gary Hogeboom, qb, 1979 Mike Ball, wr, 1979 Willie Todd, rb, 1979 Bill White, int, 1979 Tim Hollandsworth, lb, 1979 Tim Sopha, og, 1978-77 Rade Savich, pk, 1978 Wayne Schwalbach, te. 1977-76 Mose Rison, tb. 1977 Vondell Robertson, db. 1977 John Wunderlich, dt. 1976 Ed Rykulski, db. 1976 Mike Szymarek, ot. 1975 Walt Hodges, rb, 1975 John Neuman, dt, 1975 Bill Schmidt, lb, 1975 Jimmy Jones, db, 1975

EASTERN MICHIGAN
Tom Parm, wr, 1979
Ron Johnson, db, 1977-76
Rollie Hanson, og, 1977
Bobby Windom, tb, 1977
Tom Williams, de, 1977

KENT STATE Derrick Samuels, db. 1984 Russ Hedderly, lb, 1981 Charlie Grandjean, db, 1981-80 Jeff Morrow, p, 1979 Mike Zele, dt, 1978-77 Mike McKibben, de, 1978 Jack Lazor, lb, 1978-77-76 Tom Jesko, ot, 1977 Kim Featsent, wr, 1977-76 Paul Marchese, pk, 1977-76 Jack Lazor, Ib, 1977-76 Glenn Deadmont, dt, 1976 Cedric Brown, db, 1975-74 Larry Poole, rb, 1974-73 Henry Waszczuk, c, 1974 Larry Wiggins, og, 1974 Ken Dooner, te, 1974 Marvin Elliott, de. 1974 Larry Faulk, dt, 1974-73 Gary Pinkel, te. 1973-72 Gerald Tinker, se. 1973 Greg Kokal, qb, 1973 Walt Vrabel, dt, 1973 Jack Lambert, lb, 1973-72 Bernard Harmon, db, 1973 Fred Blosser, c, 1970-69 Jim Corrigal, dt, 1969-68-67 Don Nottingham, hb, 1969 Don Fitzgerald, fb, 1967-66 Lou Harris, db, 1967 Jon Brooks, g, 1966-65 Pat Gucciardo, db, 1965-64 Willie Asbury, fb, 1965 Ed Musbach, g, 1965

Bob Gusbar, e, 1960 Dick Mostardo, qb, 1958 Gino Gioia, e, 1956 Luke Owens, t, 1956 Mike Norcia, fb, 1955 Joe Barbee, t, 1954 Jim Cullom, fb, 1953 Al Kilgore, t, 1953-52

MIAMI Dave Williams, db, 1982 Jay Peterson, rb, 1982 Brian Pillman, int, 1982-83 Dave Pyles, t, 1981 John Lyons, e. 1981 John Zupancic, int. 1981 Greg Jones, rb. 1981-80 Kent McCormick, lb. 1980 Don Treadwell, wr. 1980 Dave Crowder, og, 1979
Doug Lantz, c, 1979
Kirk Springs, db, 1979-78
Jack Streicher, ot, 1978-77
Mark Hunter, rb, 1978 Greg Sullivan, de, 1978-77-76 Jack Glowik, mg, 1977-76 Rob Carpenter, rb, 1976-75 Chuck Benjamin, ot, 1975 Ricky Taylor, te, 1975 Sherman Smith, rb, 1975 Mel Edwards, de, 1975 Jim Feucht, dt, 1975 Ron Zook, db. 1975 Mike Biehle, ot, 1974-73 Pat Kief, og, 1974 Dave Draudt, pk, 1974 Brad Cousino, mg, 1974-73 Jay Fry, de, 1974 Chuck Varner, lb, 1974 John McVay, db, 1974 Joe Spicer, db, 1974 Jeff Rowlands, p, 1974 Dan Cunningham, c, 1973 Herman Jackson, de, 1973 Bill Blind, de, 1973 Mike Monos, lb, 1973 Dan Rebsch, db, 1973-72 Bob Hitchens, rb, 1972-71 Steve Kovacs, dt. 1972 Doug Krause, mg, 1971 Marc Smith, lb, 1971-70 Tim Raybuck, db, 1971
Mike Palija, e, 1970
Tim Fourtney, tb, 1970
Dick Adams, db, 1970-69
Dick Dougherty, dt, 1970 Gary Arthur, e, 1969-68-67 Dave Hutchins, t, 1969-68 Larry Thompson, g, 1969-68 Bob Babich, lb, 1968-67 Dick Boron, db, 1968 Errol Kahoun, dt, 1968 Merv Nugent, de, 1968 Bob Reiber, lb, 1968 Dave Tsaloff, g, 1967-66 Paul Krasula, c, 1967 Al Moore, hb. 1967-65 Bob Smith, db. 1967-66 Bruce Matte, qb, 1966-65 Joe Kozar, fb, 1966 John Erisman, e, 1966-65 John Shafer, t, 1966 Tom Stillwagon, c, 1965 Gary Durchik, e, 1965 Ed Philpott, t, 1965 Jim Bright, lb, 1965 Ernie Kellerman, qb, 1964-63 Dave Mallory, g, 1963 Tom Longworth, fb, 1963 Bob Jencks, e, 1962 Tom Nomina, t, 1962-61 Scott Tyler, hb, 1962 Bill Triplett, fb. 1961 John Moore, hb. 1960 Jerry Nowell, e, 1959 Gary Cobb, g, 1959-58

6-4

C Randy Sullivan (Miami)

Oregon, Ohio

Booker Collins, g, 1964

Dick Merschman, fb, 1962

Ron Kacic, t, 1958 Ed Hill, g, 1958 Harold Williams, hb, 1958 Mack Yoho, e, 1957 Pat Orloff, g, 1957 Jim Wahlke, c, 1957 Dave Thelen, fb, 1957-56 Bill Mallory, e, 1956 Tom Dimitroff, qb, 1956-55 Dean Porter, fb, 1956 Pres Bliss, e, 1955 Roger Siesel, t. 1955 Russ Giganti, g, 1955 Dick Mattern, c, 1955 Tirrel Burton, hb. 1955 Mel Baker, e, 1954 Tom Jones, t, 1954-53-52 Stan Jones, g, 1954 Dick Hunter, qb, 1954 Bob Wallace, hb, 1954 Ralph Zurbrugg, g, 1953 Tom Pagna, hb, 1953-52 John McVay, c, 1952 Al Sanders, g, 1952 Lloyd Williams, g, 1952 John Pont, hb, 1951-50-49 Jay Fry, g, 1951 Clive Rush, e, 1951 Don Green, t, 1951-50 Jim Bailey, e, 1951-50 Doc Urich, e, 1950-49-48 Dale Doland, g. 1950 Ernie Plank, t, 1949 Jack Bickel, hb. 1949 John Weaver, t, 1948-47 Mel Olix, qb, 1948-47 Paul Shoults, hb. 1948 Bill Hoover, e, 1947 Paul Dietzel, c. 1947 Ara Parseghian, hb, 1947

NORTHERN ILLINOIS Scott Kellar, dt, 1984 Todd Peat, og, 1984 Todd Van Keppel, p. 1984 Scott Bolzan, ot, 1983 Darryl Richardson, rb, 1983 Vince Scott, pk, 1983 Jeff Sanders, db, 1983 Brian Glasgow, te, 1982 Rich Barrent, og, 1982 Pete Roth, rb, 1982 Max Gill, int, 1982 Mike Chelovich, g, 1981 Mike Terna, lb, 1980 Dave Petway, db, 1980 Steve Claussen, de, 1979 Frank Lewandoski, lb, 1979, 77 Randy Clark, c, 1979-78 Dave Petzke, wr, 1978 Jim Hannula, p, 1978 Bob Gregolunas, lb, 1975

OHIO Ed Washington, wr, 1983 Sam Shon, qb, 1981 Ron Harter, k, 1981 Tony Carifa, rb, 1980 Don Puthoff, c, 1980 Mark Geisler, te, 1979 Steve Green, pk, 1979 Joe Callan, db, 1979 Kevin Babcock, rb, 1979-78 Steve Groves, de, 1979, 76 Steve Milano, ot, 1978 Andy Vetter, qb, 1977 Bob Weidaw, og, 1976 Arnold Welcher, tb, 1976 Greg Lockett, Ib, 1976 Mike Green, wr-p, 1975 Rod Day, mg, 1975 Ed Madison, ot, 1975-74 L. C. Lyons, rb, 1974 Gary Dourm, dt, 1974 Mike Nugent, db, 1974 Jeff Beams, t, 1973 Bert Dampier, db, 1972 Don Caldwell, t, 1972-71 Dave Juenger, fl, 1972 Jack LeVeck, lb, 1971 Al Benton, e, 1971-70 Bob Allen, e, 1971-70

Todd Snyder, e, 1969-68 Steve Robinson, lb, 1969-68 Ken Carmon, t, 1968-67-66 Jeff Robison, c, 1968 Cleve Bryant, qb, 1968 Dave LeVeck, hb, 1968 Bob Houmard, fb, 1968 Dick Conley, hb, 1967 Bob Brown, k, 1966 Ron Fowlkes, e, 1964-63 John Frick, t, 1964 Lance Tigyer, g, 1964 Ron Stepsis, t, 1964 Chuck Turner, e, 1964 Skip Hoovler, lb, 1964-63-62 Jim Albert, hb, 1963 Bob Babbitt, qb, 1962 Dick Schultz, t, 1962 Joe Dean, g, 1960 Dick Grecni, c, 1960 Dave Wagner, qb, 1960 Bob Harrison, hb, 1960 Bob Brooks, fb, 1960 Jim Massarelli, e, 1959 Ron Fenik, t, 1957 Erland Ahlberg, hb, 1954 Lou Sawchik, e, 1953 Lowell Anderson, c, 1953-51 Bob Penrod, g, 1953 Bill Frederick, ab. 1953 Al Schneider, t, 1951-50-49 Ed Roberts, hb. 1951 Milt Taylor, g, 1949 John Marco, e. 1948 Ed Zednik, g, 1947

TOLEDO Steve Morgan, rb, 1984 Brent Williams, dt, 1984 Steve Hoyt, de, 1984 Brian Vehar, ot, 1983-84 John Berlan, og, 1983-84 Mike Russell, de, 1983 Mark Brandon, db, 1983-84 Chuck Rowland, ot, 1982 Tony Lee, pk, 1982 Darryl Meadows, de, 1982 David Menefee, g, 1981 Mike Kennedy, db, 1981-80 Joe Conroy, de, 1978 Dave Hausfeld, db, 1977 Gene Swick, qb, 1975-74-73 Don Seymour, te, 1974 John Ross, se, 1974 Ed Scott, lb, 1974 Keith Young, g, 1973 Randy Whately, wr, 1973 Jeff Calabrese, wr, 1972 Bruce Arthur, qb, 1972 Joe Schwartz, rb, 1972-71 Willie Duke, dt, 1972 Pete Alsup, db, 1972 Chuck Ealey, qb, 1971-70-69 Don Fair, wr, 1971-70 Al Baker, e, 1971 Bob Rose, de, 1971-70 Mel Long, dt, 1971-70-69 John Niezgoda, lb, 1971-70-69 Gary Hinkson, db, 1971-70 John Saunders, db, 1971 Charlie Cole, fb, 1970 Bob Caverly, g, 1970 Ken Wilson, t, 1970 Steve Schnitkey, mg, 1970 Tom Duncan, db, 1970 Jim Rance, t, 1969 Tony Harris, hb, 1969 Ken Crots, k, 1969-68 Jim Tyler, de, 1969 Curtis Johnson, db, 1969-68 Roland Moss, HB, 1968-67 Mel Miller, g, 1968 Mel Tucker, de, 1968-67 Tom Beutler, mg, 1967-66-65 John Schneider, qb, 1967 Paul Elzey, lb, 1967 Ray Hayes, dt, 1967 Pete Kramer, e, 1967 John Brown, g, 1967 Don Wyper, t, 1967 John Flynn, db, 1967

Barry Sneed, lb, 1966
Henry Burch, e, 1966
Steve Erickson, g, 1965
Fred Zimmerman, de, 1965
Jim Gray, db, 1964
Wynn Lembright, t, 1963
Frank Baker, hb, 1961
Bob Smith, e, 1960
Occie Burt, hb, 1958
Frank Haladik, e, 1958
Gene Cook, e, 1957
Roy Hodge, e, 1957
Clayton Umbles, g, 1956
George Machoukas, c, 1954
Mel Triplett, fb, 1954
Dick Gordon, t, 1952
Rick Kaser, hb, 1952

WESTERN MICHIGAN Tom Toth, OT, 1984 Mike Prindle, PK, 1984 Shawn Faulkner, rb, 1983 John Offerdahl, lb. 1983-84 Matt Meares, c. 1982-81 Bob Phillips, wr, 1982-81 Duane Wilson, t, 1982 Mark Kujacznski, db, 1982 Allen Hughes, int, 1981-80 Bobby Howard, rb, 1980-79 Bud Sitko, ot, 1980 Jim Hinkle, de, 1980 George Bullock, db, 1980 Alton Laupp, p, 1980 Mark Lootens, og, 1979 Matt Murphy, int, 1979 Eric Manns, lb, 1979-78 Jerome Persell, tb, 1978-77-76 Dave Bordine, og, 1978 Pat Hume, db, 1978 Rocco Moore, ot, 1976 Mike Sitko, c. 1976 Dave Gapinski, db. 1976 Dom Riggio, lb, 1973-72 Mike Carter, db, 1973 Ron Karlis, db, 1972 Dan Arbour, de, 1972 Fred Hicks, c, 1972 Larry Cates, hb, 1972-71 Larry Ulmer, g, 1972-71 Bernard Thomas, dt, 1972-71 Bill Slater, de, 1971 Tom Elias, lb, 1971-70 Vern Davis, db, 1970 Roger Lawson, fb, 1970 Greg Flaska, e, 1970 Keith Volk, g, 1969 Mike Siwek, dt, 1969 Dave Hudson, db, 1968-67 Jerry Collins, de, 1968-67 Gene Hamlin, c. 1967 Dale Livingston, k, 1967-66 Bob Rowe, dt. 1966 Marty Barski, db, 1965 Ken Moon, de, 1964 Chuck Liedtke, g, 1963 Ed Chlebek, qb, 1961 Dennis Holland, e, 1961 John Lomokowski, t, 1960 Lovell Coleman, hb, 1958 Floyd Stollsteimer, db, 1952-51 Tom Morris, db, 1951 Pat Clysdale, e, 1949 Chuck Schoolmaster, c, 1949-48

All MAC Selections from teams no longer in conference: BUTLER Jack Murphy, t, 1948 Francis Moriarty, hb, 1948

CINCINNATI
Bill Shalosky, g, 1952-51-50
Don Grammer, t, 1952
Gene Rossi, qb, 1952-51-50
Dom DelBene, hb, 1952
Terry Boyle, dg, 1952
Don Fritz, de, 1952
Dick Goist, db, 1952
Glenn Sample, db, 1952-51
Dick Jarvis, e, 1951
Frank Middendorf, c, 1951-50
Andy Matto, t, 1951

Jim Dougherty, fb, 1951-48 Bob Stratton, db, 1951-50 Jim Kelly, e, 1950-49 Lee Haslinger, g, 1949 Tom O'Malley, qb, 1949 John Vilkowski, g, 1948-47 Dick Langenbeck, t, 1947 Roger Stephens, hb, 1947

MARSHALL Andy Socha, rb, 1966

Kent Bishop (Toledo)

Dan Dalrymple (Miami)

Gary Humbert (Toledo)

Ed Konopasek (Ball State)

Dave Dean (Central Michigan)

Tom Good, lb, 1965-64 Jim Cure, e, 1964-63-62 Jack Mahone, rb, 1964 Bill Winter, lb, 1964 Larry Coyer, db, 1964 Mike Hicks, t, 1963 Rucker Wickline, c, 1961 Millard Fleming, rb, 1961 Bob Wagner, qb, 1957 Cagle Curtis, hb, 1957 Bob McCollins, g, 1955 Len Hellyer, hb, 1955 Albie Maier, g, 1954

WESTERN RESERVE Dick Delaney, e, 1952 Al Feeney, de, 1952-51 Harold Carroll, db, 1952 Len Corbin, hb, 1949 Ed Lewis, g, 1948 Cass Sisler, e, 1947 Warren Lahr, hb, 1947

1984 MAC All-Academic Football Team

P	layer (School)	Pos.	Class	GPA	Major	Hometov
J	oe Andrews (Ohio)	OL	Sr.	3.06	Chemical Engineering	Gaylord,
S	tefan Craig (Kent State)	OL	So.	3.60	Arts & Sciences	Columbi
	an Feely (Northern Illinois)	OL	Sr.	3.31	Operations Mgt.	Lombard
D	ave Macri (Kent State)	OL	Jr.	3.10	Industrial Arts	Bay Villa
D	ave Stainbrook (Ohio)	OL	Sr.	3.01	Electrical Engineering	Amherst
R	obert Stebbins (Central Michigan)	TE	So.	3.83	Undecided	Livonia.
J	ohn DeBoer (Central Michigan)	WR	Jr.	3.68	Accounting	Grosse F
D	ennis Swearingen (Ohio)	QB	Jr.	3.36	Accounting	Martins I
K	en Granader (Toledo)	RB	Sr.	3.00	Political Science	Birmingh
T	ed Hollern (Central Michigan)	FL	Sr.	3.12	History	Grand Ra
S	teve Dailey (Miami)	DT	Sr.	3.30	Zoology/Pre-Med	Cincinna
J	oe Prchlik (Bowling Green)	NT	Sr.	3.21	Geography	Strongsv
M	like Willis (Ball State)	DT	Jr.	3.52	Computer Science	Griffith,
D	an Cohen (Eastern Michigan)	LB	Sr.	3.32	Management	Farming
Ji	m Durham (Eastern Michigan)	LB	Sr.	3.38	Political Science	Mt. Clem
M	ark Fioritto (Ball State)	LB	Sr.	3.41	Secondary Education	Elkhart, I
S	teve Sklenar (Central Michigan)	LB	Jr.	3.86	Finance	Muskego
				Hon	orable Mention	

QB OL

DT

OL

Sr. 3.50 Pre-Medicine
So. 3.00 Physical Education
Sr. 3.29 Finance/Data Proc.
Sr. 3.10 Mechanical Engineering
So. 3.12 Computer Science

ia, Missouri rd, Illinois lage, Ohio t. Ohio Michigan Pointe, Michigan Ferry, Ohio ham, Michigan Rapids, Michigan ati, Ohio sville, Ohio Indiana gton Hills, Michigan mens, Michigan Indiana on, Michigan

Toledo, Ohio Port Clinton, Ohio Midland, Michigan Cincinnati, Ohio Griffith, Indiana

MAC All Academic Selections

BALL STATE Mike Willis, dt, 1984 Mark Fioritto, lb, 1984 Mike Leuck, te, 1983 Jim Smith, lb, 1982 Rick Chitwood, ot, 1982-83 Mark Warlaumont, rb, 1982-81 Frank Kurth, wr, 1982-81 Reid Willen, db, 1982-81-80 Gary Reese, ot, 1981-80-79 Tim Clary, wr, 1980-79-78 Phil Debes, lb, 1982-80 Jeremiah Gunn, db, 1980 Rick Bostater, ot, 1979-78-77 Kelly George, lb, 1979 Jim Casey, db, 1979 Mark Eddy, og, 1977 Dave Wilson, ob, 1977 Art Yaroch, qb, 1976 Jim Neddeff, pk, 1976 Dave Maclean, Ib, 1976 Tim Irelan, de, 1975 Jim Micklos, te, 1974-73 Rick Kutche, lb, 1974 Paul Mills, db, 1974 Bob Irvin, t, 1973 Terry Schmidt, db, 1973

BOWLING GREEN
Joe Kastl, ol, 1983-84
Joseph Prchlik, dt, 1982
Dave Hagaman, t, 1982-81
Larry Stratton, lb, 1983-82-81
Chip Otten, rb, 1982-80
Dayne Palsgrove, qb, 1981
Dan Shetler, wr, 1980
Mike Callesen, lb, 1979-78
Jac Tomasello, db, 1979
Mike Wright, qb, 1978
Mark Wichman, ot, 1977

Dave Dudley, wr, 1977-76
Mark Miller, qb, 1977
Greg Kampe, db, 1977-76
Dave Preston, tb, 1976-75
John Boles, wr, 1975-74
Joe Russell, lb, 1974-73
Dave McMichael, c, 1973-72
Hal Watz, qb, 1973-72
Don Plusquellic, qb, 1971-70
Gary Schaefer, db, 1971
Lawrence Kelly, db, 1970-69-68
Al Silva, g, 1968
Ernest George t, 1967
Jim Perry, rb, 1967-66
Frank Harpold, t, 1966
Heath Wingate, c, 1966-65

CENTRAL MICHIGAN Robert Stebbins, te, 1984 Steve Sklenar, lb. 1984 Ted Hollern, sb, 1983-84 John DeBoer, wr, 1983-84 Kevin Egnatuk, lb, 1983 Mike Fitzsimmons, de, 1982 Mike Mills, dt, 1982-83 Dale Bennis, lb, 1982-83 Bret Hyble, lb, 1981-80 Mike Ball, wr, 1979-78 Mark Sankovitch, lb, 1979-78 William While, dt, 1979 Bob Miller, de, 1978 Larry Hall, de, 1977 Bryan Gross, lb, 1977 John Wunderlich, dt, 1976-75-74 John Kloc, og, 1976-75 Ed Rykulski, db, 1975 Mike Franckowiak, bq-pk, 1974 Tom Ray, db, 1974-73

EASTERN MICHIGAN Jim Durham, lb, 1984 Michael Lewis, db, 1983
Dan Cohen, lb, 1983-84
Todd Seroka, te, 1982-83
Mike Hawks, mg, 1982
Mike Dailey, lb, 1983-82-81
Manny Rodriguez, c, 1980
Mike Plungis, dt, 1980
John Austin, dl, 1979-78
Terry Butz, c, 1977-75-74
Al Slamer, dt, 1977-76
Rod Slater, tb, 1976-75
Rod Luplow, og, 1975
Dave Spencer, k, 1975
Rick Franz, mg, 1975
Dave Piegols, rb, 1973

KENT STATE Stefan Craig, ol, 1984 Dave Macri, ol, 1984 Jerry Grisko, og, 1982 Kevin Kuhar, ot, 1980 Jon Dwyer, rb. 1980 Kurt Pakan, og, 1979-78 Mike McKibben, de, 1978-75 Mike Huth, p, 1978-76 Kim Featsent, wr, 1977-76 Mike Whalen, ob, 1977 Terry Pirman, ot, 1976-75 Rick Christie, de-ot, 1976-74 Henry Waszczcuk, c, 1974 Carlos Cato, wr, 1973 Herb Page, k, 1973 Gerald Tinker, se, 1972 Dave Korns, t, 1972 Daryl Hall, rb, 1972-71 Mark Reiheld, db, 1972-71 Chuck Lori, dt, 1971-70 Tommy McDonald, db, 1971-70 Jeff Murphy, e, 1970 Jack Baker, g. 1970-69

Nelson Bobb, g, 1968 Clark Pinkerton, lb, 1968 John Lesky, lb, 1968 Ron Swartz, qb, 1967-66 Lu Gatewood, b. 1966 Charlie Stikes, b, 1966 Willie Asbury, fb, 1965 Fred Gissendaner, wb, 1965

Steve Dailey, dt, 1984 Doug Geyer, ol, 1983 Sean O'Toole, og, 1982 B. J. Kelley, mg, 1981 John Zupancic, dt, 1980 Matt Mazur, ot, 1979-78 Gerry Glowik, dt, 1979 Randy Gunlock, c, 1976 Drew Nieman, s, 1976 Chuck Miller, og, 1974 Jay Fry, de, 1974-72 Joe Gardner, lb. 1973-72 Andy Pederzolli, db, 1973-72 Dave Cripe, dt, 1972 Dale Wernecke, c, 1971-70 Jav Bennett, ob. 1970-68 Jeff Lieberman, b, 1969-68 Joe Minotti, rb. 1967 Dan Gerhardt, db. 1967 Bruce Matte, qb, 1965 Jim Goodfellow, k, 1965 Tom Stillwagon, c, 1965 Jim Bright, lb, 1965 Wayne Warden, lb, 1965 Frank Dwyer, e, 1965

NORTHERN ILLINOIS Dan Feely, ol, 1984 Rich Burns, db, 1983-82-81 Vince Scott, pk, 1981 Dave Petway, db, 1980-79-78 Jim Hannula, ot, 1980, p, 1979 Dave Skowronski, wr, 1979 Mark Stuart, db, 1978-77 Paul Hudetz, og, 1978 Dean Schultz, mg, 1977 Sam Boskovich, de, 1977 Frank Lewanboski, lb, 1977 James Jacobson, ot, 1976 Rick Burkhart, cb. 1976 Jerry Golsteyn, qb, 1975 Ed Klingberg, mg, 1974 Tom Neubert, t, 1973 William Tyler, g, 1973 John Hildebrandt, g, 1973 Mark Collar, wr, 1973

Jeff Eckman, dt, 1973

Jim Tedeschi, lb, 1973

Joe Andrews, ol, 1984 Dave Stainbrook, ol, 1984 Dennis Swearingen, qb, 1984 Donny Harrison, qb, 1982-83 Greg Puthoff, t, 1981 Doug Hale, t, 1981 Todd Yoho, 1981-80-79 Neal Seymour, 1980 Mark Geisler, te. 1979-78-77 Jim Givens, db, 1979-78-77 Kevin Babcock, rb. 1979 Steve Groves, de. 1979 Michael Johnson, dt. 1979 Henry Jontony, dl, 1978 Bob Weidaw, og, 1977-76-75 Ted Librizzi, dt, 1977-76 John Barrington, te, 1976-75 Wally Sonnie, dt, 1975 Steve Miller, de, 1975 Roger Koepfle, lb, 1975 Jeff Pertz, ot, 1974

Mike Nugent, db, 1974 Bill Gary, rb, 1973 Larry Knorr, de, 1973 Greg Lieb, db, 1973-72 Jim Ostrosky, t, 1972 Larry Young, g, 1972-71 Mike Williamson, dt, 1972-71 Chuck Kemper, t, 1971 Jim Kozlowski, rb, 1971 John Roush, fb, 1971-70-69 Mike Lemon, lb, 1971 Rick Hawkins, db, 1971-70-69 Mike Wojczuk, g, 1970 Steve Skiver, qb, 1970-69-68 Jim Kensinger, ob, 1970-69 Craig Rader, db. 1969-67 Mike Schott, db, 1969-68-67 Frank Peters, t, 1968-67 Bob Beach, e, 1967-66

TOLEDO Ken Granader, rb, 1984 Tony Lee, pk, 1982-83 Joe Yanowsky, g, 1981 Mike Matz, t, 1981-83 Tad Wampfler, db, 1981-80 Pete Kasper, mg, 1980 Don Yanowsky, og, 1980 Thomas Weaver, rb, 1979 Mark Sutter, db, 1978-77

Mike Grayson, dl, 1978

Elmer Wanke, g, 1967

Billy Biggs, e, 1966-65

Mike Christian, t, 1966

Bob Jackson, db, 1967-66

Jeff Hepinstall, ob, 1977, wr, '75 Mike Bell, de, 1976 Aaron Bivins, mg, 1976 Jack Rohal, cb, 1976 John Ross, wr. 1974 Ed Scott, lb, 1974 Mike Osborne, dt, 1973-72 Mike Archambeau, c, 1972-71 Joe Schwartz, rb, 1972-71-70 Don Fair, e, 1971-70-69 Jerry Krugh, g, 1970-69 Dave Penn, db, 1969-68 Steve Beier, lb, 1968 Mike Holobetz, b. 1966 Mel Miller, t, 1966 Bill Sammons, e, 1965

WESTERN MICHIGAN Matt Meares, c, 1982-81 Mike Gary, db, 1983-82-81 John Fiedler, te. 1981-80 Les Garrett, lb, 1981-80 Tom Henry, te, 1979 Alton Laupp, pk, 1979 Dave Corning, lb, 1976-75 Dave Gapinski, db, 1975 Jay Mumford, db, 1975 Jack Reinelt, og, 1974 Mark Ludell, de, 1974 Tom Baetens, dt, 1974 Dan Arbour, de, 1973-72 Larry Ulmer, g, 1972-71 Bob Gavinski, e, 1972-71 Larry Cates, rb, 1972 Pete Aseritis, lb, 1972-71 Dale Wendell, db. 1971 Jon Bull, t, 1970-69-68 Steven Swinehart, db. 1970 Lee Thompson, e. 1969 Keith Volk, g, 1969-68-67 Al Bush, c, 1969-68 Tom Byszkewicz, e, 1968 James Pritchett, t, 1968 Ed Snyder, db, 1968 Glenn Cherup, e, 1967-66 Paul Minnis, t, 1967 Dennis Bridges, g, 1967-65 Marty Barski, rb, 1967-66-65 Ken Dersey, g, 1966

MAC All Academic Selections from teams no longer in conference: MARSHALL John Kinney, lb, 1968-67 Vic Ferrari, e, 1966

MAC Players Earn Academic All-America Honors

A total of five Mid-American Conference football players have earned either first or second team Academic All-America honors in the last two years, bringing the total to 25 MAC players who have earned that distinction since 1968.

Last year, Central Michigan's John DeBoer earned first team honors in the balloting by the College Sports Information Directors of America (CoSIDA) and Steve Dailey of Miami was a second team choice. In 1983, Ball State's Rick Chitwood and Toledo's Michael Matz were first team choices, and Central Michigan's Kevin Egnatuk was a second team choice.

A complete list of the Academic All-America selections from the MAC follows.

First Team	Second Team					
John DeBoer (Central Michigan)	1984	Steve Dailey (Miami)	1984			
Rick Chitwood (Ball State)	1983	Rick Chitwood (Ball State)	1982			
Michael Matz (Toledo)	1983	Les Garrett (Western Michigan)	1981			
Mark Geisler (Ohio)	1977	Tim Clary (Ball State)	1978-79-80			
John Boles (Bowling Green)	1975	Tad Wampfler (Toledo)	1980			
Andy Pederzoli (Miami)	1973	Ted Librizzi (Ohio)	1977			
John Roush (Ohio)	1971	Dave Preston (Bowling Green)	1976			
John Bull (Western Michigan)	1970	Jim Jacobsen (Northern Illinois)	1976			
Steve Skivar (Ohio)	1970	John Wunderlich (Central Michigan)	1975-76			
Mike Schott (Ohio)	1969	Joe Russell (Bowling Green)	1975			
Frank Peters (Ohio)	1968	Bob Weidaw (Ohio)	1975			
Transport Control		John Boles (Bowling Green)	1974			
		Dan Arbour (Western Michigan)	1973			

CMU Trio Stars On Field and In Classroom



CMU's Steve Sklenar, John DeBoer and Kevin Egnatuk

Three fifth-year seniors from Central Michigan epitomize the term student-athlete. John DeBoer, Kevin Egnatuk and Steve Sklenar have all earned first team All-MAC honors and all have grade point averages of 3.64 or better. All three players will be taking graduate courses in addition to finishing up work on their undergraduate degrees this fall.

DeBoer, a split end from Grosse Pointe, was a first team Academic All-America and a third team All-America selection last year. Despite playing in a run-oriented offense, he is threatening the MAC career records for pass receiving yards and touchdown passes. He has caught 67 passes for 1,481 yards and 15 touchdowns. DeBoer has a 3.64 grade point average, majoring in accounting.

Egnatuk, an outside linebacker from East Lansing, missed almost all of last season with a broken bone in his foot, and received an additional year of eligibility. In 1983, he made 112 tackles, 23 of them for losses totalling 112 yards, and was selected first team All-MAC and second team Academic All-America, Egnatuk has a 3.67 grade point average, majoring in finance.

Sklenar, an outside linebacker from Muskegon, rose to prominence last year following the injury to Egnatuk. In two years as a starter on the CMU defense, he has made a total of 106 tackles. 15 of them for losses. Last season, he earned first team All-MAC and first team Academic All-MAC honors. Sklenar has a 3.82 grade point average, majoring in accounting.

MAC Players and Teams Rank High In NCAA Stats

Once again in 1984, Mid-American Conference players and teams are prominent in the final NCAA Division I-A statistics.

The names of 19 different MAC players appear among the top 25 in the nation in individual statistics a total of 31 times, and MAC teams appear a total of 18 times in the team statistical categories. A complete list of MAC players and teams who rank among the NCAA leaders follows.

Team Statistics

				Passing Ya
Category Total Offense	School Central Michigan	Rank 25th	Statistics 392.5 YPG	Pass Receiv
Rushing Offense	Central Michigan	16th	232.1 YPG	
Passing Offense	Bowling Green	8th	269.1 YPG	
Passing Efficiency	Central Michigan Bowling Green	3rd 17th	147.1 P.E. 133.9 P.E.	All-Purpose Yardage
Scoring Offense	Bowling Green	14th	29.7 PPG	(Rush, Rec.
Total Defense	Central Michigan Toledo Bowling Green	4th 5th 19th	262.3 YPG 264.4 YPG 297.4 YPG	KOR, PR)
Rushing Defense	Central Michigan Toledo	7th 9th	99.3 YPG 107.4 YPG	Interception
Passing Defense	Bowling Green Kent State	15th 19th	150.5 YPG 154.6 YPG	Field Goals
Scoring Defense	Toledo Central Michigan Northern Illinois	4th 8th 23rd	12.2 PPG 12.8 PPG 17.1 PPG	Scoring
Turnover Margin	Western Michigan Central Michigan	9th 15th	+ 1.27/game + 1.09/game	Kickoff Ret

Individual Statistics

Rushing Yardage	Curtis Adams (CMU)	4th	120.4 YPG
	George Swarn (MU)	6th	116.5 YPG
	Steve Morgan (UT)	14th	103.4 YPG
	Bernard White (BGSU)	21st	94.2 YPG
Total Offense	Brian McClure (BGSU)	7th	259.3 YPG
Passing Efficiency	Bob DeMarco (CMU)	9th	144.20 P.E.
	Brian McClure (BGSU)	17th	133.86 P.E.

Pass Completions	s Brian McClure (BGSU)	2nd	23.9 CPG
Passing Yardage	Brian McClure (BGSU)	7th	2,951 yards
Pass Receiving	Mike Leuck (BSU) Bernard White (BGSU) Mark Dowdell (BGSU) Stan Hunter (BGSU)	10th 11th 18th	6.0 CPG 5.1 CPG 5.0 CPG 4.7 CPG
All-Purpose			
Yardage (Rush, Rec., KOR, PR)	George Swarn (MU) Curtis Adams (CMU) Bernard White (BGSU) Steve Morgan (UT) Derrick Nix (KSU)	6th 9th 12th 13th 24th	146.9 YPG 142.7 YPG 130.5 YPG 127.7 YPG 116.3 YPG
Interceptions	Mark Brandon (UT) Ken Luckett (WMU) Derrick Samuels (KSU) Troy Dawson (BGSU)	9th 20th 20th 20th	0.55 IPG 0.45 IPG 0.45 IPG 0.45 IPG
Field Goals	Mike Prindle (WMU) Gary Gussman (MU)	2nd 25th	2.19 FG/gam 1.36 FG/gam
Scoring	Mike Prindle (WMU) Bernard White (BGSU) Curtis Adams (CMU)	12th 12th 19th	8.2 PPG 8.2 PPG 7.8 PPG
Kickoff Returns	Ricky Mitchell (NIU) Joe Boxley (BGSU) Cliff Reed (WMU) Terrell Smith (BSU)	# 17th 18th 24th	22.8 YPR 22.6 YPR 22.5 YPR 22.0 YPR

*Leuck is one game short of the NCAA minimum (9). He would rank 4th if he qualified.

11th

Shawn Bonner (OU)

#Mitchell is one return short of the NCAA minimum. He would rank 15th if he qualified.

57

Punt Returns

1984 MAC Standings

	CC	NFF	RENCE				AL	L GA	MES			
	W	L	T	PCT	PTS	OPP	W	L	T	PCT	PTS	OPP
Toledo*	7	1	1	.833	130	82	8	2	1	.773	174	134
Bowling Green	7	2	0	.778	258	139	8	3	0	.727	327	198
Central Michigan	6	2	1	.722	220	107	8	2	1	.773	282	141
Ohio	4	4	1	.500	128	183	4	6	1	.409	134	264
Northern Illinois	3	5	1	.389	99	128	4	6	1	.409	153	188
Miami	3	5	0	.375	120	112	4	7	0	.364	175	221
Ball State	3	5	0	.375	104	199	3	8	0	.273	134	275
Western Michigan	3	6	0	.333	151	192	5	6	0	.454	234	213
Kent State	3	6	0	.333	111	140	4	7	0	.364	135	199
Eastern Michigan	2	5	2	.333	127	166	2	7	2	.273	151	221

TOTAL OFFENCE

1984 MAC Team Statistics

TOTAL DEFENSE

	TOTAL OFF	ENSE					OTAL DE	LIVOL			
	Plays	Yards	YPP	TD	YPG		Plays	Yards	YPP	TD	YPG
Central Michigan	776	4318	5.6	38	392.5	Central Michigan	743	2883	3.9	15	262.3
Bowling Green	815	4287	5.3	39	389.7	Toledo	746	2908	3.9	12	264.4
Western Michigan	795	3678	4.6	22	334.4	Bowling Green	755	3271	4.3	23	297.4
Miami	710	3363	4.7	19	305.7	Northern Illinois	798	3463	4.3	20	314.8
Ohio	799	3274	4.1	14	297.6	Kent State	759	3554	4.7	24	323.1
Ball State	781	3212	4.1	16	292.0	Miami	788	3845	4.9	24	349.5
Toledo	771	3210	4.2	19	291.8	Ohio	762	3919	5.1	29	356.3
Kent State	785	3029	3.9	13	275.4	Western Michigan	778	3931	5.1	24	357.4
Northern Illinois	744	3006	4.0	17	273.3	Ball State	801	4085	5.1	30	371.4
Eastern Michigan	643	2975	4.6	15	270.5	Eastern Michigan	844	4212	4.9	24	382.9

RUSHING OFFENSE RUSHING DEFENSE Plays Yards YPP TD YPG

Central Michigan	565	255/	4.5	23	232.1	Central Michigan	424	1092	2.0	3	99.0
Miami	502	1983	4.0	11	180.3	Toledo	412	1181	2.9	6	107.4
Eastern Michigan	417	1774	4.3	8	161.3	Northern Illinois	528	1589	3.0	12	144.5
Western Michigan	493	1746	3.5	13	158.7	Western Michigan	464	1615	3.5	13	146.8
Toledo	504	1654	3.3	12	150.4	Bowling Green	467	1616	3.5	15	146.9
Ohio	520	1528	2.9	9	138.9	Kent State	490	1853	3.8	17	168.5
Kent State	478	1382	2.9	13	125.6	Eastern Michigan	519	1886	3.6	13	171.5
Bowling Green	399	1327	3.3	17	120.6	Miami	482	2000	4.1	17	181.8
Northern Illinois	433	1121	2.6	5	101.9	Ohio	477	2018	4.2	21	183.5
Ball State	400	962	2.4	7	87.5	Ball State	537	2228	4.1	12	202.5
				DAS	SING	OFFENSE					
				LHO	SING	OLITINOL					

	ATT	COMP	INT	PCT	YARDS	TD	YPG
Bowling Green	416	265	13	.637	2960	21	269.1
Ball State	381	215	22	.564	2250	8	204.5
Ohio	291	161	16	.553	1960	5	178.2
Western Michigan	302	173	10	.573	1932	9	175.6
Northern Illinois	311	160	20	.514	1885	12	171.4
Central Michigan	211	121	4	.573	1761	15	160.9
Kent State	307	147	16	.479	1647	0	149.7
Toledo	267	147	17	.551	1556	7	141.5
Miami	208	117	11	.563	1380	8	125.5
Eastern Michigan	226	105	10	.465	1201	7	109.2

		PASSING	DEFEN	ISE			
	ATT	COMP	INT	PCT	YARDS	TD	YPG
Bowling Green	288	145	20	.503	1655	8	150.5
Kent State	269	147	13	.546	1701	7	154.6
Toledo	334	175	21	.524	1727	6	157.0
Central Michigan	319	182	17	.571	1791	9	162.8
Miami	306	178	11	.582	1845	7	167.7
Ball State	264	139	10	.527	1857	18	168.8
Northern Illinois	270	157	12	.581	1874	8	170.4
Ohio	291	161	7	.553	1960	8	178.2
Western Michigan	314	191	16	.608	2316	11	210.5
Eastern Michigan	325	196	13	.603	2326	11	211.5

	NET PUNTING						PUNT RETURNS			KICKOFF RETURNS				
	No	Yards	Avg	Ret	Yards	Net		No	Yards	Avg		No	Yards	Avg
BG	58	2305	39.7	20	102	38.0	BSU	9	92	10.2	BSU	43	892	20.7
KSU	64	2436	38.1	16	94	36.6	OU	27	260	9.6	WMU	36	717	19.9
EMU	72	2733	37.9	34	215	35.0	WMU	22	206	9.4	UT	27	517	19.1
NIU	78	3015	38.7	39	292	34.9	KSU	31	254	8.2	NIU	29	555	19.1
WMU	53	1984	37.4	18	168	34.3	UT	35	270	7.6	BG	32	586	18.3
UT	68	2538	37.3	31	226	34.0	NIU	29	189	6.5	EMU	38	695	18.3
MU	55	2159	39.3	36	378	32.4	CMU	26	166	6.4	MU	37	662	17.9
OU	69	2334	33.8	29	165	31.4	BG	27	143	5.3	CMU	22	358	16.3
BSU	65	2215	34.1	27	179	31.3	MU	27	142	5.2	OU	38	618	16.3
CMU	56	1612	28.8	12	65	27.6	EMU	17	62	3.6	KSU	35	552	15.8
		50.00								A 134 2				

SCORING OFFENSE

SCORING DEFENSE

	TD	KX	OX	FG	SA	PTS	PPG		TD	KX	OX	FG	SA	PTS	PPG
Bowling Green	41	34	5	11	2	327	29.7	Toledo	15	15	0	9	1	134	12.2
Central Michigan	38	34	1	6	0	282	25.6	Central Michigan	15	11	1	12	1	141	12.8
Western Michigan	23	18	1	24	2	234	21.3	Northern Illinois	21	19	0	13	2	188	17.1
Miami	19	16	0	15	0	175	15.9	Bowling Green	26	22	1	6	0	198	18.0
Toledo	20	17	2	11	0	174	15.8	Kent State	24	21	1	10	1	199	18.1
Northern Illinois	18	15	3	8	0	153	13.9	Western Michigan	26	25	0	10	1	213	19.4
Eastern Michigan	17	16	0	11	0	151	13.7	Miami	27	21	2	10	2	221	20.1
Kent State	14	11	1	12	1	135	12.3	Eastern Michigan	26	20	3	13	0	221	20.1
Ohio	15	14	0	10	0	134	12.2	Ohio	30	24	3	18	0	264	24.0
Ball State	16	12	0	8	1	134	12.2	Ball State	31	27	0	20	1	275	25.0

TURNOVER MARGIN

	Rec. Fumb.	Fumb. Lost	Intercptn's	Had Int.	Margin	Per Game
Western Michigan	16	8	16	10	+ 14	+ 1.27
Central Michigan	12	13	17	4	+ 12	+ 1.09
Northern Illinois	11	8	20	12	+11	+ 1.00
Toledo	16	11	21	17	+ 9	+ 0.82
Eastern Michigan	15	10	13	10	+ 8	+ 0.73
Miami	12	8	11	11	+ 4	+ 0.36
Kent State	17	13	13	16	+ 1	+ 0.09
Ohio	16	10	7	16	- 3	-0.27
Bowling Green	7	17	20	13	- 3	-0.27
Ball State	11	16	10	22	-17	- 1.55

1984 MAC Individual Statistics

TOTAL OFFENSE

	Plays	Yards	Avg	TD	YPG	
Brian McClure (Bowling Green)	466	2852	6.1	23	259.3	
Steve Hoffman (Western Michigan)	314	1706	5.4	9	155.1	
Bob DeMarco (Central Michigan)	245	1583	6.5	13	143.9	
Stu Rayburn (Kent State)	344	1413	4.1	3	128.5	
A. J. Sager (Toledo)	302	1387	4.6	7	126.1	
Curtis Adams (Central Michigan)	222	1204	5.4	13	120.4	
Neil Britt (Ball State)	219	1083	4.9	2	120.3	
Todd Rollins (Miami)	222	1063	4.8	6	118.1	
Dennis Swearingen (Ohio)	272	1290	4.7	6	117.3	
George Swarn (Miami)	271	1282	4.7	6	116.5	

RUSHING

	Rushes	Yards	Avg	TD	YPG	
urtis Adams (Central Michigan)	222	1204	5.4	13	120.4	
eorge Swarn (Miami)	270	1282	4.7	6	116.5	
teve Morgan (Toledo)	305	1137	3.7	10	103.4	
ernard White (Bowling Green)	247	1036	4.2	15	94.2	
tis Cheathem (Western Michigan)	190	778	4.1	6	86.4	
lenn Hunter (Ohio)	228	800	3.5	5	72.7	
errick Nix (Kent State)	212	720	3.4	5	65.5	
ete Roth (Northern Illinois)	137	557	4.1	4	61.9	
ary Patton (Eastern Michigan)	103	566	5.5	2	51.5	
erron Vernon (Eastern Michigan)	115	565	4.9	1	51.4	

^{*}Does not include California Bowl game which Toledo lost to Nevada-Las Vegas, 30-13, but UNLV later forfeited due to the use of ineligible

FO	RW	ARD	PA	SSI	NG
----	----	-----	----	-----	----

	Att	Comp	Int	Pct	Yards	TD	CPG	PE
Bob DeMarco (Central Michigan)	173	98	4	.566	1427	12	9.9	144.20
Brian McClure (Bowling Green)	414	263	13	.635	2951	21	23.9	133.86
Steve Hoffman (Western Michigan)	265	151	7	.570	1732	8	13.7	116.56
Dennis Swearingen (Ohio)	185	117	9	.632	1211	4	10.6	115.63
Todd Rollins (Miami)	140	77	6	.550	951	5	8.6	115.27
Robert Adams (Ball State)	175	101	8	.577	996	6	11.2	107.69
Neil Britt (Ball State)	189	107	13	.566	1205	2	11.9	99.90
A. J. Sager (Toledo)	259	144	16	.556	1510	6	13.1	99.86
Pete Genatempo (Northern Illinois)	171	94	11	.550	916	5	8.5	96.75
Robert Gordon (Eastern Michigan)	189	89	8	.471	949	5	8.1	89.53
Stu Rayburn (Kent State)	266	125	15	.469	1381	0	11.4	79.32

PASS RECEIVING

ALL-PURPOSE RUNNING

TACKLES FOR LOSS

	No Y	/ards	TD	YPC	CPG		Ru	Rec	KOR	PR	Tot	Avg
Miles Levels (Bell Ctate)	48	410	0	8.5	6.0	George Swarn (Miami)	1282	187	147	0	1616	146.9
Mike Leuck (Ball State)	56	400	0	286	5.1	Curtis Adams (Central Michigan)	1204	55	168	0	1427	142.7
Bernard White (Bowling Green)	55	596		10.8		Bernard White (Bowling Green)	1036	400	0	0	1436	130.5
Mark Dowdell (Bowling Green)		744		14.3		Steve Morgan (Toledo)	1137	269	0	0	1406	127.8
Stan Hunter (Bowling Green)	52	40.4		12.6		Derrick Nix (Kent State)	100000000000000000000000000000000000000	293	142	124	1279	116.3
Cliff Reed (Western Michigan)	47	591		0.000	2000	Cliff Reed (Western Michigan)	-	591	608	0	1241	112.8
Joe Boxley (Bowling Green)	46	713	100	15.5	100000	Gary Patton (Eastern Michigan)	566	7.25	490	0	1136	103.3
Ken Hughes (Kent State)	40	621	-	15.5		Joe Boxley (Bowling Green)		713	3000		2000	97.1
John DeBoer (Central Michigan)	40	831	9	20.8		Terrell Smith (Ball State)	, , ,	366	W 2 2 3 3 C			91.3
Reggie Sims (Northern Illinois)	39	475	1	12.2	3.5			118		0	10000	83.5
George Schmelzle (Bowling Green)	37	392	3	10.6	3.4	Glenn Hunter (Ohio)	800	110	0	0	010	00.0

INTERCEPTIONS PUNTING

No	Yards	TD	IPG
1-1			
10)	112	0	0.55
	102	1	0.45
	9	0	0.45
	9	0	0.45
	37	0	0.38
		0	0.36
	3	0	0.36
	31	0	0.30
	0		0.30
)	· ·	0	0.00
1	o) 6 higan) 5 ht St.) 5 en) 5 III.) 3 thigan) 4 .) 4 .) 3	higan) 5 102 ht St.) 5 9 en) 5 9 III.) 3 37 chigan) 4 28 .) 4 3 .) 3 31	higan) 5 102 1 ht St.) 5 9 0 en) 5 9 0 III.) 3 37 0 chigan) 4 28 0 .) 4 3 0 .) 3 31 0

PUNT RETURNS

PUNT	RETUR	NS			KICKOFF RETURNS							
	No	Yards	TD	Avg		No	Yards	TD	Avg			
hawn Bonner (Ohio)	26	265	1	10.2	Ricky Mitchell (N. Illinois)	13	297	0	22.8			
ddie Harris (Toledo)	26	195	0	7.5	Joe Boxley (B. Green)	15	339	0	22.6			
	24	166	0	7.4	Cliff Reed (W. Michigan)	27	608	0	22.5			
ed Hollern (C. Michigan)	12	88	0	7.3	Terrell Smith (Ball State)	29	638	0	22.0			
odd Fleck (W. Michigan)	17	124	0	7.3	Gary Patton (E. Michigan)	25	490	0	19.6			
Perrick Nix (Kent State)	21	125	0	6.0	Eddie Harris (Toledo)	24	459	0	19.1			
tich Tremblay (N. Illinois)	24	137	0	5.7	John Caldwell (Miami)	15	269	0	17.9			
evin Ziegman (Miami)	21	114	Ö	5.4	Shawn Bonner (Ohio)	12	204	0	17.0			
en Rankin (B. Green)	21	114		0.4	Derron Vernon (E. Michigan)	12	203	0	16.9			
					John Ramsey (Miami)	14	236	0	16.8			

FIELD GOALS

SC	ORIN	IG			FIELD GOALS							
	TD	XPT	FG	PTS	PPG		FGM-FGA	PCT	FG/Gr			
Mike Prindle (W. Michigan)	0	18	24	90	8.2	Mike Prindle (W. Michigan)	24-30	.800	2.19			
Bernard White (B. Green)	15	0	0	90	8.2	Gary Gussman (Miami)	15-24	.625	1.36			
Curtis Adams (C. Michigan)	13	0	0	78	7.8	Mario Ferretti (E. Michigan)	11-15	.733	1.10			
Gehad Youssef (B. Green)	0	33	11	66	6.0	Tony DeLeone (Kent State)	12-22	.545	1.09			
Gary Gussman (Miami)	0	16	15	61	5.6	Gehad Youssef (B. Green)	11-18	.611	1.00			
Steve Morgan (Toledo)	10	0	0	60	5.5	Chris Judge (Ohio)	9-12	.750	1.00			
John DeBoer (C. Michigan)	9	0	0	54	4.9	David Walker (Toledo)	11-22	.500	1.00			
Mario Ferretti (E. Michigan)	0	15	11	48	4.8	John Diettrich (Ball State)	8-21	.381	0.73			
David Walker (Toledo)	0	17	11	50	4.5	Bob Forester (N. Illinois)	7-16	.438	0.64			
Stan Hunter (B. Green)	8	0	0	48	4.3	2220-222-2010-2010-2010						

TACKLES

	So	Ast	Tot	TPG		No	Yards Los
ohn Offerdahl (W. Michigan)	95	87	182	16.5	Scott Kellar (N. Illinois)	20	109
im Colleran (Miami)	114	66	180	16.4	Bob Beemer (Toledo)	20	70
Troy Dawson (B. Green)	24	133	157	14.3	Roy Swoape (W. Michigan)	18	75
lim Durham (E. Michigan)	56	99	155	14.1	Steve Dailey (Miami)	15	83
	72	76	148	13.5	Waynard Jones (Toledo)	14	54
Mike Bevier (C. Michigan)	63	83	146	13.3	Pat Brackett (C. Michigan)	14	53
Clayton Moore (Toledo)	28	115	143	13.0	Doug Bartlett (N. Illinois)	14	33
Shawn Simms (B. Green)	15	101	116	12.9	Mark Garalczyk (W. Michigan)	13	42
Chris Hartman (B. Green)	83	52	135	12.3	Tom Kennedy (Ohio)	13	29
Brad Saar (Ball State) Fim Inglis (Toledo)	63	67	130	11.8	Steve Hoyt (Toledo)	13	28

YEAR-BY-YEAR TEAM LEADERS

TOTAL OFFENSE

Year	School	Plays	Yards	YPG	Year	School	Plays	Yards	YPG
1984	Central Michigan	776	4318	392.5	1965	Miami	693	3087	308.7
1983	Bowling Green	869	4185	380.5	1964	Bowling Green	637	3348	334.8
1982	Central Michigan	839	3647	331.5	1963	Miami	642	3011	301.1
1981	Central Michigan	821	4023	365.7	1962	Miami	644	3168	316.8
1980	Ohio	837	3883	353.0	1961	Bowling Green	627.	2774	308.2
1979	Central Michigan	900	4650	422.7	1960	Bowling Green	593	3263	362.6
1978	Bowling Green	829	4343	394.8	1959	Bowling Green	617	3176	352.9
1977	Ball State	806	4532	412.0	1958	Bowling Green	629	3183	353.7
1976	Bowling Green	890	4425	402.3	1957	Bowling Green	594	2687	298.6
1975	Central Michigan	852	4289	389.9	1956	Bowling Green	615	3444	382.7
1974	Kent State	796	3988	362.5	1955	Miami	507	3143	349.2
1973	Kent State	836	4119	374.5	1954.	Kent State	546	4062	451.3
1972	Miami	812	3660	366.0	1953	Miami	549	3466	385.1
1971	Bowling Green	814	3674	367.4	1952	Miami	638	3947	438.6
1970	Toledo	878	4002	363.8	1951	Kent State	665	3416	379.6
1969	Toledo	713	3724	372.4	1950	Miami	559	3747	416.3
1968	Ohio	798	4197	419.7	1949	Miami	487	3420	380.0
1967	Toledo	756	3682	368.2	1948	Miami	456	3235	359.4
1966	Kent State	714	3336	333.6	.540		100	0200	000111

RUSHING OFFENSE

Year	School	Carries	Yards	YPP	YPG	Year	School	Carries	Yards	YPP	YPG	
1984	Central Michigan	565	2557	4.5	232.1	1965	Miami	547	2071	3.8	207.1	
1983	Central Michigan	591	3050	5.2	277.3	1964	Bowling Green	492	2398	4.9	239.8	
1982	Northern Illinois	542	2017	3.7	201.7	1963	Ohio	469	2061	4.4	206.1	
1981	Toledo	633	2892	4.6	262.9	1962	Miami	496	2262	4.6	226.2	
1980	Western Michigan	579	2614	4.5	237.6	1961	Bowling Green	524	2126	4.1	236.2	
1979	Central Michigan	741	3183	4.3	289.4	1960	Bowling Green	503	2431	4.8	270.1	
1978	Central Michigan	698	3018	4.3	274.4	1959	Ohio	462	2241	4.9	249.0	
1977	Central Michigan	731	3213	4.4	292.1	1958	Miami	493	2355	4.8	261.7	
1976	Western Michigan	677	3136	4.6	285.1	1957	Miami	431	2083	4.8	231.4	
1975	Central Michigan	740	3613	4.9	328.5	1956	Miami	488	2312	4.7	256.9	
1974	Miami	612	2565	4.2	256.5	1955	Miami	430	2507	5.8	278.6	
1973	Kent State	593	2301	3.8	209.2	1954	Kent State	483	3392	7.0	376.9	
1972	Miami	683	2806	4.1	280.6	1953	Kent State	477	2852	5.4	316.9	
1971	Western Michigan	618	2607	4.3	260.7	1952	Miami	504	2801	5.5	311.2	
1970	Western Michigan	558	2631	4.7	263.1	1951	Kent State	535	2535	4.7	281.7	
1969	Toledo	527	2292	4.3	229.2	1950	Miami	389	2166	5.6	240.7	
1968	Miami	625	2550	4.1	255.0	1949	Miami	402	2246	5.5	249.6	
1967	Miami	608	2253	3.8	225.3	1948	Miami	398	2058	5.2	228.7	
1966	Kent State	562	2258	4.0	225.8							

PASSING OFFENSE

Year	School	G	ATT	COMP	INT	PCT.	YARDS	TD	YPG
1984	Bowling Green	11	416	265	13	.637	2960	21	269.1
1983	Bowling Green	11	480	305	17	.635	3320	16	301.8
1982	Bowling Green	11	285	176	18	.618	2129	13	193.5
1981	Ohio	11	332	179	17	.539	2417	14	219.7
1980	Ball State	11	303	176	10	.581	1931	13	175.5
1979	Eastern Michigan	11	272	136	17	.500	1784	7	162.2
1978	Bowling Green	11	296	161	14	.544	2182	16	198.4
1977	Ohio	11	276	155	14	.585	2045	14	185.9
1976	Bowling Green	11	263	132	14	.502	1936	14	176.0
1975	Toledo	11	312	190	12	.609	2487	15	226.1
1974	Toledo	11	309	187	13	.605	2335	13	212.3
1973	Toledo	11	303	165	17	.545	2234	15	203.1
1972	Toledo	11	259	132	14	.510	1751	4	159.2
1971	Toledo	11	257	128	15	.498	1869	16	169.9
1970	Toledo	11	292	164	12	.562	2074	18	188.5
1969	Bowling Green	10	294	150	12	.510	1701	16	170.1
1968	Marshall	10	315	134	29	.425	1728	13	172.8
1967	Toledo	10	264	131	12	.496	1697	11	169.7
1966	Toledo	10	280	132	16	.471	1565	8	156.5
1965	Miami	10	146	70	10	.479	1016	11	101.6
1964	Miami	10	150	89	4	.593	1268	8	126.8
1963	Western Michigan	9	159	68	16	.430	1187	6	131.9
1962	Ohio	10	142	69	7	.486	1164	11	116.4
1961	Western Michigan	9	162	84	15	.519	1244	9	138.2
1960	Western Michigan	9	124	59	15 7	.476	872	3	96.9
	a series and a series								

PASSING	OFFENSE ((Continued)	
---------	-----------	-------------	--

Year	School	G	ATT	COMP	INT	PCT.	YARDS	TD	YPG
1959	Bowling Green	9	156	83	9	.532	1174	10	130.4
1958	Bowling Green	9	124	66	2	.532	959	4	106.6
1957	Toledo	9	142	62	10	.437	835	9	92.8
1956	Kent State	9	111	55	6	.495	1038	6	115.3
1955	Bowling Green	9	123	68	8	.553	1124	11	124.9
1954	Western Michigan	9	156	60	18	.385	959	3	106.6
1953	Bowling Green	9	166	66	18	.398	1116	9	124.0
1952	Miami	9	134	80	7	.597	1226	13	136.2
1951	Miami	10	184	90	15	.489	1266	11	126.6
1950	Miami	9	170	85	5	.500	1581	18	175.7
1949	Miami	9	190	85	9	.447	1174	13	130.4
1948	Miami	9	138	58	15	.420	1177	14	130.8

SCORING

Year	all and the second								
	School	G	TD	PAT	XP	FG	SAF	TP	PPG
1984	Bowling Green	11	41	34	5	11	2	327	29.7
	Northern Illinois	11	35	29	1	17	1	294	26.7
1982	Bowling Green	11	30	25	1	10	0	237	21.5
	Toledo	11	31	30	0	9	0	243	22.1
	Miami	11	34	31	0	2	0	241	21.9
	Central Michigan	11	39	33	1	6	2	291	26.5
	Central Michigan	11	41	38	1	15	0	331	30.1
1977	Ball State	11	50	45	1	10	0	377	34.3
	Bowling Green	11	39	21	5	9	0	292	26.5
1975	Central Michigan	11	40	37	0	10	1	309	28.1
	Miami	10	37	34	0	8	- 1	282	28.2
	Kent State	11	40	33	0	8	0	299	27.2
1972	Miami	10	30	24	1	8	1	232	23.2
	Toledo	11	48	45	0	6	0	355	32.3
1970	Toledo	11	45	36	0	12	0	344	31.3
	Toledo	10	45	41	0	6 2	0	329	32.9
	Ohio	10	51	46	0	2	0	358	35.8
1967	Toledo	10	36	35	0 2	5	0	266	26.6
1966	Miami	10	31	21	2	6	0	229	22.9
1965	Miami	10	35	22	3	3	0	247	24.7
1964	Bowling Green	10	39	38	0	1	0	275	27.5
1963	Miami	10	30	22	0	2	0	208	20.8
1962	Ohio	10	34	25	2	4	0	247	24.7
1961	Bowling Green	9	27	21	1	1	0	188	20.9
1960	Ohio	10	38	21	7	2	0	269	26.9
1959	Bowling Green	9	38	17	13	1	0	274	30.4
1958	Bowling Green	9	32	16	4	0	0	218	24.2
1957	Bowling Green	9	24	17	0	2	0	167	18.6
1956	Bowling Green	9 9 9 9 9	46	32	0	0	0	311	34.6
1955	Miami	9	34	19	0	1	0	226	25.1
1954	Kent State	9	49	28	0	0	1	324	36.0
1953	Miami	9	49	33	0	0	0	327	36.3
1952	Miami	9	40	33	0	1	0	284	31.6
1951	Kent State	9	35	31	0	0	0	241	26.7
1950	Miami	9	47	40	0	0	0	322	35.8
1949	Miami	9	37	22	0	1	2	251	27.9
1948	Miami	9	36	27	0	2	0	249	27.7

TOTAL DEFENSE

Year	School	Plays	Yards	YPG	Year	School	Plays	Yards	YPG
1984	Central Michigan	743	2883	262.3	1965	Toledo	593	1817	181.7
1983	Central Michigan	769	3138	285.3	1964	Ohio	580	1871	187.1
1982	Western Michigan	705	2617	237.9	1963	Bowling Green	547	2159	215.9
1981	Central Michigan	704	2621	238.3	1962	Bowling Green	467	1664	184.9
1980	Western Michigan	741	2975	270.5	1961	Bowling Green	460	1465	162.8
1979	Western Michigan	651	2398	218.0	1960	Ohio	533	1809	180.9
1978	Ball State	719	2333	212.1	1959	Miami	511	1806	200.7
1977	Central Michigan	671	2422	220.2	1958	Ohio	506	1984	220.4
1976	Ohio	760	2916	265.1	1957	Bowling Green	494	1625	180.6
1975	Central Michigan	625	2268	206.2	1956	Miami		1759	195.4
1974	Miami	640	2190	219.0	1955	Bowling Green	473	1598	177.6
1973	Miami	645	1774	177.4	1954	Miami		1492	165.8
1972	Miami	596	2169	216.9	1953	Ohio	484	1669	166.9
1971	Toledo	734	1975	179.5	1952	Miami		1926	214.0
1970	Toledo	727	2044	185.8	1951	Ohio	650	2190	219.0
1969	Toledo	703	2091	209.1	1950	Miami		1725	191.7
1968	Miami	632	2324	232.4	1949	Ohio	554	2068	229.8
1967	Toledo	618	1984	198.4	1948	Western Michigan		1710	190.0
1966	Toledo	607	2097	209.7		A SAME AND A SAME AS A SAME A SAME AS A SAME			

RUSHING DEFENSE

Year	School	Carries	Yards	YPP	YPG	Year	School	Carries	Yards	YPP	YPG
1984	Central Michigan	424	1092	2.6	99.3	1965	Miami	393	898		
1983	Toledo	437	1142	2.6	103.8	1964	Bowling Green			2.4	89.8
1982	Central Michigan	458	1093	2.4	99.4	1963	Bowling Green	351	1054	3.0	105.4
1981	Western Michigan	461	1274	2.8	115.8	1962	Bowling Green	397	1318	3.3	131.8
1980	Ohio	481	1269	2.6	115.4	100000000000000000000000000000000000000	Bowling Green	316	788	2.5	87.6
1979	Western Michigan	435	1091	2.5	99.2	1961	Bowling Green	317	789	2.5	87.7
1978	Ball State	472	1124	2.4		1960	Ohio	386	1233	3.2	123.3
1977	Central Michigan	475	1209		102.2	1959	Miami	343	918	2.7	102.0
1976	Kent State			2.5	109.9	1958	Miami	379	1133	2.9	125.9
1975	Miami	610	1817	3.0	151.4	1957	Bowling Green	365	938	2.5	104.2
1974	Miami	462	947	2.0	86.1	1956	Miami	392	990	2.5	110.0
1973	Miami	454	1153	2.5	115.3	1955	Bowling Green	351	1045	3.0	116.1
	2706-2007-7	424	770	1.8	77.0	1954	Miami		883		98.1
1972	Miami	365	961	2.6	96.1	1953	Kent State	313	825	2.6	91.7
1971	Western Michigan	407	932	2.3	93.2	1952	Bowling Green	422	1122	2.7	124.7
1970	Toledo	476	1118	2.3	101.6	1951	Ohio	496	1043	2.1	104.3
1969	Toledo	453	838	1.8	83.8	1950	Miami	100	959	2	106.6
1968	Miami	359	775	2.2	77.5	1949	Ohio	392	1203	3.1	133.7
1967	Toledo	412	970	2.4	97.0	1948	Western Michigan	002	1038	0.1	115.3
1966	Miami	392	944	2.4	94.4				1030		115.3

PASSING DEFENSE

			FASSI	NG DEFEN	SE				
Year	School	G	ATT	COMP	INT	PCT.	YARDS	TD	YPG
1984	Bowling Green	11	288	145	20	.503	1655	8	150.5
1983	Ohio	11	221	112	7	.507	1268	5	115.3
1982	Kent State	11	190	97	9	.510	1192	5	108.4
1981	Northern Illinois	11	195	91	14	.467	1125	10	102.3
1980	Western Michigan	11	219	95	13	.434	1063	5	96.6
1979	Ohio	11	185	76	17	.411	1055	10	96.0
1978	Miami	11	213	84	15	.394	1039	5	94.5
1977	Northern Illinois	11	163	74	9	.454	973	8	88.5
1976	Western Michigan	11	175	74	10	.423	863	6	78.5
1975	Bowling Green	11	196	78	17	.398	914	5	83.1
1974	Toledo	11	190	88	14	.463	1117	9	
1973	Miami	10	221	86	19	.410	1004	4	101.5
1972	Toledo	11	177	70	14	.395	947	8	100.4
1971	Toledo	11	195	68	18	.349	776	0	86.1
1970	Toledo	11	251	88	24	.351		2	70.5
1969	Kent State	10	217	101	13	.465	856 1191	1	77.8
1968	Kent State	8	132	58	9	.439		7	119.1
1967	Toledo	10	206	84	16	.439	844	7	105.5
1966	Toledo	10	142	56	9	.394	1014		101.4
1965	Toledo	10	146	57	13	.394	704		70.4
1964	Kent State	9	118	41	7		698		69.8
1963	Ohio	10	125	49		.347	482	4	53.6
1962	Toledo	9	137	54	6 9	.392	621	5	62.1
1961	Bowling Green	9	143	56	10	.394	796		88.4
1960	Ohio	10	147	50		.391	676	2	75.1
1959	Western Michigan	9	137	47	21	.340	576	2	57.6
1958	Ohio	0	70	32	20 7	.343	676	2	75.1
1957	Ohio	9	102	50		.457	361	0	40.1
1956	Western Michigan	9	99	35	14	.490	625	4	69.4
1955	Ohio	9		35	14	.354	534		58.2
1954	Bowling Green	9	104 98	35	13	.337	537	4	59.7
1953	Ohio	10		47	7	.480	595		66.1
1952	Miami		127	33	20	.260	512	3	51.2
1951	Miami	9	135	55	19	.407	747	4	83.0
1950	Miami	10	184	88	8	.478	1074	13	107.4
1949	Miami	9	143	54	18	.378	766	4	85.1
1948	Western Michigan	9			20	200	495		55.0
1340	vvestern wildingan	9	117	35	17	.299	672		74.7

SCORING DEFENSE

Year	School	G	TD	PAT	XP	FG	SAF	TP	PPG
1984	Toledo	11	15	15	0	0	1	134	
1983	Central Michigan	11	15	12	1	10	1	136	12.2 12.4
1982	Western Michigan	11	8	7	2	7	Ó	78	7.1
1981	Central Michigan	11	14	8	3	11	Ö	131	11.9
1980	Central Michigan	11	16	11	2	4	2	127	11.5
1979	Western Michigan	11	13	9	2	12	0	127	11.5
1978	Ball State	11	9	8	1	6	0	82	7.5
1977 1976	Central Michigan	11	21	18	1	3	0	155	14.1
1975	Ball State	11	15	8	3	6	1	124	11.3
1015	Central Michigan	11	13	10	1	4	0	102	9.3

				SCORI	NG DEF	ENSE (Co	ntinued)					-			RUSH	ING (Conti	nued)						
1974 1973 1972 1971 1970 1969 1968 1967 1966 1965 1964	Miami Miami Toledo Toledo Toledo Miami Miami Miami Toledo Bowling Green			1 0 0 0 0	TD 9 6 15 13 9 18 13 15 10 12	PAT 8 2 10 10 10 14 5	XP 1 1 2 1 1 1 2	FG 4 9 2 3 3 3 3 1 1	SAF 0 1 0	TP 76 69 116 93 76 127 99 114 76 96 87 103		PPG 7.6 6.9 11.6 8.5 6.9 12.7 9.9 11.4 7.6 9.6 8.7 10.3	Year 1956 1955 1954 1953 1952 1951 1950 1949 1948	Player (School) Vic DeOrio (Bowling Green) Len Hellyer (Marshall) Lou Mariano (Kent State) Tom Pagna (Miami) Tom Pagna (Miami) John Pont (Miami) Jim Bailey (Miami) John Pont (Miami) Paul Shoults (Miami)	G	ATT 149 84 95 107 155 131 72 128 87 PASSING	NY 816 737 1037 706 1064 883 627 977 624		TD 8 8 14 9 13 10 6 7	5.5 8.8 10.9 6.6 6.9 6.7 8.7 7.6 7.2	ΥP	G	
1963 1962 1961 1960 1959 1958 1957 1956 1955 1954 1952 1951 1950 1949 1948	Ohio Bowling Green Ohio Bowling Green Kent State Western Michigan Kent State Miami Miami Miami Cincinnati Ohio Miami		1	0 0 9 9 9 9 9 9 9 9 9 9 9 9 9 9 9 9 9 9	15 12 6 5 11	7 1 2 4	3 1 1 4 0	1	0 0 0 1	97 42 34 83 89 126 76 47 82 52 72 141 79 120 90		9.7 4.7 3.4 9.2 9.9 14.0 8.4 5.2 9.1 5.8 7.2 14.1 8.8 13.3 10.0	1984 1983 1982 1981 1980 1979 1978 1977 1976 1975 1974 1973	Bob DeMarco (Central Michigan) Brian McClure (Bowling Green) Brian McClure (Bowling Green) Sam Shon (Ohio) Kevin Northup (Central Michigan) Gary Hogeboom (Central Michigan) Mike Wright (Bowling Green) Mark Miller (Bowling Green) Mark Miller (Bowling Green) Gene Swick (Toledo) Gene Swick (Toledo) Gene Swick (Toledo) Bruce Arthur (Toledo) Chuck Ealey (Toledo)	G 11 11 9 11 11 11 11 11 11 11 11 11	ATT 173 466 176 320 133 150 259 285 245 308 287 301 171 214 263	98 298 113 175 69 92 134 164 126 190 178 165 83 112 149	INT 4 16 13 17 5 5 12 12 13 17 10 13 9	PCT566 .639 .642 .547 .519 .613 .517 .575 .514 .617 .620 .548 .485 .567	YDS 1427 3264 1391 2366 1011 1404 1852 2103 1839 2487 2235 2234 1168 1645 1898	TD 12 16 8 14 7 9 14 12 13 15 13 15 4 15 16	9.9 27.1 12.6 15.9 6.3 9.4 12.2 13.7 11.5 17.3 16.2 15.0 7.5 10.2 13.5	
		YE	AR-E	BY-YE		DIVIDU		ADERS					1969 1968	(Prior to 1970 passers ranked on total completion Vern Wireman (Bowling Green) Cleve Bryant (Ohio) Steve Jones (Toledo)	5.700	281 200 243	147 98 98	12 5 8	.524 .490 .403	1666 1524 1197	15 14 5	10.0	
Year 1984 1983 1982 1986 1975 1977 1977 1977 1977	4 Brian McClure (BG) 3 Brian McClure (BG) 2 Jim Kelso (UT) 1 Sam Shon (OU) 0 Mark O'Connell (BSU) 9 Scott Davis (EMU) 8 Mike Wright (BG) 7 Steve Raklovits (EMU) 6 Mark Miller (BG) 5 Gene Swick (UT) 6 Gene Swick (UT)	Plays 466 538 342 473 352 313 440 333 317 490 493 520 303	Yards 2852 3009 2125 2643 1864 1864 2382 2138 1980 2706 2441 2524 1386	TDR* 23 17 11 5 15 7 24 14 17 23 20 19 13	YPG 259.3 273.5 193.2 240.3 169.5 186.4 216.5 194.4 180.0 246.0 221.9 234.3 138.6	Year 1971 1970 1969 1968 1967 †1966 †1965 †1964 †1963 †1962 †1961 †MAC	Player (Scl Chuck Eal Chuck Eal Vern Wire Cleve Brya John Schr John Schr Bruce Mat Dan Simre Ernie Kell Roger The Ed Chlebe	ley (UT) ley (UT) man (BG) ant (OU) neider (UT) neider (UT) tte (MU) lell (UT) erman (MU) ek (WMU)	Plays 339 398 355 272 322 195 136 140 122 133 94 r (Running	Yards 2030 2111 1688 2258 2012 1106 848 1029 682 635 545	TDR* 20 20 16 22 15 6 12 3 6 3 4	YPG 184.5 191.9 168.8 225.8 201.2 184.3 141.3 171.5 113.7 105.8 90.8	1967 1966 1965 1964 1963 1962 1961 1960 1959 1958 1957 1956 1955 1954 1953 1952 1951	Gene Rossi (Cincinnati)		245 273 146 215 134 185 129 71 111 87 131 61 64 115 126 170	127 130 70 115 68 89 73 44 60 46 56 35 45 41 48 100 89	14 14 10 13 5 11 10 4 5 2 9 2 3 9 13 8 15	.476 .476 .479 .535 .507 .481 .566 .620 .541 .529 .427 .574 .703 .357 .381 .588	1537 1537 1016 1239 895 1004 1109 662 788 685 760 703 770 624 865 1559	7 11 3 8 4 9 7 6 4 9 3 6 3 8 12		
	Player (School) Curtis Adams (Central M	Michigan)			G 10	SHING ATT 222	NY 1204	TD 13	YPC 5.4	YPG 120.4			1949	Norbert Wirkowski (Miami) Tom O'Malley (Cincinnati) Tom O'Malley (Cincinnati)		111 225 147	53 108 71	15 11	.477 .480 .483	1004 1617 899	11 16 7		
1983 1982 1981 1980 1979 1978 1977 1976 1975 1971 1970 1968 1967 1966 1965 1964 1961 1960 1958	Shawn Faulkner (Wester Curtis Adams (Central Meryant Jones (Bowling Greg Jones (Miami) Larry Caper (Western Meryant Jerome Persell (Western Jerome Jero	rn Michigan) Green) lichigan) n Michigan n Michigan Michigan Michigan Michigan Michigan Michigan Michigan State) ate) ate) ate)	gan) an) an) an) an) total ya	rds)	11 8 10 9 9 11 10 10 11 11 10 10 10	394 204 253 201 168 309 264 269 186 324 250 326 274 168 231 267 230 296 192 190 163 147 169 165 147 174 115	1668 1090 1051 952 844 1346 1339 1505 1025 1414 1030 1370 1185 1205 990 1145 891 1245 807 878 884 613 739 830 817 1068 755	7 10 7 8 4 6 14 19 12 19 11 15 7 13 6 13 2 12 6 9 5 4 4 8 6 13 9 9 12 13 14 15 15 16 16 16 17 17 18 18 18 18 18 18 18 18 18 18 18 18 18	4.2 5.3 4.2 4.7 5.0 4.4 5.1 5.6 5.5 4.4 4.1 4.3 7.2 4.3 3.9 4.2 4.6 4.1 4.3 5.6 6.1 6.6 6.1 6.6	151.6 136.3 105.1 105.8 93.8 122.4 133.9 150.5 113.9 128.5 103.0 137.0 118.5 120.5			1984 1983 1982 1981 1980 1979 1978 1977 1976 1975 1974 1973 1972	Mark Dowdell (Bowling Green) Shawn Potts (Bowling Green) Bob Phillips (W. Michigan) Tony Carifa (Ohio) Tony Carifa (Ohio) Dave Petzke (Northern Illinois) Rick Morrison (Ball State) Rick Morrison (Ball State) Mike Green (Ohio) John Ross (Toledo) Randy Whately (Toledo) Jeff Calabrese (Toledo) Don Fair (Toledo) Don Fair (Toledo) (Prior to 1970 receivers ranked on total number catod Snyder (Ohio) Eddie Jones (Bowling Green) Will Perry (Kent State)	8 8 11 11 11 11 11 11 11 11 11 11 11 11	NO. 48 70 50 53 46 45 91 59 36 50 77 47 62 49 76 62 49 45 41 36 47 40 46 21	YDS 410 679 841 809 427 380 1215 908 420 642 866 717 886 673 893 835 716 601 600 325 412 543 666 322		TD 0 5 8 8 8 1 1 1 1 1 8 1 3 2 4 2 6 4 8 2 6 9 1 1 2 3 4	YPC 8.5 9.7 16.8 15.3 9.3 8.4 13.4 15.4 11.7 12.8 11.2 15.3 14.3 13.7 11.8 13.5 14.6 9.0 8.8 13.7 14.4 15.3	4 4 4 8 5 3 4 7 4 5 5	.0	

			DECE	VINC /Co	ntinued)					PU	NTING			INTERC	EPTION	5	
1960 1959 1958 1957 1956 1955 1954 1953 1952 1951 1950 1949	Player (School) Bob Gusbar (Kent State) Bob Smith (Toledo) Bernie Casey (Bowling Chenry Mugg (W. Michigal) Bernie Casey (Bowling Chenry Mugg (W. Michigal) Bernie Casey (Bowling Chenry Mugg (M. Michigal) Jack Campbell (Toledo) Dan Howell (Toledo) Dan Howell (Toledo) Jack Hecker (Bowling Ghenryman (W. Michigan) John Berryman (W. Michigan) Jim Ladd (Bowling Gree Clive Rush (Miami) Jim Kelly (Cincinnati) Jim Kelly (Cincinnati) Joe Hauk (Cincinnati)	Green) an) Green) Green) higan)	G	VING (Co NO. 25 18 18 16 16 30 31 29 20 32 43 32 29 42 20	YDS 301 455 264 233 310 214 495 218 566 369 511	FD YPC 6 12.0 5 25.3 2 14.7 0 12.9 0 19.4 1 13.4 5 16.5 2 16.8 6 19.5 2 18.5 7 15.9 11 4.7 4 12.4 9 15.7 2 11.1 2 13.1	CPG		1984 1983 1982 1981 1980 1979 1978 1977 1976 1975 1974 1973 1972 1971 1970 1969 1968	Player (School) Todd Van Keppel (NIU) Jim Phelps (BG) Tony DeLeone (KSU) Jim Phelps (BG) Rich Hanschu (EMU) Jeff Morrow (KSU) Jim Hannula (NIU) Mark O'Connell (BSU) Mark McConnell (BSU) Mike Green (OU) Jeff Rowlands (MU) Mike Green (OU) Bill O'Hara (UT) Dave Green (OU) Dan Brenning (KSU) Dan Brenning (KSU) Skip Williams (Mar) Dale Livingston (WMU)	No. 67 67 80 80 57 73 65 39 47 59 46 62 62 33 58 38 61 49	Yds 2798 2784 3394 3221 2487 2932 2604 1570 1946 2465 1848 2570 2262 1417 2356 1518 2492 2123 2287	Avg. 41.8 41.6 42.4 40.3 43.6 40.2 40.1 40.3 41.1 41.8 40.2 40.8 36.5 42.9 40.6 40.0 40.8 43.3 40.1	Year Player (School) 1984 Mark Brandon (UT) 1983 Martin Bayless (BG) 1982 Mark Kujacznski (WMU) 1981 Martin Bayless (BG) 1980 Mike Terna (NIU) 1978 Bob Cummins (BG) 1977 Bill Stahl (BSU) 1976 Joe Callan (OU) 1975 Cedric Brown (KSU) 1974 Scott Resseguie (UT) 1973 Joe Spicer (MU) 1972 Ron Karlis (WMU) 1971 Mike Johnson (WMU) 1970 Tom Elias (WMU) 1969 Dick Adams (MU) Curtis Johnson (UT) 1968 Dick Boron (MU) 1967 Joe Pearce (BG)	No. 6 10 6 7 5 9 5 6 7 8 7 7 8 6 8 7 7 6	Yds 112 66 80 53 82 110 45 94 52 107 24 64 247 18 144 87 33 58 99	TD 0 0 1 0 0 0 0 0 1 1 1 1 0 2 0 1 0 0 0 0
Year 1984 1982 1981 1980 1979 1976 1975 1974 1973 1972 1971 1970	Larry Poole (Kent State) Bob Hitchens (Miami) Joe Schwartz (Toledo) Roger Lawson (W. Mich Prior To 1970 Scorers R	gan) 11 0 (Green) 11 15 gan) 11 16 gan) 8 10 higan) 11 10 9 9 ate) 10 19 n) 10 13 higan) 10 14 higan) 10 19 Green) 9 14 Green) 9 14 Green) 11 19) 11 18 10 15 11 18 higan) 10 13 higan) 10 13	XP FG TP 18 24 90 0 0 90 0 0 96 0 0 60 0 0 54 0 0 114 1 0 80 0 0 84 4 0 118 0 0 84 0 0 114 0 0 108 0 0 90 0 0 78 Points 0 0 60	SCORING PPG Yea 8.2 196 8.2 196 8.7 7.5 5.5 6.0 196 11.4 196 8.0 196 8.4 11.8 196 9.3 196 10.4 196 9.8 196 9.0 9.8 196 7.8 196 196	ar Player (School) Jack Mahone (Ma Tom Longworth (N Jim Gray (Toledo) Jim Albert (Ohio) Jay Cunningham Bob Jencks (Mian Bob Jencks (Mian Bob Brooks (Ohio John Moore (Mian Bernie Casey (Bor Lovell Coleman (V Jack Giroux (Bow Vic DeOrio (Bowli Tirrel Burton (Mian Tom Pagna (Mian	rshall) Miami) (Bowling Green) ni) ni) ni) wling Green) V. Michigan) V. Michigan) ling Green) mg Green) mi) tt State) ni)	m TD XP 9 0 0 10 0 0 10 0 0 10 0 0 6 24 5 14 8 0 8 0 10 6 15 4 10 0 8 8 0 14 0 14 2 10 7 13 0 0 13 0	FG TP PPG 0 54 0 60 0 60 0 60 0 60 0 60 8 84 2 50 0 48 0 48 0 48 0 66 0 94 0 60 0 48 0 48 0 48 0 48 0 48 0 86 0 67 0 78 0 78	1965 1964 1963 1962 1961 1960 1959 1958 1957 1956 1955 1954 1953 1952 1951 1950 1949	Randy Vernon (OU) Norm Limpert (BG) Norm Limpert (BG) Norm Limpert (BG) Norm Limpert (BG) Harl Evans (OU) John Murray (UT) Glenn Fitch (BG) Jim Massarelli (OU) Ed Janeway (BG) Ken Beilharz (UT) Bob Mason (WMU) Bill Bradshaw (BG) Bill Bradshaw (BG) Bill Bradshaw (BG) John Mooth (Cin.) Les Gratton (WMU) Red Davis (OU) Bill Stoner (MU)	50 31 42 40 49 25 16 24 27 14 17 28 50 48 43 49 47 24	1935 1306 1735 1522 1793 912 638 857 985 542 619 1228 2199 1884 1624 1994 1646 869	38.7 42.1 41.3 38.1 36.5 36.5 39.9 35.7 36.5 38.7 36.4 43.9 44.0 39.3 37.8 40.7 35.0 36.2	1966 Lou Harris (KSÚ) 1965 Gary Jenkins (WMU) 1964 Pat Gucciardo (KSU) Larry Coyer (Mar) 1963 Larry Coyer (Mar) 1962 Scott Tyler (MU) Tony Ruggiero (BG) George Ihler (WMU) Roger Merb (OU) 1961 Lowell Caylor (MU) Arch Tunnell (BG) 1960 John Dickason (OU) 1959 Chuck Comer (BG) 1958 Tom Jennell (MU) 1957 Lovell Coleman (WMU) 1956 Don Nehlen (BG) 1955 Jim Bryan (BG) 1954 Bruce Bosma (WMU) 1955 Keith Tracy (WMU) 1951 John Mooth (Cin.) 1950 Carmen Cozza (MU)	7 6 5 5 5 5 5 5 5 5 5 4 4 7 4 3 3 4 5 7 5 6 6 4 5 6 6 6 6 7 5 6 6 6 7 5 6 6 7 5 6 6 7 5 6 7 5 6 7 5 6 7 5 6 7 5 6 7 5 6 7 5 6 7 5 7 5	21 112 86 81 51 81 71 54 3 49 39 173 22 43 129 72 37 79 151 69 159 31 59	0 1 1 1 0 0 0 0 0 0 0 0 0 0 0 0 0 0 0 0
1968 1967 1966 1965	Bob Houmard (Ohio) Roland Moss (Toledo)	19 16 ate) 12	0 0 114 0 0 96 0 0 72	194 194 194	50 Jim Kelly (Cincing 49 John Pont (Miami	nati)	9 1 9 0 11 0	0 55 0 54 0 66	1984 1983 1982 1981 1980	PUNT Player (School) Shawn Bonner (OU) Ted Hollern (CMU) Randy Blackmore (WMU) Reggie Hinton (WMU) Reggie Hinton (WMU) Steve Annese (CMU)	No. 26 32 19 19 26 18	Yds TD 265 1 357 1 205 0 170 0 232 0 184 0	Avg. 10.2 11.2 10.8 8.9 8.9 10.2	Year Player (School) 1984 Ricky Mitchell (NIU) 1983 Eddie Harris (UT) 1982 Derrick Samuels (KSU) 1981 Cliff Reed (WMU) 1980 Don Treadwell (MU) 1979 Stevie Nelson (BSU)	No. 13 11 23 12 24 18	Yds 297 290 602 293 599 565	TD Avg. 0 22.8 0 26.4 1 26.1 0 24.4 1 25.0 1 31.4
1984 1983 1982 1981 1980 1979	Player (School) Mike Prindle (WMU) Vince Scott (NIU) Mike Prindle (WMU) Mike Kiebach (MU) Alton Laupp (WMU) John Spengler (BG) Rade Savich (CMU)	24-30 17-19 17-21 11-18 10-18 13-14	PCT. FG/Ga .800 2.11 .895 1.51 .810 1.51 .611 1.01 .556 0.9 .929 1.11 .625 1.30	9 19 5 19 5 19 0 19 1 8 19	ear Player (School) 77 Paul Marchese (K 76 Paul Marchese (K	(SU) 16-25 J) 11-17 9-14 9-19	A PCT. .667 .640 .647 .643 .474 .519	FG/Game 1.80 1.33 1.10 0.82 0.82 1.40	1977 1976 1975 1974 1973 1972 1971 1970 1969 1968 1967	Buster Johnson (EMU) Vondell Robertson (CMU) Rick Morrison (BSU) Jimmy Jones (CMU) John McVay (MU) Gerald Tinker (KSU) Gerald Tinker (KSU) Dave Hallabrin (WMU) Dick Adams (MU) Dick Adams (MU) Bob Zimpfer (BG) Bob Zimpfer (BG) Mickey Jackson (Mar)	24 22 19 23 30 22 19 26 55 26 24 23 15	287 2 269 0 234 0 254 0 265 1 292 2 268 1 256 1 578 2 280 0 332 0 379 0 238 1	12.0 12.2 12.3 11.0 8.8 13.2 14.1 9.8 10.5 10.8 13.8 16.5 15.9	1978 Mark Hunter (MU) 1977 Mose Rison (CMU) 1976 Steve Kuehl (BG) 1975 George Jenkins (BSU) 1974 Randy Whately (UT) 1973 Wesley Cates (WMU) 1972 Eddie Woodard (KSU) 1971 Bob Allen (OU) 1970 Dick Adams (MU) 1969 Dick Adams (MU) 1968 Dan Crockett (UT) 1967 Al Moore (MU) 1966 Joe Souliere (BG)	11 11 14 19 24 19 21 14 15 10 16 10	283 330 359 478 514 411 516 421 366 242 440 308 416	0 25.7 1 30.0 0 25.6 0 25.2 0 21.4 1 21.6 1 24.6 0 30.1 0 24.4 1 24.2 1 24.2 1 30.8 0 24.5
Year 1984 1983 1982 1981 1980 1979 1978 1977 1976 1975 1974	Player (School) John Offerdahl (WMU) John Offerdahl (WMU) Ray Bentley (CMU) Russ Hedderly (KSU) Russ Hedderly (KSU) Bob Wallace (KSU) Jack Lazor (KSU) Jack Lazor (KSU) Aaron Bivins (UT) Larry Macek (UT)	Solo Assiste 95 87 103 91 66 107 107 84 95 82 112 70 105 100 105 92 72 114 80 120 105 90 126 87	182 11 194 1 173 12 191 1 177 11 182 11 205 12 197 1 186 11 200 11	6.5 19 7.6 5.7 19 7.4 19 6.1 19 6.5 19 8.6 19 7.9 19 6.7 19 8.2 19 9.5 19 9.4	TAC ar Player (School) 84 Scott Kellar (NIU) 85 Beemer (UT) 88 Brian Pillman (MI 80 Andre Young (BG 81 John Zupancic (MI 80 John Zupancic (MI 80 John McCafferty 81 Mike Zele (KSU) 82 Tom Williams (EMI 83 Mike Zele (KSU) 84 Mike Zele (KSU) 85 Mike Zele (KSU) 86 Mike Zele (KSU) 87 Mike Zele (KSU) 88 Brad Cousino (MI 88 Brad Cousino (MI 89 Brad Cousino (MI	20 J) 40 i) 26 MU) 29 MU) 20 (MU) 17 19 MU) 22 20 J) 19 J) 19 U) 23		Yards Lost 109 70 150 127 113 82 86 65 102 85 103 99 100 154	1965 1964 1963 1962 1961 1960 1959 1958 1957 1956 1955 1954 1953 1952 1951	Marty Barski (WMU) Larry Coyer (Mar) Jim Gray (UT) Bill Neumeier (MU) Walt Jacobs (MU) John Dickason (OU) Lovell Coleman (WMU) Lovell Coleman (WMU) Lovell Coleman (WMU) Tirrel Burton (MU) Max Matson (WMU) Tom Pagna (MU) Joe Powers (MU) Carmen Cozza (MU) George Acus (MU) George Dunn (WMU)	9 12 12 11 8 21 8 6 6 12 14 10 13 13 7 4 23	212 1 218 0 212 0 187 1 142 0 249 0 152 0 143 1 153 0 122 0 216 0 178 0 205 0 103 0 128 0 130 1 222 0	23.5 18.2 17.7 17.0 17.8 11.1 19.0 23.8 25.5 10.2 15.4 17.8 15.8 7.9 18.3 32.5 9.7	1965 Billy Blunt (KSU) Al Moore (MU) 1964 Willie Loper (UT) 1963 Troy Allen (WMU) 1962 Larry Coyer (Mar) 1960 John Moore (MU) 1959 Gerald Couturier (WMU) 1958 Lovell Coleman (WMU) 1956 Bud Breed (WMU) 1955 Bud Breed (WMU) 1955 Bud Breed (WMU) 1954 Bruce Bosma (WMU) 1953 Bill Bradshaw (BG) 1952 Fred Durig (BG) 1951 John Pont (MU) 1959 Arnold Thompson (WMU) 1949 John Pont (MU)	15 13 16 10 13 13 12 11 11 8 14 12 6 22 8 14 10 13	380 329 399 264 393 232 318 269 317 185 346 253 202 533 217 304 197 385	0 25.3 0 25.3 1 24.9 1 26.4 0 30.2 0 17.8 0 26.5 0 24.5 1 28.8 0 23.1 0 24.7 0 21.1 1 33.7 0 24.2 0 27.1 0 21.7 0 29.6

TEAM FOOTBALL RECORDS

All Games Records

Single Game

TOTAL OFFENSE Most Plays:

114 by Toledo vs. Bowling Green, 1973 104 by Toledo vs. Marshall, 1971

104 by Ohio vs. Marshall, 1968

Most Total Offense Yards:

662 by Ohio vs. Eastern Michigan, 1980 655 by Toledo vs. Bradley, 1950

Most Touchdowns Rushing & Passing:

11 by Bowling Green vs. Defiance, 1956 10 by Ohio vs. Western Michigan, 1953 10 by Kent State vs. Western Reserve, 1954

RUSHING OFFENSE

Most Attempts:

95 by Toledo vs. Tulsa, 1962 88 by Western Michigan vs. Marshall, 1970

Most Net Yards Rushing:

555 by Kent State vs. Western Reserve, 1954 532 by Ball State vs. Cal Poly Pomona, 1977

PASSING OFFENSE

Most Attempts:

66 by Ohio vs. Bowling Green, 1983 59 by Bowling Green vs. Toledo, 1983

Most Completions:

37 by Bowling Green vs. Eastern Michigan, 1983 35 by Bowling Green vs. Toledo, 1983

Most Passing Yards:

437 by Ball State vs. Bowling Green, 1983 427 by Bowling Green vs. Eastern Michigan, 1983

Most Passes Had Intercepted:

7 by Western Michigan vs. Miami, 1972 7 by Marshall vs. Western Michigan, 1968 7 by Toledo vs. Western Reserve, 1950

Most Touchdown Passes:

5 by Toledo vs. Marshall, 1970 5 by Miami vs. Western Reserve, 1948

SCORING

Most Points:

88 by Toledo vs. Davis & Elkins, 1951 81 by Miami vs. Toledo, 1953

Most Touchdowns:

13 by Toledo vs. Davis & Elkins, 1951 11 by Bowling Green vs. Defiance, 1956

Most PAT Kicks Made:

9 by Ohio vs. Northern Illinois, 1976 9 by Central Michigan vs. Northern Illinois, 1975 9 by Miami vs. Marshall, 1971

9 by Ball State vs. Cal Poly Pomona, 1977

Most Field Goals Made:

7 by Western Michigan vs. Marshall, 1984 5 by Northern Illinois vs. Ohio, 1982

Most Points, One Quarter:

29 by Bowling Green vs. Kent State, 1971 28 by Northern Illinois vs. Illinois State, 1978 28 by Central Michigan vs. Bowling Green, 1976 28 by Ohio vs. Northern Illinois, 1974, 1976 28 by Ohio vs. William & Mary, 1968 28 by Ball State vs. Northern Illinois, 1979

28 by Ball State vs. Indiana State, 1977

28 by Ball State vs. Illinois State, 1982

28 by Bowling Green vs. Richmond, 1984

Most Points, One Half:

49 by Ohio vs. Northern Illinois, 1976 43 by Bowling Green vs. Toledo, 1956

Most Points Scored By Losing Team:

42 by Ohio vs. Richmond (49), 1968 36 by Western Michigan vs. West Texas State (53), 1968

PUNTING

Most Punts:

15 by Toledo vs. Arizona State, 1979 14 by Bowling Green vs. Ohio, 1947

Most Punting Yards:

617 by Toledo vs. Arizona State, 1979 598 by Marshall vs. Louisville, 1968

Best Punting Average (minimum of 4):

57.5 (4-230) by Bowling Green vs. Southern Mississippi, 1975 53.3 (6-320) by Bowling Green vs. Ohio, 1953

INTERCEPTION RETURNS

Most Passes Intercepted By:

7 by Miami vs. Western Michigan, 1972 7 by Western Michigan vs. Marshall, 1968 7 by Toledo vs. Western Reserve, 1950

Most Yards, Interception Returns:

142 by Western Michigan vs. Brigham Young, 1970 136 by Ohio vs. Western Reserve, 1950

PUNT RETURNS

Most Punt Returns:

12 by Miami vs. Dayton, 1970 10 by Toledo vs. Northern Illinois, 1967

Most Yards, Punt Returns:

202 by Ohio vs. Western Reserve, 1950 179 by Miami vs. Toledo, 1953

Best Punt Return Average (minimum of 4):

33.8 (5-169) by Bowling Green vs. Quantico Marines, 1967 22.4 (9-202) by Ohio vs. Western Reserve, 1950

KICKOFF RETURNS

Most Kickoff Returns:

11 by Toledo vs. Miami, 1954 10 by Northern Illinois vs. Ohio, 1976

Most Yards, Kickoff Returns:

228 by Kent State vs. Bowling Green, 1971 226 by Kent State vs. Toledo, 1969

Best Kickoff Return Average (minimum of 4):

43.3 (3-130) by Toledo vs. Richmond, 1968
41.0 (3-123) by Northern Illinois vs. Long Beach State,

FIRST DOWNS

Most Total First Downs:

37 by Kent State vs. Marshall, 1973 35 by Western Michigan vs. Marshall, 1969 35 by Ball State vs. Appalachian State, 1977

35 by Ball State vs. Appalachian State, 197

Most First Downs By Rushing:

28 by Miami vs. Western Michigan, 1975 27 by Miami vs. Western Michigan, 1971

Most First Downs By Passing:

26 by Kent State vs. Toledo, 1983 19 by Toledo vs. Central Michigan, 1975

Most First Downs By Penalty:

7 by Western Michigan vs. Arkansas State, 1968 6 by Ohio vs. Toledo, 1977

PENALTIES

Most Penalties:

18 by Miami vs. Xavier, 1957 14 by Ohio vs. Western Reserve, 1952

Most Yards Penalized:

163 by Western Michigan vs. Marshall, 1969 160 by Miami vs. Northern Illinois, 1970

FUMBLES

Most Fumbles:

11 by Miami vs. Toledo, 1959

11 by Miami vs. Ohio, 1953

11 by Ohio vs. Western Michigan, 1952

9 by Western Michigan vs. Kent State, 1976

Most Fumbles Lost:

7 by Kent State vs. Air Force, 1978 7 by Ohio vs. Western Michigan, 1952 7 by Central Michigan vs. Miami, 1983

Most Fumbles Recovered:

7 by Western Michigan vs. Ohio, 1952 7 by Miami vs. Central Michigan, 1983

6 by Miami vs. Toledo, 1972 6 by Bowling Green vs. Ohio, 1977

TOTAL DEFENSE

Fewest Plays Allowed:

38 by Ohio vs. Northwestern, 1973 38 by Ohio vs. Bowling Green, 1947

Fewest Total Offense Yards Allowed:

18 by Miami vs. Marshall, 1967 2 by Miami vs. Marshall, 1971

Fewest Total First Downs Allowed:

2 by Miami vs. Marshall, 1971 2 by Toledo vs. Dayton, 1970

RUSHING DEFENSE

Fewest Rushing Attempts Allowed:

15 by Ohio vs. Youngstown State, 1959 19 by Miami vs. Cincinnati, 1968

Fewest Net Yards Rushing Allowed:

109 by Toledo vs. Northern Illinois, 196736 by Miami vs. Marshall, 1967

Fewest Rushing First Downs Allowed:

0 (four tied) 1 (nine tied)

PASSING DEFENSE

Fewest Completions Allowed:

0 (eight tied) 1 (eight tied)

Fewest Passing Yards Allowed:

2 by Ohio vs. Dayton, 19600 (seven tied)

Fewest Passing First Downs Allowed:

0 (twenty-one tied)

TWO TEAM RECORDS

TOTAL OFFENSE

Most Plays:

178 by Ohio (100) vs. VPI (78), 1971

175 by Northern Illinois (93) vs. Western Michigan (82),

Most Total Offense Yards:

1,175 by Ohio (491) vs. Cincinnati (684), 1968 1,050 by Bowling Green (512) vs. Long Beach State (538), 1977

Most Touchdowns Rushing & Passing:

14 by Ohio (8) vs. Cincinnati (6), 1968

12 by Bowling Green (7) vs. Toledo (5), 1973

12 by Bowling Green (8) vs. Marshall (4), 1968

12 by Ohio (10) vs. Western Michigan (2), 1953 12 by Bowling Green (8) vs. Richmond (4), 1984

RUSHING OFFENSE

Most Attempts:

123 by Kent State (62) vs. Western Michigan (61), 1969

122 by Toledo (60) vs. Bowling Green (62), 1978

122 by Ohio (59) vs. Cincinnati (63), 1973

122 by Ohio (57) vs. Cincinnati (65), 1970

Most Net Yards Rushing:

655 by Toledo (262) vs. Bowling Green (416), 1978 634 by Bowling Green (433) vs. Southern Illinois (191),

Most Touchdowns Rushing:

9 by Northern Illinois (3) vs. Western Michigan (6), 1978

8 by Miami (8) vs. Marshall (0), 1971

8 by Bowling Green (6) vs. East Carolina (2), 1971

8 by Bowling Green (5) vs. Kent State (3), 1971

PASSING OFFENSE

Most Attempts:

100 by Bowling Green (53) vs. Brigham Young (47), 1983 92 by Ohio (66) vs. Bowling Green (26), 1983

Most Completions:

66 by Bowling Green (33) vs. Brigham Young (33), 1983 58 by Ball State (30) vs. Bowling Green (28), 1983

Most Passing Yards:

850 by Ohio (266) vs. Cincinnati (584), 1968 796 by Bowling Green (396) vs. Brigham Young (400), 1983 775 by Ball State (437) vs. Bowling Green (338), 1983

Most Passes Had Intercepted:

10 by Ohio (4) vs. Western Michigan (6), 1952 9 by Miami (7) vs. Western Michigan (2), 1972

9 by Bowling Green (3) vs. Ball State (6), 1983

Mari Tambulana Bassas

Most Touchdown Passes: 8 by Bowling Green (2) vs. Brigham Young (6), 1983

7 by Kent State (4) vs. Toledo (3), 1983 7 by Ohio (3) vs. Cincinnati (4), 1968

SCORING

Most Points:

108 by Ohio (60) vs. Cincinnati (48), 1968

91 by Ohio (42) vs. Richmond (49), 1968 91 by Miami (91) vs. Earlham (0), 1917

91 by Bowling Green (28) vs. Brigham Young (63)

Most Touchdowns:

16 by Ohio (9) vs. Cincinnati (7), 1968

12 by Ohio (10) vs. Western Michigan (2), 1953

12 by Bowling Green (8) vs. Marshall (4), 1968

PUNTING

Most Punts:

27 by Ohio (13) vs. Bowling Green (14), 1947

23 by Bowling Green (11) vs. Utah State (12), 1969 23 by Toledo (10) vs. Villanova (13), 1969

Fewest Punts:

1 by Miami (0) vs. Bowling Green (1), 1964 2 by Ball State (1) vs. Louisiana Tech. (1), 1976

FIRST DOWNS

Most Total First Downs:

67 by Ohio (31) vs. Cincinnati (36), 1968 57 by Ohio (22) vs. Minnesota (35), 1970

Most First Downs By Rushing:

39 by Miami (28) vs. Western Michigan (11), 1975 36 by Ohio (5) vs. Minnesota (31), 1970

Most First Downs By Passing:

38 by Ohio (12) vs. Cincinnati (26), 1968 33 by Bowling Green (15) vs. Brigham Young (18), 1983

PENALTIES

Most Penalties:

23 by Ohio (12) vs. Toledo (11), 1952 22 by Ohio (14) vs. Western Reserve (8), 1952

Most Yards Penalized:

248 by Western Michigan (163) vs. Marshall (85), 1969 238 by Bowling Green (91) vs. San Diego State (149),

Fewest Penalties:

1 by Miami (0) vs. Kent State (1), 1968 2 by Ohio (0) vs. Northwestern (2), 1973 3 by Northern Illinois (0) vs. Toledo (3), 1980 3 by Kent State (1) vs. Western Michigan (2), 1975

FUMBLES

Most Fumbles:

14 by Western Michigan (9) vs. Kent State (5), 1976 14 by Toledo (4) vs. Central Michigan (10), 1973 13 by Kent State (8) vs. Toledo (5), 1975

Most Fumbles Lost:

10 by Ohio (5) vs. Cincinnati (5), 1951 9 by Toledo (4) vs. Central Michigan (5), 1973

Season Records

TOTAL OFFENSE

Most Plays: 902 by Toledo, 1974 900 by Central Michigan, 1979 899 by Northern Illinois, 1978

Most Total Offense Yards:

4,650 by Central Michigan, 1979 4,532 by Ball State, 1977

Most Touchdowns Rushing & Passing:

51 by Ohio, 1968 49 by Ball State, 1977

RUSHING OFFENSE

Most Attempts:

741 by Central Michigan, 1979 740 by Central Michigan, 1975

Most Net Yards Rushing:

3,613 by Central Michigan, 1975 3,392 by Kent State, 1954

Most Touchdowns By Rushing:

42 by Kent State, 1954 37 by Ohio, 1968 PASSING OFFENSE

Most Attempts:

480 by Bowling Green, 1983 416 by Bowling Green, 1984 381 by Ball State, 1984

Most Completions:

305 by Bowling Green, 1983 265 By Bowling Green, 1984 217 by Ball State, 1983

Most Passing Yards:

3,320 by Bowling Green, 1983 2,960 by Bowling Green, 1984 2,490 by Ball State, 1983

Most Passes Had Intercepted:

29 by Marshall, 1968 29 by Toledo, 1953 29 by Ball State, 1983

Most Touchdown Passes:

21 by Bowling Green, 1984 19 by Cincinnati, 1950

Highest Completion Percentage (minimum 80 attempts):

.637 (265-416) by Bowling Green, 1984 .635 (305-480) by Bowling Green, 1983 .619 (122-197) by Ball State, 1977

Fewest Passes Completed:

19 by Western Michigan, 1958 21 by Ohio, 1957

SCORING

Most Points:

377 by Ball State, 1977 376 by Ohio, 1968

Most Touchdowns:

54 by Ohio, 1968 51 by Miami, 1953

Most Field Goals Made:

21 by Western Michigan, 1984 18 by Kent State, 1977 17 by Western Michigan, 1982 17 by Northern Illinois, 1983

PUNTING

Most Punts:

86 by Toledo, 1979 84 by Kent State, 1981 82 by Kent State, 1977

Best Punting Average:

44.0 (51-2243) by Bowling Green, 1953 42.4 (80-3394) by Kent State, 1982

INTERCEPTIONS

Most Interceptions:

30 by Western Michigan, 1971 29 by Western Michigan, 1970

PUNT RETURNS

Most Returns:

70

58 by Miami, 1970 52 by Central Michigan, 1975

Most Yards, Punt Returns:

596 by Miami, 1970 497 by Ohio, 1950

Best Punt Return Average:

15.5 by Ohio, 1950 15.5 by Western Michigan, 1974 KICKOFF RETURNS

Most Kickoff Returns:

60 by Marshall, 1968 53 by Ohio, 1972, 1977 53 by Kent State, 1979

Most Yards, Kickoff Returns:

1,038 by Kent State, 1979 1,039 by Kent State, 1982

Best Kickoff Return Average:

26.5 by Ohio, 1950 25.9 by Miami, 1973

FIRST DOWNS

Most Total First Downs:

260 by Central Michigan, 1979 259 by Bowling Green, 1977

Most First Downs By Rushing:

195 by Central Michigan, 1975 185 by Central Michigan, 1979

Most First Downs By Passing:

135 by Bowling Green, 1983 130 by Bowling Green, 1984

PENALTIES

Most Penalties:

81 by Toledo, 1971 74 by Central Michigan, 1978 74 by Toledo, 1972 74 by Miami, 1949

Most Yards Penalized:

836 by Toledo, 1951 804 by Toledo, 1971

Fewest Penalties:

21 by Ohio, 1961, 1956 25 by Ohio, 1955

Fewest Yards Penalized:

168 by Ohio, 1961 170 by Ohio, 1957

FUMBLES

Most Fumbles:

54 by Ohio, 1951 52 by Kent State, 1978

Most Fumbles Lost:

31 by Ohio, 1951 27 by Western Michigan, 1972

27 by Ohio, 1952

Fewest Fumbles:

14 by Toledo, 1979

14 by Bowling Green, 1974 14 by Miami, 1974 14 by Ohio, 1971, 1962 14 by Ohio, 1962

Fewest Fumbles Lost:

5 by Ohio, 1957 6 by Bowling Green, 1974

Most Opponents' Fumbles Recovered: 31 by Ohio, 1951

26 by Bowling Green, 1977

TOTAL DEFENSE

Fewest Plays Allowed:

467 by Bowling Green, 1962 481 by Kent State, 1962 Fewest Total Offense Yards Allowed:

1,492 by Miami, 1954 1,598 by Bowling Green, 1955

Fewest Touchdowns Rushing & Passing Allowed:

5 by Ohio, 1960 6 by Miami, 1973

RUSHING DEFENSE

Fewest Rushing Attempts Allowed:

313 by Kent State, 1953 315 by Bowling Green, 1962

Fewest Net Yards Rushing Allowed:

770 by Miami, 1973 825 by Kent State, 1953

Lowest Per-Game Rushing Average Allowed:

77.0 by Miami, 1973 78.8 by Bowling Green, 1962

Fewest Touchdowns Allowed By Rushing:

2 by Miami, 1973 3 by Ohio, 1960

PASSING DEFENSE

Fewest Completions Allowed:

32 by Ohio, 1958 33 by Ohio, 1953

Fewest Passing Yards Allowed:

361 by Ohio, 1958 512 by Ohio, 1953

Fewest Touchdown Passes Allowed:

0 by Ohio, 1958 1 by Toledo, 1970

Most Opponent Passes Intercepted: 30 by Western Michigan, 1970

30 by Western Michigan, 1970 29 by Western Michigan, 1971

Most Completions Allowed:

207 by Bowling Green, 1983 195 by Miami, 1982 185 by Toledo, 1983

Most Touchdown Passes Allowed:

18 by Ball State, 1984

15 by Bowling Green, 1983 14 by Kent State, 1975 14 by Bowling Green, 1974

SCORING DEFENSE

Fewest Points Allowed:

34 by Ohio, 1960 53 by Bowling Green, 1955

Most Points Allowed:

366 by Northern Illinois, 1976 361 by Ohio, 1977

MISCELLANEOUS

Longest Winning Streak, All Games:

35 by Toledo, 1969-71 18 by Bowling Green, 1958-60

Longest Winning Streak, MAC Games Only:

16 by Miami, 1973-75 15 by Toledo, 1969-71 14 by Miami, 1953-56

Longest Winning Streak, Non-Conference Games:

20 by Toledo, 1969-71 17 by Miami, 1971-74

14 by Western Michigan, 1973-75, Central Michigan,

Longest Unbeaten Streak With Ties, MAC Games Only: 29 by Miami, 1953-55 (27-0-2)

Attendance, Single Game:

78,582 by Miami at Michigan State, 1979 75,123 by Western Michigan at Michigan State, 1980

73,321 by Toledo at Wisconsin, 1982 69,339 by Miami at Purdue, 1980

68,756 by Toledo at Arizona State, 1979

67,195 by Western Michigan at Wisconsin, 1981 64,659 by Bowling Green at Brigham Young, 1983 64,475 by Northern Illinois at Wisconsin, 1977

64,323 by Bowling Green at Michigan State, 1981

63,475 by Miami at South Carolina, 1983

Attendance, Single Conference Game:

33,527 by Toledo at Bowling Green, 1983 32,416 by Central Michigan at Western Michigan, 1980 31,878 by Central Michigan at Western Michigan, 1983 31,369 by Bowling Green at Toledo, 1982

29,732 by Bowling Green at Central Michigan, 1982 29,521 by Ohio at Central Michigan, 1982

28.632 by Western Michigan at Central Michigan, 1982 28,463 by Western Michigan at Central Michigan, 1984

28,230 by Western Michigan at Miami, 1983 28,012 by Northern Illinois at Miami, 1983

Attendance, Season:

320,712 by Miami, 1983

276,948 by Toledo, 1982 272,450 by Miami, 1979 261,548 by Bowling Green, 1983

257,933 by Central Michigan, 1984 255,436 by Northern Illinois, 1983

245,554 by Miami, 1980

243,167 by Miami, 1975

Attendance, Home Games Only:

145,273 by Central Michigan, 1984 (7 games) 133,471 by Central Michigan, 1982 (6 games)

130,956 by Toledo, 1983 (6 games)

128,842 by Miami, 1983 (5 games)

124,533 by Central Michigan, 1980 (6 games) 123,927 by Western Michigan, 1978 (6 games)

Attendance, Away Games Only:

206,942 by Miami, 1979 (7 games) 191,870 by Miami, 1983 (6 games)

183,359 by Miami, 1980 (6 games)

178,922 by Miami, 1975 (6 games)

177,984 by Miami, 1974 (6 games)

Attendance, All MAC Teams, Season:

2,129,976 in 110 playing dates, 1982 2,091,629 in 110 playing dates, 1983 2.072,654 in 110 playing dates, 1984

Attendance, All MAC Teams, Home Games Only:

932,741 in 51 playing dates, 1982 900,985 in 52 playing dates, 1984 854,280 in 51 playing dates, 1983

Attendance, All MAC Teams, Away Games Only:

1,237,349 in 69 playing dates, 1983 1,197,235 in 68 playing dates, 1982 1,171,669 in 58 playing dates, 1984

Attendance, Bowl Games:

37,200 by Miami vs. Florida, Tangerine Bowl, 1973 33,145 by Bowling Green vs. Fresno State, Mercy Bowl,

30,000 by Bowling Green vs. Fresno State, California Bowl, 1982

MAC Games Only Team Records Single Game

TOTAL OFFENSE

Most Plays:

114 by Toledo vs. Bowling Green, 1973

Most Total Offense Yards:

662 by Ohio vs. Eastern Michigan, 1980

RUSHING OFFENSE

Most Attempts:

87 by Miami vs. Bowling Green, 1977

Most Net Yards Rushing:

555 by Kent State vs. Western Reserve, 1954

PASSING OFFENSE

Most Attempts:

66 by Ohio vs. Bowling Green, 1983

Most Completions:

37 by Bowling Green vs. Eastern Michigan, 1983

Most Passing Yards:

437 by Ball State vs. Bowling Green, 1983

Most Passes Had Intercepted:

7 by Western Michigan vs. Miami, 1972 7 by Marshall vs. Western Michigan, 1968

Most Touchdown Passes:

5 by Miami vs. Western Reserve, 1948

SCORING

Most Points:

81 by Miami vs. Toledo, 1953

Most Points, Two Teams:

84 by Bowling Green (49) vs. Toledo (35), 1973

Most Touchdowns:

12 by Miami vs. Toledo, 1953

PUNTING

Most Punts:

12 by Northern Illinois vs. Kent State, 1976

12 by Toledo vs. Bowling Green, 1971

12 by Ohio vs. Miami, 1970

12 by Northern Illinois vs. Ball State, 1981

12 by Western Michigan vs. Miami, 1983

Punting Average (minimum of 4):

53.3 (6-320) by Bowling Green vs. Ohio, 1953

INTERCEPTIONS

Most Interceptions By:

7 by Miami vs. Western Michigan, 1972 7 by Western Michigan vs. Marshall, 1968

FIRST DOWNS

72

Total First Downs:

33 by Ohio vs. Eastern Michigan, 1980

31 by Central Michigan vs. Eastern Michigan, 1979

Most First Downs By Rushing:

28 by Miami vs. Western Michigan, 1975 27 by Miami vs. Western Michigan, 1971

Most First Downs By Passing:

26 by Kent State vs. Toledo, 198

19 by Toledo vs. Central Michigan, 1975

Most First Downs By Penalty:

5 by Miami vs. Toledo, 1967

PENALTIES

Most Penalties:

13 by Eastern Michigan vs. Ohio, 1976

13 by Central Michigan vs. Northern Illinois, 1975

13 by Western Michigan vs. Ohio, 1966

13 by Ball State vs. Toledo, 1975

13 by Bowling Green vs. Eastern Michigan, 1984

13 by Bowling Green vs. Northern Illinois, 1984

FUMBLES

Most Fumbles:

11 by Miami vs. Toledo, 1959

11 by Miami vs. Ohio, 1953

11 by Ohio vs. Western Michigan, 1952

Most Fumbles Lost:

7 by Ohio vs. Western Michigan, 1952 7 by Central Michigan vs. Miami, 1983

Season Records

Total Offense Yards:

3,740 by Central Michigan, 1979

3,586 by Central Michigan, 1984

3,456 by Bowling Green, 1983

RUSHING OFFENSE

Most Net Yards Rushing:

2,589 by Central Michigan, 1979 2,564 by Western Michigan, 1976

PASSING OFFENSE

Most Passing Yards:

2,651 by Bowling Green, 1983 2,486 by Bowling Green, 1984

1,942 by Ohio, 1981

SCORING **Most Points:**

270 by Central Michigan, 1978 258 by Bowling Green, 1984 248 by Northern Illinois, 1983

Most Touchdowns:

33 by Central Michigan, 1978 32 by Western Michigan, 1976

Most Field Goals:

17 by Northern Illinois, 1983 16 by Kent State, 1977

Fewest Total Offense Yards Allowed: 994 by Bowling Green, 1961

Fewest Rushing Yards Allowed:

327 by Toledo, 1969

Fewest Passing Yards Allowed: 290 by Toledo, 1970

INDIVIDUAL FOOTBALL RECORDS All Games Records

Single Game

TOTAL OFFENSE

Most Plays:

79 by Donny Harrison (OU) vs. Bowling Green, 1983 75 by Pete Kraker (NIU) vs. Central Michigan, 1976 69 by Brian McClure (BG) vs. Toledo, 1983

Most Total Offense Yards:

422 by Brian McClure (BG) vs. Eastern Michigan, 1983 405 by Stu Rayburn (KSU) vs. Toledo, 1983

403 by Brian McClure (BG) vs. Northern Illinois, 1984

Most Touchdowns Scored or Passed for:

7 by Andy Vetter (OU) vs. Northern Illinois, 1976

5 by Dave Preston (BG) vs. Dayton, 1974

5 by Joe Schwartz (UT) vs. Kent State, 1971

5 by Chuck Ealey (UT) vs. Marshall, 1970

5 by Cleve Bryant (OU) vs. Cincinnati, 1968 5 by Jack Mancos (KSU) vs. Western Michigan, 1951

RUSHING OFFENSE Most Attempts:

47 by Don Fitzgerald (KSU) vs. Western Michigan, 1966

47 by Shawn Faulkner (WMU) vs. Ball State, 1983 46 by Jerome Persell (WMU) vs. Ball State, 1977 46 by Bryant Jones (BG) vs. Kent State, 1981

Yards In A Game (minimum 225): 289 by A.C. Jenkins (UT) vs. Davis & Elkins, 1951

279 by Lovell Coleman (WMU) vs. Central Michigan, 1958

275 by Dick Conley (OU) vs. Marshall, 1966 275 by Don Nottingham (KSU) vs. Dayton, 1969 260 by Earl Taylor (BSU) vs. Eastern Michigan, 1976 254 by Allen Ross (NIU) vs. Ohio, 1977

252 by Darryl Richardson (NIU) vs. Ball State, 1983

242 by Phil Witherspoon (KSU) vs. Louisville, 1969 241 by Jerome Persell (WMU) vs. Eastern Michigan, 1976 239 by George Swarn (MU) vs. Western Michigan, 1984

239 by Bobby Windom (EMU) vs. Akron, 1977

238 by Craig Morrow (WMU) vs. Ball State, 1980

238 by Curtis Adams (CMU) vs. Ohio, 1982 228 by Bobby Windom (EMU) vs. N.C. A&T, 1977

226 by Lou Mariano (KSU) vs. Case Western Res., 1954 225 by Darryl Story (BGSU) vs. Ball State, 1983

Most Touchdowns Rushing: 5 by Dave Preston (BG) vs. Dayton, 1974 5 by Joe Schwartz (UT) vs. Kent State, 1971

(eight tied)

Longest Rush From Scrimmage:

99 by Lou Mariano (KSU) vs. Western Reserve, 1954 98 by George Swarn (MU) vs. Western Michigan, 1984

PASSING OFFENSE

Most Attempts:

64 by Donny Harrison (OU) vs. Bowling Green, 1983 59 by Brian McClure (BG) vs. Toledo, 1983

96 by Larry Blackman (KSU) vs. Toledo, 1973

51 by Brian McClure (BG) vs. Eastern Michigan, 1983

Most Completions: 37 by Brian McClure (BG) vs. Eastern Michigan, 1983

35 by Brian McClure (BG) vs. Toledo, 1983 32 by Donny Harrison (OU) vs. Bowling Green, 1983

Yards In A Game (minimum 350):

437 by Neil Britt (BSU) vs. Bowling Green, 1983

427 by Brian McClure (BG) vs. Eastern Michigan, 1983 419 by Stu Rayburn (KSU) vs. Toledo, 1983

409 by Donny Harrison (OU) vs. Kent State, 1983

407 by Brian McClure (BG) vs. Central Michigan, 1983 394 by Andy Vetter (OU) vs. Bowling Green, 1977 385 by Brian McClure (BG) vs. Northern Illinois, 1984

381 by Chuck Ealey (UT) vs. Western Michigan, 1971 380 by Donny Harrison (OU) vs. Bowling Green, 1983

364 by Gene Swick (UT) vs. Central Michigan, 1975

362 by Brian McClure (BG) vs. Brigham Young, 1983 359 by Robert Adams (BSU) vs. Northern Illinois, 1984

73

Most Passes Had Intercepted:

7 by John Oertel (Mar) vs. Western Michigan, 1968

6 by Steve Skiver (OU) vs. Penn State, 1970

6 by Neil Britt (BSU) vs. Bowling Green, 1983

6 by Neil Britt (BSU) vs. Toledo, 1984

Most Touchdown Passes:

4 by Dave Wilson (BSU) vs. Eastern Michigan, 1977

4 by Mark Miller (BG) vs. Central Michigan, 1977

4 by Mark Miller (BG) vs. Tennessee-Chattanooga, 1977

4 by Greg Kokal (KSU) vs. Akron, 1974 4 by Chuck Ealey (UT) vs. Western Michigan, 1971

4 by Chuck Ealey (UT) vs. Marshall, 1970

4 by Cleve Bryant (OU) vs. Richmond, 1968

4 by Bruce Matte (MU) vs. Cincinnati, 1966

4 by Mel Olix (MU) vs. Western Reserve, 1948

4 by Stu Rayburn (KSU) vs. Toledo, 1983

4 by Brian McClure (BG) vs. Richmond, 1984

4 by Brian McClure (BG) vs. Ball State, 1984

4 by Darryl Taylor (NIU) vs. West Texas State, 1984

PASS RECEIVING

Most Passes Caught:

14 by John Ross (UT) vs. Tampa, 1974

13 by Jeff Calabrese (UT) vs. Miami, 1972

13 by Fred Mathews (BG) vs. Marshall, 1969

13 by Mark Dowdell (BG) vs. Central Michigan, 1983

Most Yards Gained Receiving:

237 by Dave Naumcheff (BSU) vs. Bowling Green, 1983

214 by Todd Snyder (OU) vs. Richmond, 1968

203 by Jeff Calabrese (UT) vs. Miami, 1972

203 by Todd Snyder (OU) vs. Dayton, 1968 203 by Bob Phillips (WMU) vs. Ohio University, 1981

Most Touchdown Passes Caught:

4 by Rick Morrison (BSU) vs. Eastern Michigan, 1977

(11 players tied)

Longest Passing Play From Scrimmage:

96 by Bowling Green (Mark Miller to Dave Dudley) vs. San Diego State, 1976

91 by Miami, (Chuck Hauck to Don Treadwell) vs. Kent State, 1979

88 by Miami, (Ernie Kellerman to Bob Jencks) vs. Purdue,

SCORING

Most Points:

30 by Dave Preston (BG) vs. Dayton, 1974

30 by Joe Schwartz (UT) vs. Kent State, 1971

30 by Jack Mancos (KSU) vs. Western Michigan, 1951

26 by Jerome Persell (WMU) vs. Central Michigan, 1976

Most Touchdowns:

5 by Dave Preston (BG) vs. Dayton, 1974

5 by Joe Schwartz (UT) vs. Kent State, 1971

5 by Jack Mancos (KSU) vs. Western Michigan, 1951

(twelve players tied)

KICK SCORING

Most Points Scored By Kicking:

24 by Mike Prindle (WMU) vs. Marshall, 1984

18 by Vince Scott (NIU) vs. Ohio, 1982

16 by John Diettrich (BSU) vs. Rhode Island, 1983

Most Field Goal Attempts:

9 by Mike Prindle (WMU) vs. Marshall, 1984

6 by Rome Moga (NIU) vs. Ohio, 1977

5 by Rade Savich (CMU) vs. Illinois State, 1976

5 by Dave Graham (MU) vs. Cincinnati, 1972

5 by Vince Scott (NIU) vs. Toledo, 1983

Most Field Goals Made:

7 by Mike Prindle (WMU) vs. Marshall, 1984

5 by Vince Scott (NIU) vs. Ohio, 1982

(eleven players tied)

Most PAT Kick Attempts:

10 by Rade Savich (CMU) vs. Northern Illinois, 1975

9 by Steve Green (OU) vs. Northern Illinois, 1976

9 by Dave Graham (MU) vs. Marshall, 1971

9 by Al Silva (BG) vs. Ball State, 1968

9 by Jim Neddeff (BSU) vs. Cal Poly Pomona, 1977

Most PAT Kicks Made:

9 by Steve Green (OU) vs. Northern Illinois, 1976 9 by Rade Savich (CMU) vs. Northern Illinois, 1975

9 by Dave Graham (MU) vs. Marshall, 1971

9 by Jim Neddeff (BSU) vs. Cal Poly Pomona, 1977

Most Consecutive PAT Kicks Made:

9 by Steve Green (OU) vs. Northern Illinois, 1976

9 by Rade Savich (CMU) vs. Northern Illinois, 1975

9 by Dave Graham (MU) vs. Marshall, 1971

9 by Jim Neddeff (BSU) vs. Cal Poly Pomona, 1977

PUNTING

Most Punts:

13 by Max Minnich (BG) vs. Ohio, 1947

12 by Todd VanKeppel (NIU) vs. Ball State, 1981

12 by Mike Prindle (WMU) vs. Miami, 1982

12 by Bill O'Hara (UT) vs. Bowling Green, 1971

12 by Jim Kensinger (OU) vs. Miami, 1970

12 by Greg Urich (EMU) vs. Northern Michigan, 1976

Most Punting Yards:

509 by David Walker (UT) vs. Bowling Green, 1983

448 by Jim Kensinger (OU) vs. Miami, 1970

443 by Todd VanKeppel (NIU) vs. Ball State, 1981

Best Punting Average (minimum of 4):

57.5 (4-230) by Greg Kampe (BG) vs. Southern

Mississippi, 1975

54.4 by Terry Schultz (KSU) vs. Xavier, 1971 53.3 by Bill Bradshaw (BG) vs. Ohio, 1953

Longest Punt:

86 by Dale Livingston (WMU) vs. Kent State, 1966

85 by Wayne Schwalbach (CMU) vs. Ohio, 1975

83 by Leslie Gratton (WMU) vs. Washington (Mo.), 1950

INTERCEPTION RETURNS

Most Interceptions:

5 by Dan Rebsch (MU) vs. Western Michigan, 1972

4 by Sam Antonazzo (WMU) vs. Marshall, 1968

4 by Carmen Cozza (MU) vs. Ohio, 1950

Most Yards, Interception Returns:

127 by Julius Livas (BG) vs. Miami, 1971

120 by Jim Mell (UT) vs. Miami, 1960

PUNT RETURNS

Most Punts Returned:

12 by Dick Adams (MU) vs. Dayton, 1970

10 by Steve Banks (UT) vs. Marshall, 1971

8 by Dan Crockett (UT) vs. Bowling Green, 1968

8 by Todd Feldman (KSU) vs. Eastern Michigan, 1981

Most Yards, Punt Returns:

153 by Dick Phillips (OU) vs. Western Reserve, 1950

152 by Bob Zimpfer (BG) vs. Quantico Marines, 1967

149 by Dick Adams (MU) vs. Dayton, 1970

Best Punt Return Average (minimum of 3):

31.0 by Bob Zimpfer (BG) vs. Ball State, 1968

30.4 by Bob Zimpfer (BG) vs. Quantico Marines, 1967 28.3 by Bill Leftwich (MU) vs. Ohio, 1967

Longest Punt Return:

74

98 by Jim Gray (UT) vs. Dayton, 1963

96 by Bill Neumeier (MU) vs. Bowling Green, 1962

89 by Wesley Cates (WMU) vs. Bowling Green, 1974

KICKOFF RETURNS

Most Kickoff Returns:

7 by Allen Ross (NIU) vs. Western Michigan, 1978

7 by Steve Banks (UT) vs. Marshall, 1970

6 by Dan Watkins (KSU) vs. Bowling Green, 1974

6 by Marc Robinson (WMU) vs. Central Michigan, 1974

6 by Ken Woodson (OU) vs. South Carolina, 1973

6 by Bill Pittman (BG) vs. Ohio, 1970

6 by George Riggs (Mar) vs. Western Michigan, 1967

6 by Willie Loper (UT) vs. Tulsa, 1964

6 by Terrell Smith (BSU) vs. Bowling Green, 1983

Most Yards, Kickoff Returns:

204 by Eddie Woodard (KSU) vs. Bowling Green, 1971

165 by Jim Bednar (WMU) vs. Utah State, 1961

Best Kickoff Return Average (minimum of 3):

51.0 by Eddie Woodard (KSU) vs. Bowling Green, 1971 45.7 by Jim Kovach (KSU) vs. Ohio, 1968

Longest Kickoff Return:

100 by Stevie Nelson (BSU) vs. Ohio, 1980

100 by Don Treadwell (MU) vs. Cincinnati, 1980

100 by Lovell Coleman (WMU) vs. Bowling Green, 1958

100 by Lovell Coleman (WMU) vs. Central Michigan, 1957

100 by Chuck Hardy (UT) vs. John Carroll, 1948 100 by Norman Warren (KSU) vs. Eastern Kentucky, 1979

99 by Stevie Nelson (BSU) vs. Illinois State, 1979

99 by Mike Wood (WMU) vs. Ball State, 1972

TACKLES

Most Tackles:

33 Frank Lewandowski (NIU) vs. Western Michigan, 1978

29 Jack Lambert (KSU) vs. Toledo, 1972

25 Greg Igaz (WMU) vs. Brigham Young, 1970

25 Russ Hedderly (KSU) vs. Miami, 1981 Most Tackles For Losses:

9 Roy Swoape (WMU) vs. Kent State, 1984

7 Brian Pillman (MU) vs. Ohio, 1983

6 John Johnson (CMU) vs. Ball State, 1982 6 Brad Cousino (MU) vs. Toledo, 1974

INDIVIDUAL SEASON RECORDS

TOTAL OFFENSE

Most Plays:

538 by Brian McClure (BG), 1983

528 by Donny Harrison (OU), 1983

520 by Gene Swick (UT), 1973

Most Total Offense Yards:

3,009 by Brian McClure (BG), 1983 2,852 by Brian McClure (BG), 1984

2,706 by Gene Swick (UT), 1975

Most Touchdowns Scored or Passed for: 26 by Dave Wilson (BSU), 1977

24 by Mike Wright (BG), 1978 23 by Gene Swick (UT), 1975

23 by Brian McClure (BG), 1984

RUSHING OFFENSE

Most Attempts:

394 by Shawn Faulkner (WMU), 1983

326 by Bob Hitchens (MU), 1972 324 by Dave Preston (BG), 1974

Yards in A Season: (minimum 1,200) 1,668 by Shawn Faulkner (WMU), 1983

1,505 by Jerome Persell (WMU), 1976

1,431 by Curtis Adams (CM), 1983 1,414 by Dave Preston (BG), 1974

1,370 by Bob Hitchens (MU), 1972

1,346 by Jerome Persell (WMU), 1978

1,339 by Jerome Persell (WMU), 1977 1,322 by Bobby Windom (EMU), 1977

1,283 by Mose Rison (CMU), 1978

1,282 by George Swarn (MU), 1984 1,245 by Don Fitzgerald (KSU), 1966

1,205 Roger Lawson (WMU), 1970

1,204 Darryl Richardson (NIU), 1983 1,204 Curtis Adams (CMU), 1984

Most Touchdowns Rushing: 19 by Mark Bornholdt (BSU), 1979

> 19 by Jerome Persell (WMU), 1976 19 by Dave Preston (BG), 1974 18 by Larry Poole (KSU), 1973

PASSING OFFENSE Most Attempts:

466 by Brian McClure (BG), 1983

414 by Brian McClure (BG), 1984

357 by Donny Harrison (OU), 1983

Most Completions: 298 by Brian McClure (BG), 1983

206 by Neil Britt (BSU), 1983

263 by Brian McClure (BG), 1984

Most Passes Had Intercepted: 25 by Neil Britt (BSU), 1983

24 by John Oertel (Mar), 1968 22 by Steve Skiver (OU), 1970 22 by Walter Kroan (KSU), 1982

Yards In A Season: (minimum 1,800)

3,264 by Brian McClure (BG), 1983

2,951 by Brian McClure (BG), 1984 2,487 by Gene Swick (UT), 1975

2,377 by Neil Britt (BSU), 1983

2,366 by Sammy Shon (OU), 1981

2,309 by Donny Harrison (OU), 1983

2,235 by Gene Swick (UT), 1974

2,234 by Gene Swick (UT), 1973 2,103 by Mark Miller (BG), 1977

2,026 by Chuck Ealey (UT), 1970

1,921 by Mark O'Connell (BSU), 1980

1,827 by Steve Coulter (EMU), 1983

1,852 by Mike Wright (BG), 1978 1,839 by Mark Miller (BG), 1976 1,821 by Chuck Ealey (UT), 1971

Most Touchdown Passes: 21 by Brian McClure (BG), 1984

18 by Norman Harris (WMU), 1949 17 by Dave Wilson (BSU), 1977

Fewest Passes Had Intercepted: 1 by Ron Rummel (CMU), 1977

2 by Norman Harris (WMU), 1948

PASS RECEIVING

Most Passes Caught:

91 by Dave Petzke (NIU), 1978

2 by Charlie Higgins (WMU), 1951 2 by Mike Whalen (KSU), 1977

77 by John Ross (UT), 1974

81 by Bob Phillips (WMU), 1981

Most Yards Gained Receiving:

1.215 by Dave Petzke (NIU), 1978 1,107 by Stan Hunter (BG), 1983 1,065 by Dave Naumcheff (BSU), 1983

Most Touchdown Passes Caught:

11 by Dave Petzke (NIU), 1978 11 by Jim Ladd (BG), 1952 (five players tied)

SCORING

Most Points: 118 by Jerome Persell (WMU), 1976 114 by Mark Bornholdt (BSU), 1979 114 by Dave Preston (BG), 1974 114 by Bob Houmard (OU), 1968

Most Touchdowns:

19 by Mark Bornholdt (BSU), 1979 19 by Jerome Persell (WMU), 1976 19 by Dave Preston (BG), 1974 19 by Bob Houmard (OU), 1968

KICK SCORING

Most Points Scored By Kicking: 90 by Mike Prindle (WMU), 1984 83 by Rade Savich (CMU), 1978 80 by Vince Scott (NIU), 1983

Most Field Goal Attempts:

30 by Mike Prindle (WMU), 1984 27 by Dave Draudt (MU), 1973 27 by Paul Marchese (KSU), 1977

Most Field Goals Made:

24 by Mike Prindle (WMU), 1984 18 by Paul Marchese (KSU), 1977 17 by Mike Prindle (WMU), 1982 17 by Vince Scott (NIU), 1983

Most PAT Kick Attempts:

53 by Bill Pataki (OU), 1968 46 by George Keim (UT), 1971 45 by Ken Crots (UT), 1969

Most PAT Kicks Made:

46 by Bill Pataki (OU), 1968 43 by George Keim (UT), 1971 41 by Ken Crots (UT), 1969

Most Consecutive PAT Kicks Made:

35 by Ken Crots (UT), 1967 35 by Jim Neddeff (BSU), 1977 34 by John Spengler (BG), 1978

PUNTING **Most Punts:**

84 by Tony DeLeone (KSU), 1981 81 by Roch Wurst (UT), 1978 80 by Tom Lawrence (BG), 1969 80 by Jim Posipanka (KSU), 1977 80 by Jim Phelps (BG), 1981

80 by Tony DeLeone (KSU), 1982

INDIVIDUAL CAREER RECORDS

TOTAL OFFENSE

Most Plays:

1,579 by Gene Swick (UT), 1973-74-75 1,217 by Brian McClure (BG), 1982-83-84-1.186 by Mark Miller (BG), 1974-75-76-77

Most Total Offense Yards: 8.074 by Gene Swick (UT), 1973-74-75 7,189 by Brian McClure (BG), 1982-83-84-6,329 by Mark Miller (BG), 1974-75-76-77

63 by Gene Swick (UT), 1974-75-76-77 60 by Chuck Ealey (UT), 1969-70-71 50 by Mark Miller (BG), 1974-75-76-77

49 by Brian McClure (BG), 1982-83-84-

Most Punting Yards:

3,394 by Tony DeLeone (KSU), 1982 3,221 by Jim Phelps (BG), 1981 3,207 by Tony DeLeone (KSU), 1981

Best Punting Average:

44.0 by Bill Bradshaw (BG), 1953 43.3 by Dale Livingston (WMU), 1967 42.9 by Dave Green (OU), 1971

INTERCEPTIONS

Most Interceptions:

10 by Martin Bayless (BG), 1983 9 by Mark Brandon (UT), 1983 9 by Joe Callan (OU), 1979 9 by Floyd Stollsteimer (WMU), 1951

Most Yards, Interception Returns:

247 by Ron Karlis (WMU), 1972 173 by John Dickason (OU), 1960 154 by Floyd Stollsteimer (WMU), 1951

PUNT RETURNS

Most Punts Returned:

55 by Dick Adams (MU), 1970 41 by Ted Hollern (CMU), 1982 40 by Bill Rush (EMU), 1982 37 by Todd Feldman (KSU), 1981

Most Yards, Punt Returns:

578 by Dick Adams (MU), 1970 379 by Bob Zimpfer (BG), 1967 373 by Dick Phillips (OU), 1950

Best Punt Return Average:

29.6 by John Pont (MU), 1949 20.7 by Dick Phillips (OU), 1950 16.5 by Bob Zimpfer (BG), 1967

KICKOFF RETURNS

Most Kickoff Returns:

29 by Terrell Smith (BSU), 1984 28 by Nigel Turpin (OU), 1977 27 by Cliff Reed (WMU), 1984

Most Yards, Kickoff Returns:

638 by Terrell Smith (BSU), 1984 632 by Eddie Woodard (KSU), 1971 608 by Norman Warren (KSU), 1979

Best Average Kickoff Return (minimum of 10):

31.4 by Stevie Nelson (BSU), 1979 30.8 by Al Moore (MU), 1967 30.1 by Bobby Allen (OU), 1971

TACKLES

Most Tackles:

233 Jack Lambert (Kent State), 1972

223 Mark Smith (Miami), 1970 210 Mike Monos (Miami), 1973

205 Jack Lambert (Kent State), 1978 205 Jack Lazor (Kent State), 1978

Most Tackles For Losses:

40 Brian Pillman (Miami), 1983 33 Brad Cousino (Miami), 1973 25 Brian Pillman (Miami), 1982

Most Touchdowns Scored or Passed for:

2,268 by Jeff Groth (BG), 1975-76-77-78 2,241 by Todd Snyder (OU), 1967-68-69

RUSHING OFFENSE

Most Attempts:

867 by Allen Ross (NIU), 1977-78-79-80 842 by Jerome Persell (WMU), 1976-77-78 830 by Dave Preston (BG), 1973-74-75-76

Yards In A Career (minimum 2,500):

4,190 by Jerome Persell (WMU), 1976-77-78 4,162 by Curtis Adams (CMU), 1981-82-83-84 3,500 by Allen Ross (NIU), 1977-78-79-80 3,423 by Dave Preston (BG), 1973-74-75-76 3,341 by Shawn Faulkner (WMU), 1980-81-82-83 3,239 by Paul Miles (BG), 1971-72-73 3,118 by Bob Hitchens (MU), 1971-72-73 2,958 by Curtis Adams (CMU), 1981-2,928 by Willie Todd (CMU), 1978-79-80-81 2,874 by Jay Peterson (MU), 1980-81-82-83 2,842 by Greg Jones (MU), 1978-79-80-81 2,789 by Rob Carpenter (MU), 1974-75-76 2,668 by Larry Poole (KSU), 1972-73-74 2,665 by Rick Calhoun (EMU), 1980-81-82-83 2,614 by Kevin Babcock (OU), 1976-77-78-79 2,608 by Bobby Howard (WMU), 1977-78-79-80 2,525 by Arnold Welcher (OU), 1974-75-76-77

Most Touchdowns Rushing:

43 by Curtis Adams (CMU), 1981-82-83-84 39 by Jerome Persell (WMU), 1976-77-78 39 by Dave Preston (BG), 1973-74-75-76

2,515 by Don Nottingham (KSU), 1968-69-70

PASSING OFFENSE

Most Attempts:

1,056 by Brian McClure (BG), 1982-83-84-938 by Gene Swick (UT), 1973-74-75 851 by Mark Miller (BG), 1974-75-76-77

Yards In A Career (minimum 3,500):

7,606 by Brian McClure (BG), 1982-83-84-7,267 by Gene Swick (UT), 1973-74-75 5,919 by Mark Miller (BG), 1974-75-76-77 5,587 by Greg Kokal (KSU), 1972-73-74-75 5,412 by Sammy Shon (OU), 1978-79-80-81 5,314 by Chuck Ealey (UT), 1969-70-71 4,773 by Jim Kelso (UT), 1980-81-82-83 4,655 by Brian McClure (BG), 1982-4,099 by Dave Wilson (BSU), 1976-77-78-79 3,856 by Donny Harrison (OU), 1979-80-81-82-83 3,785 by John Schneider (UT), 1965-66-67 3,667 by Larry Fortner (MU), 1976-77-78

Most Passes Had Intercepted:

49 by Greg Kokal (KSU), 1972-73-74-75 42 by Brian McClure (BG), 1982-83-84-40 by Neil Britt (BSU), 1982-83-84-

Most Touchdown Passes:

45 by Brian McClure (BG), 1982-83-84-44 by Gene Swick (UT), 1973-74-75 42 by Chuck Ealey (UT), 1969-70-71

36 by Dave Wilson, 1976-77-78-79

Fewest Passes Had Intercepted:

8 by Tim Tyrrell (NIU), 1982-83

8 by Ron Rummel (CMU), 1974-75-76-77 10 by Steve Williams (MU), 1970-71-72

13 by Mike Whalen (KSU), 1974-75-76-77

PASS RECEIVING Most Passes Caught:

171 by Don Fair (UT), 1969-70-71 148 by Dave Petzke (NIU), 1977-78

Most Yards Gained Receiving:

2,191 by Don Fair (UT), 1969-70-71

Most Touchdown Passes Caught:

22 by Jim Swierczek (Mar), 1951-52-53 18 by Jeff Groth (BG), 1975-76-77-78 17 by Don Seymour (UT), 1972-73-74

17 by Jim Ladd (BG), 1951-52-53

SCORING

Most Points:

288 by Larry Poole (KSU), 1972-73-74 274 by Rade Savich (CMU), 1975-76-77-78 264 by Curtis Adams (CMU), 1981-82-83-84

Most Touchdowns:

44 by Curtis Adams (CMU), 1981-82-83-84 41 by Dave Preston (BG), 1973-74-75-76 39 by Jerome Persell (WMU), 1976-77-78 39 by Joe Schwartz (UT), 1970-71-72

KICK SCORING

Most Points Scored By Kicking:

274 by Rade Savich (CMU), 1975-76-77-78 239 by Mike Prindle (WMU), 1981-82-83-84 231 by Gehad Youssef (BG), 1981-82-83-84

Most Field Goal Attempts:

87 by Rade Savich (CMU), 1975-76-77-78 80 by Mike Prindle (WMU), 1981-82-83-84 68 by Gehad Youssef (BG), 1981-82-83-84

Most Field Goals Made:

54 by Mike Prindle (WMU), 1981-82-83-84 49 by Rade Savich (CMU), 1975-76-77-78 44 by Gehad Youssef (BG), 1981-82-83-84

Most PAT Kick Attempts:

137 by Rade Savich (CMU), 1975-76-77-78 121 by Paul Sautter (MU), 1950-51-52 113 by Don Taylor (BG), 1972-73-74-75

Most PAT Kicks Made:

127 by Rade Savich (CMU), 1975-76-77-78 105 by Ken Crots (UT), 1967-68-69 102 by Novo Bojovic (CMU), 1979-80-81-82

Most Consecutive PAT Kicks Made:

77 by Ken Crots (UT), 1967-68-69 71 by John Spengler (BG), 1977-78-79-80 65 by Tony Lee (UT), 1980-81-82-83

Most Consecutive Field Goals Made:

12 by John Spengler (BG), 1979-80 11 by Vince Scott (NIU), 1983 10 by Rome Moga (NIU), 1978

PUNTING

Most Punts:

300 by Tony DeLeone (KSU), 1981-82-83 265 by Roch Wurst (UT), 1975-76-77-78 255 by Todd Van Keppel (NIU), 1981-82-83-84

Most Punting Yards:

11,843 by Tony DeLeone (KSU), 1981-82-83 10,312 by Todd Van Keppel (NIU), 1981-82-83-84 9,913 by Roch Wurst (UT), 1975-76-77-78

Best Punting Average (minimum of 3 years): 42.2 by Bill Bradshaw (BG), 1952-53-54

40.9 by Jim Phelps (BG), 1981-82-83 40.4 by Todd Van Keppel (NIU), 1981-82-83-84

INTERCEPTIONS Most Interceptions:

27 by Martin Bayless (BG), 1980-81-82-83 19 by Lou Harris (KSU), 1965-66-67 18 by Joe Callan (OU), 1976-77-78-79

17 by Gary Hinkson (UT), 1969-70-71

Most Yards, Interception Returns:

313 by Ron Karlis (WMU), 1970-71-72 284 by Ernie Bremer (MU), 1963-64-65 273 by Martin Bayless (BG), 1980-81-82-83

ALL-TIME	MAC	FOOT	BALL	STAN	DINGS
ALL IIIIL	111110		DILLE	011111	211100

				AL	L-TIP	ΛE	M	AC	F00	TBALL STAN	IDII	NG	5								
1984 Toledo* Bowling Green Central Michigan Ohio Northern Illinois Miami Ball State Western Michigan Kent State Eastern Michigan *Does not include Ca	7 1 1 7 2 0 6 2 1 4 4 1 3 5 1 3 5 0 3 5 0 3 5 0 3 6 0 2 5 2 lifornia Bowl	833 130 778 258 722 220 500 128 389 99 375 120 375 104 333 151 333 111 333 127 game wh	166 ich Tole		L T 2 1 3 0 2 1 6 1 7 0 8 0 7 0 7 2 st to Nev	.7 .7 .7 .4 .4 .3 .2 .4 .3 .2	73 27 73 09 09 64 73 54 64 73	327 282 134 153 175 134 234 135 151	134 198 141 264 188 221 275 213 199 221	1978 Ball State Central Michigan Miami Western Michigan Bowling Green Ohio Northern Illinois Kent State Toledo Eastern Michigan	W 8 8 5 5 3 3 2 2 2 2	nfere L T 0 0 1 0 2 0 4 0 5 0 4 0 6 0 7 0 5 0	.556 .375 .375 .333 .250		0PP. 58 88 121 129 191 163 179 202 201 172		Games L 1 2 2 4 7 8 6 7 9 7	T 0 0 1 0 0 0 0 0 0 0 0 0 0	PCT909 .818 .773 .636 .364 .273 .455 .364 .182 .300	251 331 228 220 277 122 232 158 144	0PP. 82 119 161 152 267 246 284 248 256 238
1983 Northern Illinois* Toledo Central Michigan Bowling Green Ball State Western Michigan Miami Ohio	8 1 0 7 2 0 7 2 0 7 2 0 4 4 0 4 5 0 3 5 0 3 6 0	889 248 778 200 778 204 778 214 500 166 444 144 375 118 333 143	119 148 90	10 9 8 8 6 6 4 4	2 0 2 0 3 0 5 0 7 0 7 0	.8 .7 .7 .5 .5 .3	18 27 27 45 45 64 64	257 277 247 179 152 163	203 167 136 242 302 208 189 270 260	1977 Miami Central Michigan Ball State Eastern Michigan Bowling Green Kent State Western Michigan Northern Illinois Toledo Ohio 1976	7 5 4 4 5 3 2 2	0 0 1 0 1 0 3 0 3 0 4 0 5 0 5 0 7 0	.556 .375 .286	127 233 188 126 155 167 191 100 103 159	48 127 80 112 148 185 175 181 241 252	10 10 9 8 5 6 5 3 2	1 1 2 3 7 5 6 8 9	0 0 0 0 0 0 0 0 0 0	.909 .909 .818 .727 .417 .545 .455 .273 .182	317	169 195 296 241 231 249 287
Kent State Eastern Michigan *Includes 20-13 win 1982 Bowling Green* Western Michigan Miami Central Michigan Ohio Toledo Northern Illinois Ball State Eastern Michigan Kent State	7 2 0 5 2 2 5 3 0 5 4 0 5 4 0 1 7 1	000 127	260 on in th 113 75 71 165 188 117 105 140 142	1	10 Cifornia E 5 C 2 2 4 C 4 5 C 5 C 6 9	0 .0 80Wl.	91 83 27 36 91 45 45 600 555 36	265 186 195 228 160 184 137 177 85	199 78 121 199 259 162 136 207 205 270	Ball State Ohio Kent State Western Michigan Central Michigan Bowling Green Miami Toledo Eastern Michigan Northern Illinois 1975 Miami# Central Michigan Ball State	6 6 6 4 4 2 2 1 0	1 0 0 2 0 0 0 0 0 0 0 0 0 0 0 0 0 0 0 0	.800 .750 .750 .667 .571 .571 .333 .250 .167 .000	145 218 208 229 146 191 86 138 78 39	54 120 102 160 151 159 106 179 224 223	8 7 8 7 7 6 3 3 2 1	3 4 4 4 4 5 8 8 9 10	0 0 0 0 0 0 0 0 0 0 0 0 1 0	.727 .636 .667 .636 .545 .273 .273 .189 .091	253 280 270 223 292 160 205 132 56	232 355 366 141 102
Includes 29-28 loss 1981 Toledo Miami Central Michigan Bowling Green Western Michigan Ohio Kent State Ball State Northern Illinois Eastern Michigan *Includes 27-25 win	8 1 0 6 1 1 1 7 2 0 5 3 1 5 4 0 3 6 0 2 6 0 2 7 0 0 9 0	.889 213 .813 152 .778 197 .611 148 .556 182 .556 202 .333 108 .250 122 .222 113	86 88 95 81 146 219 138 156 193 294	9 8 7 5 6 5 4 4 3 0	3 2 4 5 5 6 7 7 8 11	0 .1 1 .1 0 .6 1 .1 0 .2 0 .3 0 .3	750 773 636 600 645 455 864 864		170 154 131 132 170 257 172 218 217	Bowling Green Toledo Ohio Northern Illinois Kent State Western Michigan Eastern Michigan* #includes 20-7 victt *did not compete for 1974 Miami Toledo Ohio Kent State	4 4 3 2 1 0 or cha	2 0 4 0 3 1 3 0 6 0 7 0	.500 .500 .400 .143 .000		90 208 87 111 190 197 in Tai	8 5 5 3 4 1 4 ngerin 10# 6 6 7	3 6 5 8 7 10 6 e Bowl	0 0 0 0 0 0 0 0 0 0 0 0 0 0 0 0 0 0 0 0	.727 .455 .500 .273 .364 .091 .400	193 202 119 198 303 262 249 254	277 143 230 289 297 171 86 270 211 161
1980 Central Michigan Western Michigan Northern Illinois Miami Ball State Ohio Bowling Green Toledo Kent State Eastern Michigan	7 2 0 6 3 0 4 3 0 4 3 0 5 4 0 5 4 0 3 6 0 3 6 0	.778 188 667 199 .571 145 .571 165 .556 204 .556 180 .500 13 .333 133 .333 149 .125 64	5 127 5 129 5 107 7 99 4 153 0 138 1 122 2 160 9 231	9 7 7 5 6 6 4 4 3 1	2 4 4 6 5 7 7 8	0 .0 .0 .0 .0 .0 .0 .0 .0 .0 .0 .0 .0 .0	636 636 455 545 545 364 364	239 222 189	179 175 192 198 196 186 180 279	Bowling Green Western Michigan Central Michigan* Ball State* Eastern Michigan* Northern Illinois* *did not compete for #includes 21-10 wi †includes 20-6 win Louisiana Tech in win NCAA Division	or the	chair Geo Bois er Boation	orgia in se State owl, and al cham	Tange in NO 54-1 pionsh	CAA D 4 win nip	ivisior over (Delawa	re in	s, 35-1 Camel	148 450 265 148 187 14 wir lia Bo	178 178 261 n over wi to
Central Michigan Toledo Western Michigan Ohio Ball State Northern Illinois Miami Bowling Green Eastern Michigan Kent State	8 0 1 7 1 1 5 4 0 4 4 0 3 3 1 3 4 0 3 5 0 1 6 1 1 8 0	.944 22 .833 19 .556 14 .500 16 .500 20 .500 10 .427 13 .375 13 .188 6 .111 10	9 110 2 103 6 143 0 152 9 155 2 90 9 180 5 181	10 7 6 6 6 5 6 4 2	3	1 .0 0 1 0 1 1	545 545 545 500 545 364 227	213 186 238 272 177 223 194 113	190 127 174 191 206 142	Miami Kent State Bowling Green Ohio Western Michigan Toledo Central Michigan* Eastern Michigan* Northern Illinois* Ball State* *did not compete *includes 16-7 w ville, Florida	4 2 2 1 1	0 0 1 0 3 0 3 0 4 0 4 0	.800 .400 .400 .200 .200	156 118 61 68 108	65 131 103 132 148	9 7 5 6 3 7 6 6 5	2 3 5 5 8 4 4 5 5 5	0 0 0 0 0 0 0 1	.545	299 266 156 190 229 197 265 327 226	9 131 6 209 6 231 0 218 9 287 7 151 6 190 7 267 6 201

1972	The second second second	ence Ga				Sames					
Kent State Bowling Green Western Michigan Miami Toledo Ohio Eastern Michigan* Central Michigan* *did not compete for			111 75 81 107 94 76	0PP 56 42 100 87 118 141	6 6 7 7 6 3 6 5	5*** 3 3 5 8 4 5	T 1 1 0 0 0 0 1	.542 .650 .682 .700 .545 .272 .600	PTS. 191 184 229 232 196 185 202 265	0PP. 196 127 201 116 210 321 162 190	1 0 N B N W K T
**includes 21-18 los	ss to Tam	pa in Ta	ingerii	ne Bo	Wİ						1
1971 Toledo	500	1.000	176	71	12*	0	0	1.000	383	96	B 0
Bowling Green Miami Western Michigan Ohio Kent State *includes 28-3 win	4 1 0 2 3 0 2 3 0 2 3 0 0 5 0 over Ric	.800 .400 .400 .400	129 50 95 101 60	89 87 79 100 185	6 7 7 5 3	4 3 3 5 8	0	.600 .700 .700 .500 .272	263 207 228 240 169	207 117 114 173 304	N K T N
1970											
Toledo Miami Ohio Western Michigan Kent State	5 0 0 3 2 0 3 2 0 2 3 0 1 4 0	1.000 .600 .600 .400	130 75 111 109 64	37 60 137 94 134	12* 7 4 7 3	0 3 5 3 7	00000	1.000 .700 .444 .700 .300	384 187 178 277 161	88 112 261 132 222	1 B W
Bowling Green	1 4 0	.200	57	84	2	6	1	.278	118	178	0
*includes 40-12 wi	in over w	illiam &	Mary	in Ta	ngerin	e Bow	1				K
Toledo Bowling Green Miami Ohio		.800 .400 .400 .200 .200		75 53 75 78 132 118	11* 6 7 5 5 4	5	0 0 0 1 0 0	1.000 .600 .700 .550 .500 .400	385 179 231 256 166 216	160 146 139 202 197 203	1 0 8
1968	II OVEL DE	IVIG30II	iii Taii	gorini	DOWN					- 3	M
Ohio Miami Bowling Green Toledo Western Michigan	6 0 0 5 1 0 3 2 1 3 2 1 2 4 0 1 5 0 0 6 0 ss to Rich	1.000 .833 .583 .583 .333 .166 .000	205 157 135 141 97 62 72 1 Tano	107 48 104 91 121 140 259 perine	10 7 6 5 3 1 0 Bowl	1* 3 3 4 6 9	0 0 1 1 0 0 1	.909 .700 .650 .550 .333 .100	418 240 267 230 160 101 129	228 99 147 156 191 231 358	1 B O
1967			0.0-00								K
Toledo Ohio Miami	5 1 0 5 1 0 4 2 0 4 2 0 2 4 0 1 5 0 0 6 0	.833 .833 .667 .667 .333 .166	134 135 128 111 36 95 46	63 67 83 92 96 74 202	9 6 6 5 6 4 0	1 4 4 4 4 6 10	0000000	.900 .600 .556 .600 .400	266 210 181 156 131 195 72	83 152 114 164 130 144 311	1 M
1966											B
Miami Western Michigan Bowling Green Ohio Kent State Toledo Marshall	5 1 0 5 1 0 4 2 0 3 3 0 2 4 0 1 5 0 1 5 0	.833 .833 .667 .500 .333 .166	116 115 99 87 100 87 58	49 115 84 97 90 108 119	9 7 6 5 4 2 2	1 3 5 6 7 8	0 0 0 0 0 1 0	.900 .700 .667 .500 .400 .250	229 175 187 149 211 137 113	78 194 124 183 161 162 210	0 W Ti
1965									7.635	100	N B
Bowling Green Miami Western Michigan Kent State Toledo Marshall Ohio	5 1 0 5 1 0 3 2 1 3 2 1 2 4 0 2 4 0 0 6 0	.833 .833 .583 .583 .333 .333	93 154 73 103 58 83 14	73 63 87 60 68 112 145	7 7 6 5 5 5	2 3 2 4 5 5	0 0 1 1 0 0 0	.778 .700 .722 .550 .500 .500	123 247 128 144 104 150 77	107 137 127 114 96 168 210	M T W O K
1964											1
Bowling Green Marshall Miami Ohio Western Michigan Kent State Toledo	5 1 0 4 2 0 4 2 0 3 2 1 2 4 0 1 4 1 1 5 0	.833 .667 .667 .583 .333 .250	149 51 133 63 53 47 72	61 63 59 45 117 96 127	9 7 6 5 3 3	1 3 4 6 5 8	0 0 1 1 0 1 0	.900 .700 .650 .550 .333 .389	275 120 209 122 77 87 127	87 93 142 99 185 121 218	B K N O W

1963			fere	end	ce Ga		OPP		Games L	T	PCT.	PTS.	OPI
Ohio Miami Bowling Green Marshall Western Michigan Kent State Toledo *includes 15-14 lo	5 4 4 3 2 1	1122455	0101000		.833 .750 .667 .583 .333 .166 .166	110 142 89 81 90 53 71	41 74 81 85 109 108 136	6 5 8 5 2 3 2	5* 3 2 4 7 5 7	0 2 0 1 0 1 0	.545 .600 .800 .550 .222 .389 .222	135 208 201 139 111 109 118	10: 17: 11: 13: 20: 12: 17:
1962	_	^			017	100	61	7			000	204	0
Bowling Green Ohio Miami Western Michigan Kent State Toledo Marshall *includes 49-21 lo	5 3 2 1 0	4 5 5	0 1 0 0 0 0		.917 .833 .700 .500 .333 .166 .000 on in		61 29 69 65 140 133 160 rine E	7 8 8 5 3 4 80Wl	1 3 2* 4 6 6	1 0 0 0 0 0	.773 .556 .333 .333	204 261 241 158 108 133 137	9 11 17 11 18 17 23
1961													
Bowling Green Western Michigan Miami Ohio Toledo Marshall Kent State *includes 36-6 loss #includes 28-12 loss	4 3 3 2 1 1 s to	2 2 4 4 5 Fre	1 0 0 0 sn	0 5		in Mei			2* 4# 4 3 7 7 8	0 1 0 1 0 1 0	.800 .550 .600 .611 .300 .250	194 143 153 129 146 62 126	7 17 11 15 18 18
1960		0	0		000	151	22	10	0	0	1.000	269	3
Ohio Sowling Green Kent State Viami Western Michigan Marshall Toledo	5 4 2 2 1	123446	00000		.000 .833 .667 .400 .333 .200	151 98 80 76 71 39 43	49 94 91 78 89 131	8 6 5 4 2 2	1 3 5 4 7	0 0 0 1 1 0	.889 .667 .500 .500 .250	196 118 139 173 58 130	6 12 15 10 16 19
1959													
Bowling Green Ohio Miami Kent State Western Michigan Marshall Toledo	3 3 1	0223346	00000		.000 .667 .600 .500 .500 .200	207 124 92 82 92 48 69	61 67 54 98 81 182 170	9 7 5 5 4 1 2	0 2 4 3 5 8 6	0 0 0 0 0 1	1.000 .778 .556 .625 .444 .111 .277	274 215 158 144 185 72 123	8 10 9 12 11 34 20
1958					000	107				•	667	100	
Miami Kent State Bowling Green Ohio Western Michigan Toledo Marshall	5 4 2 2 1	2 4 4 4	000		.000 .833 .667 .333 .333 .200 .166	137 110 146 71 89 61 66	44 54 71 88 165 117 135	6 7 7 5 4 4 3	3 2 4 5 5	000000	.778 .556	193 137 218 159 188 122 111	9 8 9 10 20 16 16
1957													
Miami Bowling Green Marshall Toledo Western Michigan Ohio Kent State	3 4 3 1 1	1 2 2 4 4	0200110		.000 .667 .667 .600 .250 .250	111 84 87 69 72 70 68	34 48 87 72 112 102 105	6 6 5 4 2 3	3 1 3 4 4 6 6	0 2 0 0 1 1 0	.667 .778 .667 .556 .500 .278 .333	163 167 120 136 150 134 114	13 5 11 14 12 15 13
1956													
Bowling Green Miami Kent State Marshall Ohio Western Michigan Toledo	4 4 2 2	4	1		917 .900 .667 .333 .333	160 91 136 78 103 52	71 42 70 109 108 109	8 7 7 3 2 2	0 1 2 6 7 7	1 1 0 0 0 0	.944 .833 .778 .333 .222 .222	311 159 208 122 136 114	9 8 8 18 21 16 25

	C	nnf	ere	ence Gar	mas		All	Games				
1955	W	L	T	PCT.	PTS.	OPP.	W	L	T	PCT.	PTS.	OPP
Miami	5	0	0	1.000	153	21	9	0	0	1.000	226	47
Bowling Green	4	1	1	.750	120	39	7	1	1	.833	151	53
Kent State	4	1	1	.750	124	59	6	2	1	.722	184	87
Ohio	3	3	0	.500	114	100	5	4	0	.556	166	134
Toledo	2	4	0	.333	46	160	3	5	1	.389	77	206
Marshall	1	5	0	.166	93	152	3	6	0	.333	159	192
Western Michigan	0	5	0	.000	28	134	1	7	1	.167	80	200
1954												
Miami	4			1.000	186	20	8	1	0	.889	294	82
Kent State	4		0	.800	161	72	8	2*	0	.800	331	131
Ohio	5	2	0	.714	150	131	6	3	0	.667	175	158
Toledo	3			.600	111	75	6	2 5	1	.722	205	113
Western Michigan Western Reserve	2	4	0	.428	110	155	3	4	0	.444	136	186
Marshall	2		0	.285	159	193	4	5	0	.430	203	214
Bowling Green		6		.000	87	184	2	7	0	222	125	196
*includes 19-7 loss								,	0		125	130
1953												
Ohio	5	0	1	.917	201	54	6	2	1	.722	245	86
Miami	3		1	.875	187	13	7	1	1	.833	327	52
Kent State	3	1	0	.750	129	47	7	2	0	.778	250	103
Toledo	2	3 2	0	.400	59	154	3	6	0	.333	113	305
Western Reserve		7.	1	.375	35	100	5	3	1	.611	137	225
Western Michigan	0	4	1 0	.100	39	192	1	6	1	.188	66	238
Bowling Green	U	4	U	.000	40	130	1	8	0	.111	119	252
1952												
Cincinnati	3	0	0	1.000	116	18	8	1	1	.850	275	72
Miami Ohio	5	2	0	.800	153	106	6	1 2	0	.889	284	108
Bowling Green	2	2	0	.500	94	115	7	2	0	.778	257	155
Kent State	2	2	0	.500	84	103	5	4	0	.556	204	190
Western Michigan	1	4	0	.250	64	133	4	4	0	.500	154	159
Western Reserve	1	4	0	.250	53	111	5	4	0	.556	198	161
Toledo	1	4	0	.250	76	106	4	5	0	.444	132	151
1951												
Cincinnati	3	0	0	1.000	100	14	10	1	0	.090	345	112
Miami	3	1	0	.750	89	53	7	3	0	.700	225	159
Kent State	2	1	0	.667	117	67	4	3	2	.555	241	162
Ohio	2	2	0	.500	41	74	5	4	1	.550	167	141
Western Reserve	1	3	0	.250	54	143	2	6	1	.278	102	238
Western Michigan Toledo*	1	4	0	.200	86	128	6	4	0	.500	164 260	160

	C	ont	ere	ence Gar				Games				
1950	W		T	PCT.	PTS.			L	T	PCT.	PTS.	
Miami	4	0	0	1.000	160	34	9*	1	0	.900	356	100
Cincinnati	3	1		.750	98	40	8	4	0	.667	258	169
Ohio	2		0	.500	65	58	6	4	0	.600	165	161
Western Reserve	1	3		.250	46	152	2	8	0	.200	117	331
Western Michigan	1	3		.250	13	98	5	4	0	.556	188	163
*includes 34-21 w	in ov	/er	Ar	izona S	tate in	Salac	Bowl	Б				
1949												
Cincinnati	4	0	0	1.000	109	38	7	4	0	.636	237	181
Miami	3	1	0	.750	112	54	5	4	0	.556	251	163
Ohio	2		1	.500	50	73	4	4	1	.500	114	120
Western Michigan	2		0	.400	93	97	4	4	0	.500	148	123
Western Reserve	1		1	.300	69	101	4	5	1	.450	225	183
Butler	0	3	0	.000	12	82	2	6	0	.250	80	148
1948												
Miami	4	0	0	1.000	147	46	7	1	1	.833	249	90
Western Michigan	3	1		.750	114	48	6	3	0	.667	199	10
Cincinnati	3	1	0	.750	79	76	3	6	1	.350	106	19
Ohio	2	3	0	.400	71	83	3	6	0	.333	98	17
Western Reserve	1	4		.200	26	138	1	8	1	.150	47	24
Butler	0	4	0	.000	20	56	3	5	0	.375	122	9
1947												
Cincinnati	3	1	0	.750	.74	63	7	3	0	.700	182	168
Western Reserve	2	1		.667	32	14	4	5	0	.444	88	8
Butler	1		0	.250	47	66	5	3	1	.611	150	7
Ohio	1		0	.250	21	82	3	5	1	.388	80	11
Miami*			9.	9=9(9)	150	1111	9**	0	1	.950	240	9
Western Michigan*							5	4	0	.556	139	14
*did not compete t	or c	hai	mp	ionship								

A	II-Time MAC	Stand	ings			
School (1st Year in MAC)	Years	Won	Lost	Tied	Pct.	Titles
Central Michigan (1975)	10	63	17	4	.774	2
Miami (1948)	37	143	57	5	.710	12
Bowling Green (1952)	33	126	74	8	.625	7
Ball State (1975)	10	43	31	0	.581	2
Ohio (1947)	38	123	110	7	.527	5 6
oledo (1952)	33	97	115	3	.458	6
Northern Illinois (1975)	10	31	41	2	.432	1
Vestern Michigan (1948)	37	95	132	7	.421	1
Cent State (1951)	34	81	132	4	.382	1
astern Michigan (1976)	9	11	58	4	.178	0



Former MAC Stars In Pro Football

At least 63 former Mid-American Conference football stars were active in professional football this year. The following list includes MAC players in both the National Football League and the United States Football League.

Ball State

Mike Brown Denver Broncos	
Rush Brown*Arizona Wranglers	
Sel Drain* Arizona Wranglers	
Maurice Harvey*Tampa Bay Buccaneers	
Ken Kremer* Kansas City Chiefs	
Mike Leuck Kansas City Chiefs	

Bowling Green

Martin Bayless*	Buffalo Bills
Mark Dowdell	Kansas City Chiefs
Jeff Groth*	New Orleans Saints
Mike Obrovac*	Cincinnati Bengals
Dave Preston*	Denver Gold
Doug Smith*	
Stu Tolle	Cleveland Browns

Central Michigan

Curtis Adams	San Diego Chargers
	Oakland Invaders
Novo Bojovic*	Oakland Invaders
	New England Patriots
Terry Goodell	Kansas City Chiefs
	Dallas Cowboys
Robert Jackson*	Cincinnati Bengals
Mike Kenealy	Washington Redskins

Eastern Michigan

Chris Babini	St. Louis Cardinals
Ron Johnson*	Pittsburgh Steelers
David Marshall*	Cleveland Browns
Ken Miller	Chicago Bears
Jeff Pierzynski	Detroit Lions
David Pureifory*	Birmingham Stallions
Mike Smith	Dallas Cowboys
Derron Vernon	Houston Oilers
Derrick Whitehead	Denver Broncos


Kent State

Cedric Brown*	Tampa Bay Buccaneers
	New Jersey Generals
	Cleveland Browns
*Veterans	

Randy Clark

Northern Illinois

St. Louis Cardinals



Jack Lambert Kent State Pittsburgh Steelers



Gary Hogeboom Central Michigan **Dallas Cowboys**



Van Jakes*Jacksonville Bulls John Jewell* New Jersey Generals Jack Lambert*.....Pittsburgh Steelers Mike McKibben*......Denver Gold Ray Wagner* Denver Gold Bob Walko Pittsburgh Steelers

Miami

Rob Carpenter* New York Giants Alvin Hall* Detroit Lions Brian Pillman*.....Buffalo Bills Dave PylesTampa Bay Buccaneers Ken Smith Memphis Showboats Kirk Springs* New York Jets

Northern Illinois

Scott Bolzan Cleveland Browns Randy Clark*St. Louis Cardinals Max Gill Denver Gold Jerry Golsteyn* Orlando Renegades Dan Rosado Houston Gamblers Tim Tyrrell Atlanta Falcons Ohio

Brian Bertoia Cleveland Browns Glenn Hunter.....Pittsburgh Steelers

Toledo Mark Brandon Kansas City Chiefs Darryl Meadows* Houston Oilers Steve Morgan Seattle Seahawks

Western Michigan

Shawn Faulkner* Oakland Invaders Allen Hughes*.....Portland Breakers Mike Prindle Los Angeles Raiders Tom Toth New England Patriots

Rob Carpenter Miami **New York Giants**



Ron Johnson Eastern Michigan Pittsburgh Steelers

Your MAC Press Box Hosts... ... Sports Information Directors



Yestingsmeier **Ball State**

Gerber

Toledo



Shutt **Bowling Green**



Stabley Central Michigan



Streeter Eastern Michigan



Barnard Young Kent State



Korcek Northern Illinois



Coble





Beatty Western Michigan



John Ginter **BSU** Associate



Sherk **BGSU Assistant**



Lanctot **CMU Assistant**



Bochenek **KSU Assistant**



Cherrington **MU Assistant**



Nemeth **NIU Assistant**



Morgan Ohio



Babik **WMU Assistant**



THE SPIRIT TO EXCEL **WITH QUALITY PRODUCTS -FULL SERVICE**



BEST IN THE LONG RUN